

# PARAMOUNT TEXTILE

ANNUAL REPORT 2020-21







## Weaving a colorful future







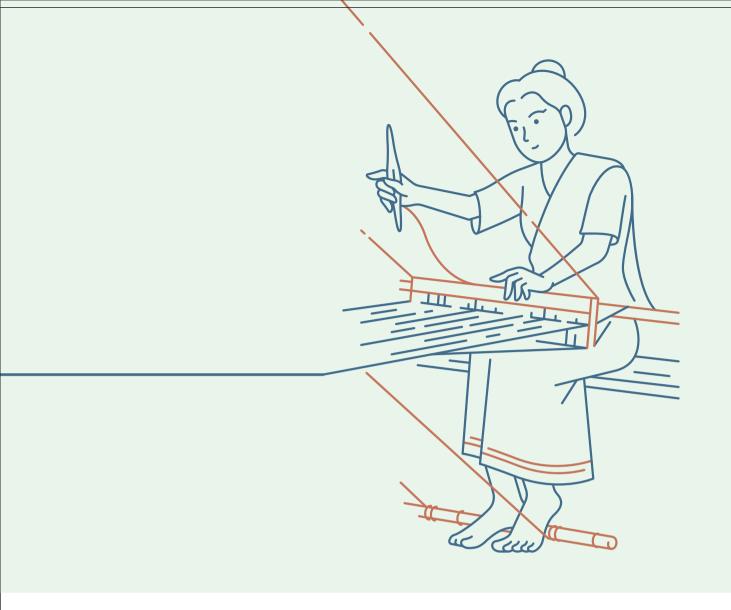












## ANNUAL REPORT

## WELCOME TO | WEAVING A PARAMOUNT TEXTILE | COLORFUL FUTURE

Paramount Group of Companies which was established in 1986 has been always praised for their professionalism, code of conduct and quality products. The idea of the textile was embraced in 2004 and its inception was possible in 2006. Nowadays Paramount Textile Limited is one of the leading innovative and sustainable fabrics manufacturers in the home and abroad. It weaves best quality international standard fabrics using the best raw materials and technical excellence for ensuring dependability and superiority of its product. The durability and dependability of Paramount Textile made the company fairly popular in foreign markets.

#### **OUR JOURNEY**

The journey started from the year 2006 and within 2 years, commercial production was in full swing. Now, Paramount Textile has produced and exported more than billion yards of fabrics all over the world. Moreover, the capacity has grown rapidly ever since and Paramount Textile has now emerged as one of the leading fabrics manufacturer in Bangladesh with the help of latest machineries and equipment's, efficient workforce and more than 32 years of extensive experience. Just last year Paramount Textile exported almost USD 60 million worth of merchandise Worldwide.

It has been graded as an Oeko-Tex standard 100 export oriented Bangladeshi manufacturer. Paramount manufactures a diversified range of yarn, solid dyed and printed woven fabrics. Only in these 13 years has become one of the leading companies of Bangladesh on which the international clientele can rely.

#### **AWARD & RECOGNITION**

As recognition of performance, Paramount Textile has been awarded the "National Export Trophy" for several years since its inception and for ensuring good governance within the company; it has been awarded the "3rd, 5th, 6th and 7th ICSB National Corporate Governance Award" from the Institute of Chartered Secretaries of Bangladesh & "First Position" in "ICMAB Best Corporate Award-2018 & 2019" from the Institute of Cost and Management Accountants of Bangladesh in Textile Manufacturing Category and ICAB Award for Best Presented Annual Report-2020 from the Institute of Chartered Accountants of Bangladesh.

Apart from these, the company has been awarded the International Trophy for Quality from Global Trade Leaders' Club, Paris in recognition of its commitment to Quality and Excellence of its Services. We focus on environment-friendly methods and promote safe working conditions for our workers. Paramount has implemented economic and environmentally friendly measures in every part of our Organization to achieve sustainable business goal.

#### CONTRIBUTING TO THE NATIONAL'S DREAM

In FY-2020-2021 Paramount Textile contributed over BDT 92.19 million as tax, VAT & other duties to the National exchequer, which makes us one of the reputed taxpayer to the Government. The company will continue to support Government proposals that establish a sustainable level of tax contribution to the National Exchequer while ensuring a sustainable growth for the industry.

All our relentless endeavors are aimed at adding value to our employees, our customers, other stakeholders and to our country.



#### LETTER OF TRANSMITTAL

To

All Shareholders of Paramount Textile Limited
Bangladesh Securities and Exchange Commission (BSEC)
Registrar of Joint Stock Companies & Firms (RJSC)
Dhaka Stock Exchange Limited (DSE)
Chittagong Stock Exchange Limited (CSE)
Central Depository Bangladesh Limited (CDBL)
National Board of Revenue (NBR)
Bangladesh Textile Mills Association (BTMA)
Bangladesh Association of Publicly Listed Companies (BAPLC)

Subject: Annual Report for the year ended June 30, 2021.

Dear Sir (s),

We are pleased to enclose herewith a copy of Annual Report together with the Audited Financial Statements comprising Statement of Financial Position, Statement of Comprehensive Income, Statement of Cash Flows and Statement of Changes in Equity for the year ended 30<sup>th</sup> June, 2021 along with notes thereon of Paramount Textile Limited for your kind information and records.

Sincerely yours,

For Paramount Textile Limited

(Md. Robiul Islam FCS)

Company Secretary

N.B: The Annual Report 2020-2021 is also available in the Company's website at: www.paramountgroupbd.com

## WHAT'S INSIDE

#### **OUR FOUNDATION**

Welcome to Paramount Textile	01
Letter of Transmittal	03
Notice of the 15 <sup>th</sup> AGM	06
Virtual AGM Attendance Procedures	09
Corporate Information	10
Management Apparatus	11
Organization organogram	12
Message from the Chairman	14
Statement from the Managing Director	18
Our Performance at A Glance	21
Non-Financial Performance	22
Management Discussion and Analysis	23
Our Products	29
Anti-Bacterial Fabrics	30
Ethos & Values	31
Code of Conduct	32
Our Strategies	35
History & Milestones	36
Directors Profile	38
Management Profile	44
Event Highlights	46
Recognition and Award	48


### SHAREHOLDERS & STAKEHOLDERS INFORMATION

Shareholding Information	50
Pattern of Shareholding	52
Redressed of Investor Complaint	53
Stock Performance of PTL	54
Market Value Analysis	55
Market Capitalization	55
Financial Highlights	56
Ratio Analysis	57
Horizontal Analysis	58
Vertical Analysis	59
Graphical Analysis	60
Statutory Reporting	66

### INTEGRATED REPORT & RESPONSIBILITY OVER THE INTEGRITY

Integrated Reporting	67
Our People Our Pride	69
Human Capital	72
Supply Chain Management	74





127
129
130
132
133
137 138
150 150
153
154
56
60
61
62
63
64
00
96 99
1 1 1 1 1 1 1 1 1 1 1 1 1 1 1 1 1 1 1 1





#### PARAMOUNT TEXTILE LIMITED

House No: 22, (Level2, 5-8), Road No: 113/A Gulshan-2, Dhaka-1212, Bangladesh.

#### NOTICE OF THE 15th ANNUAL GENERAL MEETING

Notice is hereby given that the 15th Annual General Meeting of Paramount Textile Limited will be held on Saturday, 18th December, 2021 at 11:00 a.m. The AGM will be held virtually by using digital platform through the link http://ptl15th.digitalagmbd.net to transact the following business:

#### **AGENDA**

#### **ORDINARY BUSINESS:**

- To receive, consider and adopt the Audited Financial Statements of the company for the year ended 30th June, 2021 together with Reports of the Directors' and the Auditors' thereon.
- To declare dividend for the year ended 30 June, 2021. 2.
- 3. To elect/re-elect Directors of the company.
- To appoint Statutory Auditors for the year ended 30 June, 2022 and fix up their remuneration.
- To appoint Compliance Auditor for the year ended 30 June, 2022 and fix up their remuneration.

#### **SPECIAL BUSINESS:**

To adopt the changing of Registered Name of the Company to 'Paramount Textile PLC' from 'Paramount Textile Limited':

To adopt the changing of registered name of the Company to 'Paramount Textile PLC' from 'Paramount Textile Limited' in accordance with the Companies Act 1994 amendment 2020 and to amend in the relevant clauses of the Memorandum and Articles of Associations of the company by adopting the following special resolution:

"Resolved that the proposal of changing of the registered name of the Company to 'Paramount Textile PLC' from 'Paramount Textile Limited' in accordance with the Companies Act 1994 amendment 2020 and amendment in the relevant clauses of the Memorandum and Articles of Associations of the Company be and are hereby approved subject to approval of Shareholders in the ensuing general meeting as well as other Regulators."

To discuss and take necessary decision for increasing Authorized Capital of the Company:

To change the relevant clauses of Memorandum and Articles of Association of the Company in order to increase the Authorized capital of the Company from Taka 2,000,000,000 (Two Hundred Crore) divided in 200,000,000 (Twenty Crore) ordinary shares of Taka 10.00 (ten) each to Taka 5,000,000,000 (Five Hundred Crore) divided in 500,000,000 (Fifty Crore) ordinary shares of Taka 10.00 (ten) each.

Resolved that the proposal of changing authorized capital of the Company from Taka 2,000,000,000 (Two Hundred Crore) divided in 200,000,000 (Twenty Crore) ordinary shares of Taka 10.00 (ten) each to Taka 5,000,000,000 (Five Hundred Crore) divided in 500,000,000 (Fifty Crore) ordinary shares of Taka 10.00 (ten) each with the rights and privileges and conditions as are provided by the Articles of

Association & Memorandum of Association of the Company for the time being with power to increase or reduce the capital of the Company in accordance with the Articles of Association & Memorandum of Association of the Company and the prevailing laws for the time being in force be and are hereby approved subject to approval of Shareholders in the ensuing general meeting as well as other Regulators."

By order of the Board

(Md. Robiul Islam FCS)
Company Secretary

Dated: 25th November 2021

#### Notes:

- (1) The shareholders whose name will appeared in the Depository Register on the "Record Date" i.e. 18<sup>th</sup> November 2021 will be entitled to attend in the Annual General Meeting and to receive the dividend.
- (2) Pursuant to the Bangladesh Securities and Exchange Commission (BSEC) Order No. SEC/SRMIC/94-231/25 dated July 08, 2020 the 15<sup>th</sup> AGM of the Company will be conducted virtually through digital platform.
- (3) The Details procedures to participate in the virtual meeting have provided in the company's website at **www.paramountgroupbd.com**, Investor's Relationship Dept. as well as Annual Report and the link has already mailed to the respective members e-mail address which is available in the Depository Register as per record date.
- (4) The members will be able to submit their questions/comments and vote electronically 24 hours before commencement of the AGM and during the AGM. For logging into the system, the members need to put their 16-digit Beneficial Owner (BO) ID number and other credential as proof of their identity by visiting the link http://ptl15th.digitalagmbd.net
- (5) A member entitled to attend and vote in the General Meeting may appoint a Proxy to attend and vote in his/her behalf. The proxy form must be affixed with requisite revenue stamp and must be submitted to the Share Office of the company not later than 72 hours before the time fixed for the Annual General Meeting
- (6) Members who bearing BO ID are requested to update their respective BO ID with 12 digits Taxpayer's Identification Numbers (E-TIN) address thorough their Depository Participants (DP), failing which Income Tax at source will be deducted from cash dividend @ 15% instead of 10%
- (7) The concerned brokerage houses & merchant bankers are requested to provide us with a statement with the details (shareholders name, BO ID number, e-TIN number, gross dividend receivable, applicable tax rate, and net dividend receivable) of their margin loan holders who hold shares of the Company as on the Record Date, along with the name of the contact person in this connection. The brokerage houses & merchant bankers are also requested to provide us with their Bank Account Name, Number, Routing number etc. on or before 25 December 2021
- (8) No gift or benefit in cash or kind shall be paid / offered to the Shareholders as per Circular No. SEC/CMRRCD/2009-193/154 dated 24 October 2013 of BSEC for attending the AGM.

## TO GET COMPLETE ANNUAL REPORT & TO KNOW US WELL

#### **PLEASE VISIT OUR WEBSITE**

www.paramountgroupbd.com



OR USE THIS QR CODE



#### VIRTUAL AGM ATTENDENCE PROCEDURES

Pursuant to the Bangladesh Securities and Exchange Commission's Directive No. No. SEC/SRMIC/94-231/25 dated 08 July, 2020 and avoiding mass gathering to ensure health safety of all the shareholders/ members, Staff and others who plan to attend in the AGM, Paramount Textile Limited convened its 15<sup>th</sup> AGM by using digital platform on Saturday, 18<sup>th</sup> December 2021 at 11.00 A.M.

#### Login procedure:

**Step-1:** Please check whether you are a shareholder / member of Paramount Textile Limited as on the record date i.e. 18<sup>th</sup> November 2021.

Step-2: Please visit http://ptl15th.digitalagmbd.net form your laptop, desktop, tab and smartphone.

**Step-3:** Please put your 16-digit BO-ID number and other credential as a proof of your identity to login the system.

#### **SECTION OF THE AGM WEBSITE:**

Live Streaming	This section will show the webcast of the AGM by using digital platform.					
Register your questions or Comments	This section will record your questions or comments before commencement of the AGM, additional to send queries & comment directly to share@paramountgroupbd.com & investorrelationship@paramountgroupbd.com. Paramount Textile Limited will try to answer all questions during the live Q&A session of the AGM, but reserve the right to edit or reject questions if it deems irrelevant or inappropriate.					
Download	This section will allow you to download "Annual Report 2020-2021" and related Notices & Forms in PDF format.					
Attendance with Shareholding	This section will show the total attendance of present members and shareholdings at their possession.					
Agenda List	This section will show agenda for the meeting and options for preceding, seconding agreeing or disagreeing with the same.					

**Technical Support:** If anyone meet any difficulties accessing the virtual meeting, please call before or during the AGM to: +88 01730 735 465, +8801709 631 430, +88-02-55049833-37 & 39 for technical support.



#### CORPORATE INFORMATION

#### **COMPANY IDENTITIES:**

Registered name of the company : Paramount Textile Limited

#### **LEGAL FORM:**

A Private Limited Company incorporated in Bangladesh on June 12, 2006 under the Companies Act, 1994 and converted into Public Limited Company on September 19, 2010. The Company was listed with Dhaka Stock Exchange Limited & Chittagong Stock Exchange Limited on November 06, 2013 & November 10, 2013 respectively.

Authorized Capital : BDT 2,000.00 Million Paid up Capital : BDT 1,550.80 Million

1. Exchange Name : Dhaka Stock Exchange Limited

Trading Code : PTL
Scrip Code : 7458
Listing Year : 2013

2. Exchange Name : Chittagong Stock Exchange Limited

Trading CodeScrip CodeListing YearPTL120462013

 Company Registration No
 :
 C-62154(4163)/06

 Tax Identification No
 :
 762801500146

 VAT Registration No
 :
 0002873430103

Nature of Business : Manufacturing & Marketing High Quality

Yarn & Solid Dyed & Printed Woven Fabrics

Statutory Auditor : M/S MABS & J, Chartered Accountants

Compliance Auditor : M/S Suraiya Parveen & Associates

**Chartered Secretaries** 

Membership : Bangladesh Textiles Mills Association (BTMA)

Bangladesh Association of Publicly Listed Company

Tax Consultant : Zaman & Associates

Lead Bankers : Pubali Bank Ltd.

HSBC Bank Ltd. Woori Bank Ltd. Eastern Bank Ltd.

**Lead Insurer** : Paramount Insurance Company Ltd.

Credit Rating Agency : Alpha Credit Rating Limited (ACRL)

Rated: Long Term – "AA" & Short Term – "ST-1"

Corporate Office : House No.22, (Level 2, 5-7) Road No. 113/A Gulshan 2, Dhaka 1212

Telephone: +88-02-55049833-37 & 39

Fax: +88-02-55049838

Registered Office : Navana Tower (Level-7/C), Gulshan-1,Dhaka-1212, Bangladesh.

Factory Address : Village: Gilarchala, P.S: Sreepur

District: Gazipur, Bangladesh.

Web Address : www.paramountgroupbd.com

E-mail Address : info@paramountgroupbd.com

**Telephone No** : 02-55049833-37 & 39

#### **MANAGEMENT APPARATUS**

#### **BOARD OF DIRECTORS**

Ms. Anita Haque : Chairman

Mr. Shakhawat Hossain : Managing Director

Mr. Alock Kumar Das : Director Ms. Anita Das : Director

Mr. A H M Habibur Rahman : Nominated Director of Paramount Holdings Limited Mr. A.H.M Abdur Rahman : Nominated Director of Paramount Spinning Limited

Mr. Yahya A Z Khondker : Independent Director Mr. Md. Jahangir Yahya : Independent Director

#### **AUDIT COMMITTEE (AC)**

Name Position in the AC Position in the Board

Mr. Md. Jahangir Yahya : Chairman Independent Director

Mr. Alock Kumar Das : Member Director Mr. AHM Habibur Rahman : Member Director

Mr. Md. Robiul Islam FCS : Secretary Company Secretary

#### **NOMINATION & REMUNERATION COMMITTEE (NRC)**

Name Position in the AC Position in the Board

Mr. Yahya A Z Khondker : Chairman Independent Director

Ms. Anita Haque : Member : Chairman Mr. Alock Kumar Das : Member : Director

Mr. Md. Robiul Islam FCS : Secretary Company Secretary

#### **MANAGEMENT TEAM**

Mr. Shakhawat Hossain : Managing Director

Mr. A. B. M. Delwar Hossain : Executive Director (Head of Technical)

Mr. Mohammad Jahidul Abedin : Chief Financial Officer
Mr. Md. Abdul Halim : Head of Internal Audit
Mr. Md. Robiul Islam, FCS : Company Secretary

#### **COMPANY SECRETARY**

Mr. Md. Robiul Islam FCS

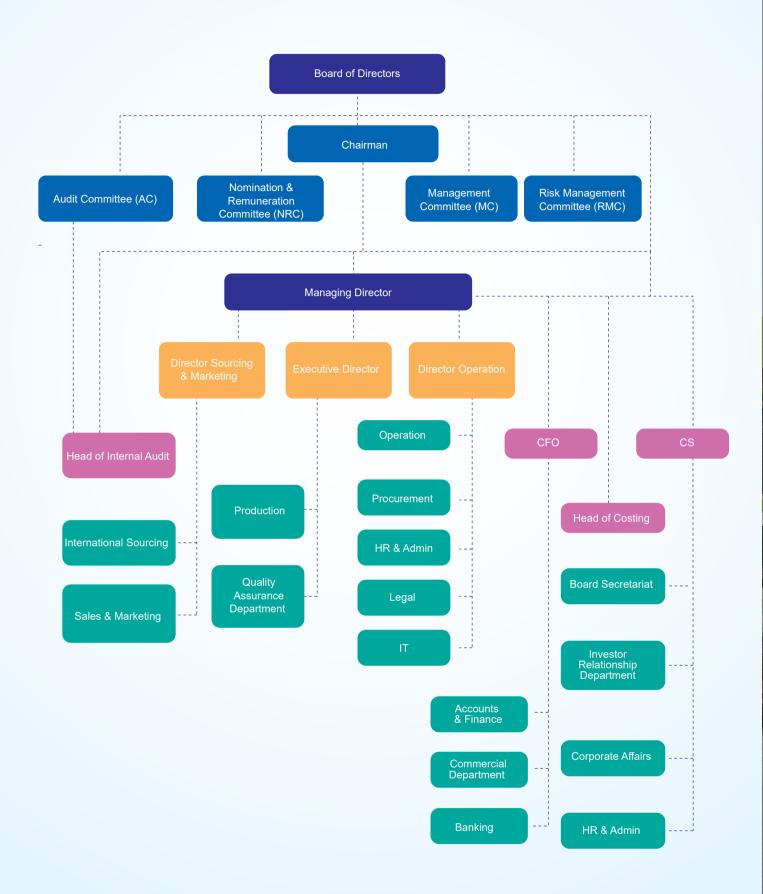
#### **CHIEF FINANCIAL OFFICER**

Mr. Mohammad Jahidul Abedin

#### **HEAD of INTERNAL AUDIT AND COMPLIANCE**

Mr. Md Abdul Halim

#### **ORGANIZATION ORGANOGRAM**









## MESSAGE FROM THE CHAIRMAN

#### **Dear Shareholders**

Ladies and Gentlemen

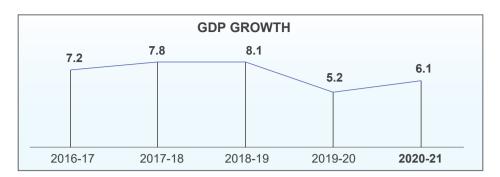
Assalamu Alaikum Wa-Rahmatullah,

It is indeed a great honor and privilege for me to greet you all to this 15th Annual General Meeting of your Company for the year ended 30th June, 2021, arrange through digital platform as per directive of the Bangladesh Securities and Exchange Commission (BSEC) to avoid large gathering in one place and maintain social distancing to ensure health and safety of all the shareholders. It also gives me enormous contentment to place before you the Annual Report along with the Audited Financial Statements of your company, Auditors Report and directors' report thereon for the same period.

#### Bangladesh Economy

Bangladesh economy significantly affected by the covid-19 pandemic over the last two years. It's directly affected to the export sector, remittances, domestic industries and services, livestock's, fisheries, small and medium enterprises etc. This ongoing crisis also has far reaching effect on the economic condition of the country's poor people and will lead to a significant jump in Bangladesh's poverty rate, decrease the living standard. Despite the uncertainty created by COVID-19, the outlook for Bangladesh's economy is positive.

The GDP of our country was recorded at 6.1% in the fiscal year 2020-21 which is the highest one among all the South and South-East Asian countries amid the COVID-19 pandemic.



The country's foreign exchange reserve crossed \$ 46.08 billion mark on 30 June 2021. However Bangladesh has already become a lower meddle-income country with a vision to graduation to an upper middle-income country by 2030 and a developed country by the year 2041. This vision is now under some sort of threat after the occurrence of this pandemic. The government of Bangladesh still remains optimistic about growth prospect. They have already taken various measures and announced financial incentives to mitigate the effect of covid-19 as well as has released stimulus package for a whooping amount of BDT 30,000.00 crore.

#### Our Focus on 2021

Focus on 2021 has been one of the historical & most successful years for Paramount Textile Limited. We strongly believe that without setting a specific goal, it is not possible to attain success in business or in any other fields. Setting a specific and actionable goal is the number one tool to success. Based on this ideology our management had set some objectives at the beginning of the year.

- To ensure the good health and safety of our all employees.
- To fulfill shareholders expectation by earning Revenue.
- To Increase product quality by using world class technology.
- To increase Customer's satisfaction by providing best quality products and services.
- To Increase our employee's satisfaction whom we consider to be our most valuable asset.
- To contribute for the welfare of the underprivileged people of our country and to ensure their livelihood, education, health and standard of living by our CSR initiatives.

It is my pleasure to let you know that our efficient and effective management as well as our trusted and skillful employees at the end of the year our company can achieve most of the goal. Have contributed to their level best to achieve most of the goals which our management set at the beginning of the year.

#### **Our Financial performance**

We are all aware that today's world is facing the threat of existence and struggling hard to combat the on ongoing COVID-19 pandemic. All sectors especially the business and commerce: both domestic and

international have been materially affected by the novel coronavirus. The business environment have become more challenging and this unavoidable situation impedes the way of expected profit making. In FY2021 operating profit of the Company recorded BDT 534.58 million which was decrease by BDT 17.05 million result from 3.09% lower compared to the corresponding period in FY-2020. Profit before tax of the company stood at TK. 754.08 million which was 5.82% higher compared to Tk.712.59 million in FY-2020. Earing per share (EPS) is recorded at Tk 4.27. However to improve more in the coming years, the management has taken some significant initiated including enhancing production capacity, installation updated machineries, arrange training program for employees how to easily cope up new business challenged,

#### Return of the Shareholders

The Board of Directors of Paramount Textile Limited believes in maintaining a stable dividend policy. In light of the business performance the Board of Directors proposed 20.00% cash dividend i.e. TK 2.00 per ordinary share of Tk. 10.00 each only for General Shareholders and 5% stock dividend for all. Directors & Sponsors sacrificed their dividend considering future investment opportunities & present business situation.

#### **Investment in Associates Company**

As you know that the company has invested in a 200 MW (net) capacity at Baghabari, Sirajgonj Bangladesh under the Private Sector Power Generation Policy of Bangladesh on Build, Own and Operate (BOO) basis jointly with Bangla Trac Ltd where PTL investment is around 49% of total equity. During the financial year the company has accounts for around BDT 372.89 Million profit from the Associates Company's investment.

#### Investment in Intraco Solar Power Ltd.

As a part of portfolio diversification and option to lucrative return, the Board of Directors of the company in its meeting held on 15 November 2020 has execute an Agreement for purchasing 80% Shares of Intraco Solar Power Limited (ISPL) and signed a Share Purchase Agreement with Intraco CNG Ltd. for purchasing 29% stake i.e. 43,50,000 shares of ISPL from the portion of Intraco CNG Ltd. whose value will be BDT 18,48,75,000/- (Eighteen Crore Forty-eight Lac Seventy Five Thousand) only. For the rest 51% stake of Intraco CNG Ltd. the authority of Intraco CNG Ltd. will be executed a registered Power of Attorney (POA), signed Form- 117 & other required legal documents.



#### **Our Strength**

The major reason behind PTL remarkable success over the years has undoubtedly been its passionate and dedicated employees. We have more than 3654 employees, all of whom together make us the most preferred employer in the country. We have always focused on growth for our employees both in terms of their rewards and honoring skills they need to deliver top performance. We take care of our people by actively listening to their issues and we respect our employees by treating them fairly. Our emphasis is on developing more and more homegrown people in the coming days. We instill in them a culture of high ethical standard and empower them to lead the company in future.

#### **Corporate governance**

Paramount Textile is committed in observing the highest standards of integrity and compliance in all aspects of our work. The corporate governance system is designed to ensure transparency and accountability at all levels of the company. We firmly believe that strong corporate governance ensures investor's confidence, whose support can help to ensure further growth. For ensuring governance at all levels of the company, we have been taking stringent internal control system for mitigating risks. The Company has a powerful Audit Committee (AC) and a Nomination and Remuneration Committee (NRC) as per BSEC Corporate Governance Code 2018 which already adopted by the company to ensure good governance and mitigating business risk. The Company has also established a strong internal Financial and Operational control framework that provides reasonable assurance to the Board and the Management that the objectives of the business are met within the set parameters.

#### We are grateful

I am grateful for the support and insight of my fellow Board members, the dedication of the executive team and energetic staff, work force and security staff and their active support during this pandemic. I sincerely acknowledge the support of our shareholders, bankers, suppliers, customers, government bodies, local authorities and their confidence in our ability to execute our strategy for long-term value creation. I thank you all for attending today's Annual General Meeting of the Company.

With best wishes for all of us

(Anita Haque) Chairman



## STATEMENT FROM THE MANAGING DIRECTOR

Ladies and Gentlemen

Assalamu Alaikum Wa-Rahmatullah,

It gives me immense pleasure to welcome you to the 15th Annual General Meeting of Paramount Textile Limited. I am delighted to place before you the Annual Report 20120-21 along with the Audited financial Statements, the Auditors' Report and the director's report thereon for the year ended 30th June, 2021

#### **Dear Shareholders**

As you know that in the beginning of Bangladesh economy was only agriculture oriented. At that time Bangladesh is an export oriented country by focusing on textile & RMG sector, Cement, Leather Products, Pharmaceuticals, Ceramic Tableware Products , Plastic Products, Software & IT Solutions, Agro Products, Jute and Jute Products etc. among others. Till now Bangladesh export economy dominated by RMG sector and its 2nd largest RMG exporter in the world. There is substantial scope for foreign exporter's companies to enter into the market and invest in these thrust sectors. Lowest wages rate play the key role for expanding the economic growth. Except that Bangladesh government provide tax Exemption facility for both local and foreign investors, increasing use of technology, installing an deepest sea port with upgraded technology, setting up Export processing Zones (EPZ) in private and publicly across the country where favorable facilities/assistance are provided to the potential investors both Bangladeshi and foreigners. Our most of the buyer of RMG sector are from USA, European & Japan. To maintain existing & diversified global market

Bangladesh government provide train-up our human resources and adopt modern technology time to time. On the other hand Bangladesh have efficient human resources those who are consciously work with product development and to capture new market by offering diversified product to existing & potential buyer.

Demand of non-cotton apparel is huge around the world. Moreover, most of the apparel in Bangladesh is cotton based. So, it is a great opportunity for Bangladesh by increasing investment in non-cotton apparel to capture wide range global market. Bangladesh is a least developed country, its textile and clothing exports enter in the many countries quota-free and duty-free. This concession, together with low labor costs provides the garment and Textile sector with a strong competitive advantage.

#### Our Challenge on 2021

As you are aware of the adverse impact of corona virus around the world in both social and economic aspects in everyone's life, we all are trying to survive in the most difficult time which is unfamiliar in human civilization. Since most of our customers & suppliers are located in Europe, North America, Asia where covid-19 has impacted heavily, we have faced with continuous challenges to cope will all the negative outcomes.

However at this time, the world is in early stages of vaccination, the virus is changing and spreading and this is expected to have an impact going into the future. Currently, government policies are still evolving to reduce the outbreak and support economic recovery. Paramount Textile have established strategic focus at the business level to react to this changing environment. This focus is anchored on the safety of our people and the essential short-term actions include take initiative for increase Production capacity, arrange awareness program about Covid-19, provided Anti-bacterial mask, sanitizer, hand gloves, apron, fair price foods, transport facilities, medicine & hospitalized facilities etc. I believe that our actions will bring a positive result in upcoming days. Moreover in spite of full time production during covid-19 out breaking we did not lost any lives by the blessing of Allah swt. as well as our timely initiatives taken.

#### The Year in Business review

Last two years has been most difficult year for all human being because of covid-19 pandemic that directly affected overall economy and business are very badly. During the year under review our financial indicators has substantial impact which are given below:

- Revenue decreased by 2.58%, GP decreased by 2.81%, Operating Profit decreased by 3.09% and Net Profit after Tax increased by 0.47%
- EPS recorded BDT 4.27 per share, NOCFPS increased by 25.99% and NAV increased by 17.93% compare to last year.
- Paid-up Capital increased by 73.85 million after issuance of 5% Stock dividend for the year 30th June, 2020 and Shareholders' equity increased by 17.92% compare to last year.
- Total Current Liabilities increased by 16.60% and Non-current liabilities increased by 48.69%
- In 30<sup>th</sup> June, 2021 total Assets of the company increased by 23.29% compare to last year where total current Assets increased by 25.40% and Non-current assets increased by 21.69%.

Based on the performance of the company for the year ended 30<sup>th</sup> June, 2021, the Board of Directors recommended 20% Cash Dividend only for General Shareholders and 5% Stock Dividend for all. Directors & Sponsors Shareholders sacrificed their dividend considering future investment opportunities & present business situation.

#### Looking ahead

We as well as our dedicated employees are working hard for continuous betterment in your business that will generate funds in helping us to grow your business, deliver higher returns for the shareholders and contribute more to the society at large. However as we proceed, we see newer challenges in 2021. But we are confident to overcome the challenges by the combination of our commitment, portfolio diversification, new investment in BMRE etc. and as well as support of the regulators through establishment of sensible Regulations. The initiatives that our company has taken for overcome the upcoming new challenges are:

- Significant investment in BMRE projects
- Enhancing existing production capacity
- Investment in lucrative projects, diversified portfolio, training manpower how to cope up present challenge.
- Maintaining Sustainable growth
- Cost minimization
- **Ensure Best Quality Products**
- Ensure better customer service
- More employment generation
- Zero Tolerance against non-compliance
- To increase shareholders Value

#### **Investment Review in Associate Company:**

As a part of portfolio diversification and option to lucrative return, the Board of Directors of the company invested in Intraco Solar Power Ltd. As on 30th June, 2021 total investment would be around tk. 405,875,000/- (Taka forty crore fifty eight lac seventy five thousand) only and we expect the project will be start on national grid very soon which enrich our Financial Statements next financial vear.

#### We are grateful

In conclusion, I would like to express my thanks to the members of the Board of Directors for their support, guidance and advice while formulating business strategies and action plans. On behalf of the Board of Directors, I would like to again thank the management team and all our employees for their tremendous efforts, dedication and resilience in maintaining our market leadership and delivering greater value to our stakeholders, despite this year being the most challenging year yet. I would also like to express my gratitude to the Government and our regulators for their guidance and support. A special thanks also to our shareholders, customers, distributors, business partners and other stakeholders for their confidence and continued belief in Paramount Textile Limited.

With best wishes for all of us

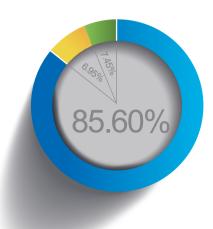
(Shakhawat Hossain)

Managing Director

#### **OUR PERFORMANCE AT A GLANCE**

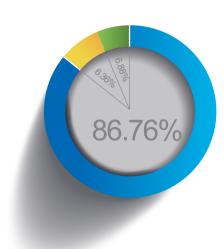
The benefits that our strategy delivers, translate into growth oriented performance and sustainable business for the shareholders and society at large are dictated below:

The segment Wise Perpormance of the Company Are Given Below:



### SEGMENT WISE REVENUE 2020-21

- Yarn Dyed Fabric (85.60%)
- Knit yarn Dyeing (6.95%)
- Printing (7.45%)



### SEGMENT WISE REVENUE 2019-20

- Yarn Dyed Fabric (86.76%)
- Knit yarn Dyeing (6.36%)
- Printing (6.88%)

#### FINANCIAL PERFORMANCE

#### **REVENUE REACHED AT**

Revenue declined by 2.58% compare to last year



### GROSS PROFIT REACHED AT

Gross profit declined by 2.81% compare to last year

## 773.74 MILLION

### NET PROFIT AFTER TAX STOOD AT

Net Profit after Tax increased by 0.47% compare to last year



#### **NOCFPS REACHED AT**

NOCFPS increased by 25.98% compare to last year



#### **EPS (BASIC) STOOD AT**

EPS increased by 0.02 taka compare to last year



#### **EQUITY STOOD AT**

Equity increase by 17.92% compare to last year



#### NON-FINANCIAL PERFORMANCE

#### WATER CONSERVATION PLAN

Reduce water consumption by 20% considering year 2021-22

#### **Upcoming Plan:**

Replace water taps with aerator water taps.

Replace single flush with dual flush.

Rest of the machine's cooling water recycling.

#### **WASTE WATER**

Established Biological ETP having capacity 4800 m3/day which reduces 95% capacity of inlet pollution load with cheaper operating cost nearly 6/7 BDT / m3.

#### **Upcoming Plan**

ZLD plant Implementation to Recycle, Reuse Waste water from ETP outlet.

#### **WASTE MANAGEMENT**

All wastages in factory ambience are tracked and monitored regularly by tracing hazard and non-hazard categories and are kept in Company's store room by following compliance issues.

#### **CHEMICAL MANAGEMENT**

According to ZDHC guideline we are implementing the Chemical management from purchase to final disposal.

#### **CHEMICAL CONSERVATION PLAN**

Using Low liquor ratio and energy saving dyeing Machines.

Installation of CRP (Caustic Recovery Plant) reducing the chemical consumptions as well as pollution of load of ETP.

#### SUSTAINABLE SOURCING

Organic yarn, Recycled yarn sourcing for fabrics production Innovating Anti-Bacterial fabrics

#### **HEALTH & WELL-BEING**

Ensure benefits to all employees for better livelihood

#### RECOGNITION

National Export Trophy: National Export Trophy:

#### **AWARD & RECOGNITION**

- Awarded 7<sup>th</sup> Corporate Governance Excellence Award from ICSB for ensuring good governance within the company.
- ICMAB Best Corporate Award-2019" in Textile Manufacturing Category.
- Best presented Annual Report Award-2020 in Manufacturing Category.
- Awarded EPB Export Trophy for greater contribution in Export.



As per condition No 1.5 (XXV) of Corporate Governance Code dated on 3rd June, 2018; a Management's Discussion and Analysis of the company's position and operations along with a brief discussion of changes in the financial statements, among others are given

#### (A) ACCOUNTING POLICIES:

Accounting policies and estimation of the Company for preparation of financial statements are disclosed in notes no. 02 and Note no. 3 of the financial statements of this Annual Report on page 164 to 174.

#### **ESTIMATION FOR PREPARATION OF FINANCIAL STATEMENTS:**

International Accounting Standards (IAS) / Bangladesh Accounting Standards (BAS) / International Financial Reporting Standards (IFRS) / Bangladesh Financial Reporting Standards (BFRS), notification of BSEC for Financial Reporting & Disclosure as applicable in Bangladesh, have been followed in preparation of the financial statements and any departure there from has been adequately disclosed.

#### (B) CHANGES IN ACCOUNTING POLICIES AND ESTIMATION

During the year under review there was no changes in accounting policies and estimation in Financial Statements for the year ended 2020-21.

## (C) COMPARATIVE ANALYSIS (INCLUDING EFFECTS OF INFLATION) OF FINANCIAL PERFORMANCE OR RESULTS AND FINANCIAL POSITION WITH IMMEDIATE PRECEDING 5 (FIVE) YEARS:

The comparative analysis (including effects of inflation) of financial performance or results and financial position as well as cash flows for current financial year with immediate preceding 5 (five) years are given below:

Operational Result	2020-21	2019-20	2018-19	2017-18	2016-17
Revenue	5,020,706,859	5,153,734,276	5,673,854,848	4,119,598,956	3,351,654,004
Gross Profit	773,739,844	796,077,302	855,040,688	683,302,209	563,692,561
Profit from Operations	534,583,782	551,630,406	585,355,621	477,646,814	370,773,540
Net Profit Before Tax	754,079,422	712,585,536	465,398,144	328,725,169	262,445,476
Net Profit/ (loss) After Tax	661,887,438	658,814,872	411,547,146	277,525,709	224,930,663
Net Cash Flows from Operating Activities	797,197,340	633,230,887	596,636,511	344,423,528	856,427,637
Paid-up Capital	1,550,795,550	1,476,948,140	1,354,998,290	1,290,474,570	1,173,158,700
Shareholders' Equity	4,224,794,130	3,582,631,598	3,003,857,287	2,681,784,622	2,469,148,866
Total Assets	10,967,047,480	8,895,367,938	8,245,084,847	7,348,877,232	4,856,270,917
Non-Current Assets	6,159,826,095	5,061,799,669	4,895,856,726	4,416,973,115	2,402,177,940
Current Assets	4,807,221,385	3,833,568,269	3,349,228,121	2,931,904,117	2,454,092,976
Non-current Liabilities	2,518,244,175	1,693,603,203	2,063,471,843	1,974,122,762	507,042,389
Current Liabilities	4,205,631,752	3,607,006,050	3,177,271,833	2,689,081,070	1,876,717,193
Reserve & Surpluses	2,673,998,580	2,105,683,458	1,648,858,997	1,391,310,052	1,295,990,166
Earnings Per Share (EPS)	4.27	4.46	3.04	2.15	1.92
EPS (Restated)	-	4.25	2.79	2.05	1.74
Net Operating Cash Flows Per Share (NOCFPS)	5.14	4.29	4.40	2.67	6.64
NOCFPS (Restated)	-	4.08	4.04	2.54	6.64
NAV Per Share	27.24	24.26	22.17	20.78	21.05
NAV Per Share (Restated)	-	23.10	20.34	19.79	19.13

#### Revenue

The company has been faced negative revenue growth compare to last year due to pandemic Covid-19 situation all over the world being most of the customers of the company's located at Japan, European and American countries. Moreover in FY-2020-21 revenue has decrease by 133.03 million resulting in a decrease of 2.58% compared with the previous years. To recover the negative impact of revenue our company has taken various initiatives including investment in BMRE project, enhancing existing production capacity, diversification of portfolio etc.

#### Non-Operational Income/Expenses:

Particulars	2020-2021		2018-2019		Growth Rate	
i aiticulai s	Amount in Million	% of Revenue	Amount in Million	% of Revenue	Growth Nate	
Finance Cost	214.43	4.27%	219.18	4.25%	(2.17%)	
Income from House Rent	14.13	0.28%	14.46	0.28%	(2.23%)	
Other Income/(loss)	46.07	0.92%	3.02	0.06%	1,628.91%	
Exchange gain/(loss)	2.33	0.05%	2.42	0.05%	(3.65%)	

The finance cost decreased by BDT 4.75 Million mainly due to decreased of interest rate on loan & L/C charge. Income from house rent decrease due to decrease of rental income. Other income increased by 1,622.47% due to increase of profit on sale of share compared to previous year.

#### **Cost of Goods sold, Gross Profit Margin and Net Profit Margin:**

Particulars	2020-2021		2019-2020		
	Amount in BDT Mil	% of Revenue	Amount in BDT Mil	% of Revenue	Growth Rate
Cost of Goods Sold	4,246.97	84.59%	4,357.66	84.55%	(2.54%)
Gross Profit	773.74	15.41%	796.08	15.45%	(2.81%)
Net Profit	661.89	13.18%	658.81	12.78%	0.47%

In FY-2020-21 Revenue was recorded 5,020.70 million which is 2.58% lower compare to previous year. Cost of Goods sold stood at 84.59 % of revenue and BDT 110.68 million lower compare to previous year. Cost of Goods sold decreased mainly due to decrease of opening raw materials compared with the earliest year. Gross profit stood at BDT 773.73 million in FY 2020-21 compared to BDT 796.07 million in FY-2019-20 i.e. 15.41% and 15.45% of revenue respectively. Net profit margin stood at BDT 661.89 million in FY-2020-21 whereas it was BDT 658.81 million in last year i.e 13.18% and 12.78% of revenue respectively.

#### **Asset Composition:**

	2020-2021		2019-2020			
Particulars	Amount in BDT Mil	% of Total Assets	Amount in BDT Mil	% of Total Assets	Growth Rate	
Non-Current Assets	6,159.83	56.17%	5,061.80	56.90%	21.69%	
Current Assets	4,807.22	43.83%	3,833.57	43.10%	25.40%	
Total Assets	10,967.05	100.00%	8,895.37	100.00%	23.29%	

#### Non-Current assets:

	2020-2021		2018-2019			
Particulars	Amount in BDT Mil	% of Total Assets	Amount in BDT Mil	% of Total Assets	Growth Rate	
Property, Plant & equipment	2,918.30	26.61%	2,987.30	33.58%	(2.31%)	
Capital Working Progress	1,066.34	9.72%	526.11	5.91%	102.68%	
Investment Property	490.59	4.47%	495.54	5.57%	(1.00%)	
Investment in Associates	1,684.60	15.36%	1,052.83	11.84%	60.01%	

Property, plant and equipment decreased by 2.31% to BDT 2,918.29 Million from the previous year. Capital working in progress increase by 102.68% mainly due to increase the Building construction by 357.61 million, Plant & Machinery by 182.56 million and ETP & water treatment 0.06 million respectively. Investment property decreased by 1.00% due to charges depreciation @ 1%. In FY -2020-21 company newly invest BDT 405.87 million in associates company namely Intraco solar power ltd. Where the company own 29% of the total equity and earn share profit from existing associates company Paramount BTrac Energy Ltd. BDT 372.89 million.

#### **Current assets:**

	2020-2021		2019-2020			
Particulars	Amount in BDT Mil	% of Total Assets	Amount in BDT Mil	% of Total Assets	Growth Rate	
Inventories	3,258.51	29.71%	2,703.23	30.39%	20.54%	
Trade receivables	658.50	6.00%	675.89	7.60%	(2.57%)	
Advance, Deposits & Prepayments	643.61	5.87%	341.83	3.84%	88.28%	
Other receivables	1.56	0.01%	5.61	0.06%	(72.09%)	
Investment	175.89	1.60%	57.36	0.64%	206.64%	
Cash & cash equivalents	69.14	0.63%	49.62	0.56	39.31%	

#### **Inventories**

In FY 2020-21 inventories increase by 20.54% and its comprising of chemicals BDT 365.54 million, Yarn BDT 1,460.07 million, finished goods BDT 777.14 million, Packing & Sub Material BDT 3.23 million and work in process BDT 652.51 million. The company has made a policy of maintaining higher inventory of key inputs to ensure uninterrupted operations during Covid-19 situation for getting competitive advantages.

#### Trade receivables

Trade receivables stood at BDT 658.50 million and marked 2.57% lower compare to previous year which is 6.00% of total assets.

#### **Advance, Deposits & Prepayments**

Total advance, Deposits & pre-payments stood at BDT 643.61 million which is 301.78 million higher from the previous year and 5.87 % of the total assets. This year company paid advance to the suppliers BDT 541.92 million, security deposit-others BDT 4.45 million and security deposits for titas gas BDT 44.63 million that significantly effected to increase the advance, deposits & prepayments. On the other hand company has an effective inventory policy to maintain a significant amount of inventory that directly affected to increase the advance of Supplier, deposits & prepayments to supplier.

#### Other receivable

Other receivable decrease due to decrease the house rent receivable by 4.04 million.

#### Investment

Investment increase by 206.64% because of Investment in listed company's shares has been recognized as "available for sale" financial instrument thus measured in market value as on June 30, 2021.

#### Cash & cash equivalents

Cash and cash equivalents include cash in hand for BDT 5.69 million, cash at Bank for BDT 15.17 million, cash at Banks (foreign currency) BDT 18.98 million and Cash at Bank (FDR) BDT 29.31 million. The liquid balance of cash and bank commensurate with the smooth functioning of the business.

#### **Total Liabilities**

	2020-2021		2019-2020			
Particulars	Amount in BDT Mil	% of Total Liabilities	Amount in BDT Mil	% of Total Liabilities	Growth Rate	
Non-Current Liabilities	2,518.24	37.35%	1,693.60	31.88%	48.69%	
Deferred Tax Liability	18.39	0.27%	12.12	0.23%	51.54%	
Current Liabilities	4,205.63	62.38%	3,607.00	67.89%	16.60%	
Total	6,742.25	100.00%	5,312.73	100.00%	26.91%	

#### **Non-Current Liability**

Non-Current liability increase by 48.69% mainly due to having long term loan from various banks for capacity expansion.

#### **Current Liability**

Total current liability increase from BDT 3,607.00 million as on 30 June 2020 to BDT 4,205.63 million as on 30 June 2021 comprising BDT 52.78 million-Trade and other payables, BDT 168.03 million-Liability for expenses, BDT 3,684.48 million-short term loan, BDT 271.84 million-current portion of long term loan, BDT 28.50 million-Income tax provision.

#### **Equity:**

Particulars	2020-2021		2019-2020		
	Amountin BDT Mil	% of Total Equity	Amount in BDT Mil	% of Total Equity	Growth Rate
Ordinary Share Capital	1,550.78	36.71%	1,476.94	41.23%	5.00%
Share Premium	540.00	12.78%	540.00	15.07%	0.00%
Retained earnings	1,860.75	44.04%	1,359.20	37.94%	36.90%
Tax holiday reserve	203.62	4.82%	203.61	5.68%	0.00%
Holding gain reserve	69.64	1.65%	2.85	0.08%	2,336.18%
Total	4,224.79	100.00%	3,582.63	100.00%	17.92%

The total equity stood at BDT 4,224.79 million which is BDT 642.16 million more than that of the previous where holding gain reserve BDT 69.63 million, Tax holiday reserve stood 203.61 million, retained earnings stood BDT 1,860.75 million which is 1.65%, 4.82%, and 44.04% of the total equity respectively.

#### (d) COMPARISION OF FINANCIAL PERFORMANCE WITH PEER INDUSTRY:

Particulars	Paramount Textile Ltd. as on June 30, 21	Square Textile Ltd. as on June 30, 21	Rahim Textile Ltd June 30, 20	Evince Textile Ltd as on June 30, 20	Shasha Denims Ltd. June 30,20
Revenue	5,020.71	13,293.57	1,262.89	1,410.77	7,332.74
Gross Profit	773.74	1,434.74	140.77	283.94	1,028.51
Operating Expenses	239.16	267.98	60.51	89.90	234.80
Financial Expenses	214.43	350.24	74.19	169.78	558.84
Net profit before tax	754.08	792.45	8.55	32.07	354.25
Net Profit After tax	661.89	671.92	7.08	23.73	300.15
Earnings per share (EPS)	4.27	3.41	0.75	0.14	2.15
NOCFPS	5.14	6.33	19.60	3.42	3.04

We are comparing these financial data with the most prominent business entity in the peer industry where we found that the company has captured a good market share in the industry keeping good financial stability.

#### (E) FINANCIAL & ECONOMIC SCENARIO OF THE COUNTRY AND THE GLOBE:

The ongoing world pandemic has delivered an enormous global shock, leading to steep recessions in global economy. Demand for products and services has been severely decline, Investment has also been curtailed, not only by difficulties in maintaining production and construction but also by sharply weaker growth prospects, the finance cost has risen, eroding confidence, sharp declines in product prices and increased uncertainty. Besides at the same time supply has fallen sharply, as labor supply has declined, because of restrictions on movement and human interaction, illness of workers and family members and the cost of doing business has risen. Workers able to work at home have in many countries been encouraged or instructed to do so, but fewer jobs can be undertaken remotely in EMDEs than in advanced economies, partly because of more limited internet connectivity. However a comprehensive reform drive is needed to reduce the adverse impact of the pandemic on long-term growth prospects by improving governance and business environments and expanding investment in education and public health.

Moreover Bangladesh Economic growth is expected to accelerate in FY 2022 as private consumption and investment gain steam. That said, further stop-start Covid-19 restrictions are a possibility while the vaccination rate remains fairly low. Vulnerability to extreme weather events and the high rate of non-performing loans in the banking sector pose downside risks. Focus Economics panelists project GDP to expand 6.9% in FY 2022, which is down 0.1 percentage points from last month's forecast, and 6.9% in FY 2023.

Bangladesh's economy has grown roughly 6% per year since 1996 despite of prolonged periods of political instability, poor infrastructure, endemic corruption, insufficient power supplies, and slow implementation of economic reforms etc. Although more than half of GDP is generated through the services sector, almost half of Bangladeshis are employed in the agriculture sector, with rice as the single-most-important product among others agricultural produces. Garment exports, the backbone of Bangladesh's industrial sector, accounted for more than 80% of total exports and were on track to again surpass \$25 billion in 2017. The sector continues to grow, despite of the need for improvements in factory working conditions to avert further high-profile accidents. But another emerging sectors like IT, medicine, leather etc sectors are rapidly growing up and starting to contributed in the country's economy.

Steady export growth in the garment sector combined with remittances from overseas Bangladeshis - which totaled about \$13 billion and 6% of GDP in 2016 - are key contributors to Bangladesh's sustained economic growth and rising foreign exchange reserves. The recent influx of hundreds of millions of additional refugees from Burma will place pressure on the Bangladeshi government's budget and the country's food supplies, which declined in 2017 in part because of adverse weather.

In 2017, global economic growth is estimated to have reached 3.0 per cent, a significant acceleration compared to growth of just 2.4 per cent in 2016, and the highest rate of global growth recorded since 2011. Among the statistics, Bangladesh maintain among a very few 6% + GDP across the world. Labor market indicators continue to improve in a broad spectrum of countries, and roughly two-thirds of countries worldwide experienced stronger growth in 2017 than in the previous year.

### (F) RISKS AND CONCERNS ISSUES AND MITIGATION PLAN OF THE COMPANY RELATED TO THE FINANCIAL STATEMENTS:

The company has given a detailed statement relating to risks and its concerns issues to the financial statements and stated its mitigating plan of that risks which are facing or to be facing in the near future in page no. 133 of the Annual Report.

## (G) FUTURE PLAN OR PROJECTION OR FORECAST FOR COMPANY'S OPERATION, PERFORMANCE AND FINANCIAL POSITION, WITH JUSTIFICATION THEREOF:

Perfection in every level of total production process is the utmost desire of Paramount Textile and which brings itself the zenith in the textile industry all over the world. The management of the company is always trying to use automated & eco-friendly state of the art machineries in its production process. To keep in mind this, the management is going to substitute & newly adding capital machineries for automated & effective production process so that the company will ensure to reduce carbon emissions, less uses of utilities and unavoidable production hazards etc. The company started its printing unit whose output added into financial statements and also diversified its investment for establishing a 200 MW HSD power plant with joint venture to maximize the return of its shareholders whose outcome already added in the Financial Statements of the company. The company also enhance its production capacity, starting Soft flow unit, diversified portfolio by investing 30 MW Solar Power plant at Votemari, kaligonj, Lalmonirhat.

Moreover, being the buyers fashion & choices are changing rapidly; the management of the company setting up Solid Dyed, Thermosol dyeing unit & Liquid Ammonia unit whose work almost done and also added hi-tech state-of-the-art machineries in the present production process to make another milestone in this sector for ensuring competitive advantage. Through these way the management is always trying to make a unique milestone in the country's textile sector.

On behalf of the Company

Shakhawat Hossain Managing Director

#### **OUR PRODUCTS**

Innovation of quality products is the main motto of Paramount Textile and through this way we offer our customers a diversified range of products to meet their individual needs.









#### **BASED ON YARNS**

100% LINEN LINEN+VISCOSE SUPIMA, ORGANIC and BCI COTTON RECYCLE COTTON+COTTON TC/PC and CVC RAYON FILAMENT, ECOVERO/LIVAECO, MODAL, TENCEL MELANGE, INJECTED SLUB, GRINDLE LINEN+COTTON+LYCRA® COTTON+WOOL **RAMIE+COTTON** RECYCLE POLY+COTTON REPREVE®+COTTON+VISCOSE COOLMAX®+ THERMOLITE®+ COTTON

#### **BASED ON WEAVES/DESIGNS**

PLAIN, OXFORD, MATT, TWILL, HERRINGBONE, SATIN, DOUBLE/TRIPLE CLOTH, SWISS DOT, BEDFORD CORD, EXTRA WARP/WEFT, WAFFLE, CREPE, CHAMBRAY, FIL-A-FIL, PRINCE OF WALES, HOUNDSTOOTH, RIPSTOP. VOILE, FLANNEL, CAVALRY, SEERSUCKER, 4-WAY STRETCH

#### **BASED ON YARN COUNTS (NE)**

10S TO 120S, 10 SLUB TO 40 SLUB, 2/10S TO 2/120S, (10+70D) to (20+70D), (30+40D) to (50+40D)

#### **BASED ON FINISHES**

EASY CARE. WRINKLE FREE. MERCHERIZED. MECHANICAL STRETCH, SILK PROTEIN, CHINTZ, PRESHRUNK, PAPER TOUCH, BIOPOLISH, ANTIVIRAL/ANTIMICROBIAL, ANTISLIP/SKEW QUICK DRY. WATER/OIL/SOIL REPELLENT. ANTISTATIC, ALOE VERA,

SILKY SOFT, REGULAR SOFT, AIRO, PFD, PURE,

PEACH, BRUSH, UNSINGED, DIAMOND PEACH, TEFLON™, FLAME RETARDANT, CELLULOSE COATING

#### **BASED ON DYESTUFFS**

REACTIVE, DISPERSE, VAT, PIGMENT, INDIGO, FLURESCENT, **NATURAL** 


#### **BASED ON PRINT TYPES**

REACTIVE, PIGMENT, DISCHARGE, GLITTER, BURNOUT AND SO ON

#### ANTIVIRAL & ANTIBACTERIAL FABRICS

#### **FUNCTIONALITY**

The technology used for the Antiviral Fabrics finishing (Powered by HeiQ Viroblock) allows protection from viruses and bacteria. The product is effective against the main types of viruses: H1N1, H5N1, H7N9, Coronavirus (229E) and RSV. The chemical-textile auxiliary allows to kill bacteria and destroy viruses in a few minutes through the unprecedented, patent-pending technology combining:- The silver-based technologies which generate an antiviral and antibacterial effect: small silver particles activate high-spectrum antiviral reactions by attracting viruses and permanently binding them to their sulfur groups. - The technology of the fatty vesicle (Liposomes) as an accelerator that destroys viruses by depleting the viral membrane of its cholesterin content in seconds



#### **TECHNICAL INFORMATION**

- HeiQ Viroblock NPJ03 was a textile treatment originally innovated for face masks. In face mask testing, it is proven to greatly reduce the infectivity of viruses and bacteria
- ATCC VR-740 (Human Coronavirus) > 30 times more effective
- H1N1 (Human Influenza A) > 50 times more effective
- H5N1 (Avian Influenza A) > 100 times more effective
- H7N9 (2013 Influenza A virus) > 200 times more effective
- RSV (Respiratory Syncytial virus) > 50 times more effective
- Mycobacterium terrae (ATCC 15755) > 50 times more effective

#### **TESTED EFFECTIVE AGAINST SARS-COV-2 (COVID-19)**

- As per ISO 18184 strong antiviral and ISO 20743 antibacterial effect against enveloped viruses and bacteria
- HeiQ Viroblock NPJ03 has proven effective against SARS-CoV-2, the COVID-19 causing virus
- Suitable for all fiber types, from medical nonwovens (e.g. face masks) to fabrics for clothing and home textiles
- For washable fabrics: Lasts at least 30 gentle washes at 60°C (140°F)
- Residual virus infectivity tested according to a modified ISO 20743 method (Sendai), rapid antiviral effect demonstrated within 2-5 minutes
- Hypoallergenic, provides self-sanitizing and germ resistant surface
- Patent pending antiviral and antibacterial technology
- EU BPR & EU REACH compliant, main ingredient registered with US TSCA and US EPA
- Applicable to all fiber types

#### **DOCUMENTS**

The chemical-textile auxiliary is certified ISO 20743, ISO 18184, AATCC 100 tests for antibacterial and antiviral characteristics by HeiQ. Official and independent certifications can be provided. FABRIC APPLICABILITY the ViroBlock formula technology is applicable on all our cotton and linen qualities both in terms of structures (Poplin, Twill, Oxford,) as well as in terms of weights (Shirts, Jackets and Pants). The application of the auxiliary also doesn't alter the original and natural hand feel of our fabrics

#### FABRIC APPLICABILITY

The ViroBlock formula technology is applicable on all our cotton and linen qualities both in terms of structures (Poplin, Twill, Oxford) as well as in terms of weights (Shirts, Jacket and Pants). The application of the auxiliary also doesn't alter the original and natural hand feel of our fabrics.

AUXILIARY: The auxiliary at the base of the VroBlock formula treatment has been carefully tested for the safety of people, for whom it has been considered as dermatologically non-irritating harmless to the skin and body. Its is also environmentally sustainable. From the first testes, the garments maintain the technical antiviral characteristics even after 30 washes at a mild temperature.





#### **ETHOS & VALUES**



#### **OUR VISION**

To become the leading and most trusted yarn & solid dyed and printing fabric manufacturer attaining sustainable development through competitive pricing, incorporating new ideas & designs and providing on time delivery through efficient manner



#### **OUR MISSION**

Paramount Textile is committed to perfection in product quality, establishing state-of-the-art technology, focusing on cost effectiveness through competent workforce for retaining customer's satisfaction and ensuring eco-friendly environment to achieve industry dominance.

#### **CORE VALUES**







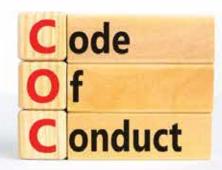




#### **BUSINESS ETHICS**

Business ethics refers to contemporary organizational standards, principles, sets of values and norms that govern the actions and behavior of an individual in the business organization. PTL behave towards their stakeholder in the following manner:

- Consumer satisfaction.
- Building strong relationship with Stakeholders
- Survival and growth of business
- Healthy competition
- Health & Safety Working Environment.
- Creating goodwill
- Stop business malpractices
- Minimizing Natural & Environmental Damage



#### CODE OF CONDUCT

To ensure safe, efficient and harmonious operations and to fully inform all employees of their responsibilities, certain standards of conduct have been established for the guidance of all employees. The standards mentioned are only a partial list of acceptable behavior and conduct. Any violation of such acts or omissions will constitute misconduct and lead to disciplinary actions.

#### **Purpose**

The purpose of our Code is to set out the values and standards which guide the way we do business. Our business brings with it obligations to comply with the law, adhere to our own policies and principles, exercise good stewardship of our assets and the environment, and behave safely and ethically at all times.

The Code brings together a set of standards, helping to define what PTL expects of its businesses and people regardless of location or background. All employees must follow this Code. By doing so, they will ensure that their activities strengthen the business and support the Group's values. The Code:

- Summarizes the legal and ethical standards that affect us all
- Details standards that have a country wide application
- Outlines our obligations and the expectations of our all stakeholders
- Helps us identify key risk areas and how those risks should be approached
- · Gives guidance on how we should resolve difficult questions about business conduct

#### **Stakeholders**

Our guiding principles are broken down into four stakeholder groups. Our stakeholders are people with an abiding interest in PTL

- Customers, suppliers and markets customers who are satisfied and feel understood; suppliers who appreciate us because we are demanding but fair
- Shareholders who expect the best endeavours from our organisation to maximise the value of their investment
- Employees who work with enthusiasm and pride because they feel challenged and valued
- Communities in which we play a practical and positive role, and that appreciate our involvement and contribution.

#### Key steps to maintaining our standards

- Know what is right
- Do what is right always
- If you are unsure, ask
- Keep asking until you get an answer.

#### Our guiding principles

PTL is committed to following a set of core values – our guiding principles. These outline how we expect our people to treat our customers, suppliers and markets, our fellow employees, shareholders, and the communities in which we work and live. Our guiding principles set the tone and overarching objectives of the Code of Conduct. Our individual standards provide the details of what issues we face and how we are expected to respond to them.

#### **Communities & Public**

#### Responsibilities to local communities and the public:

PTL is committed to being a positive contributor to the communities in which we do business. We oppose public corruption, act as responsible stewards of our products and the environment, play a part in supporting activities in the places where PTL operates, and support the fundamental principles of good governance and human rights.

PTL participates in a number of programmes and initiatives in support of these principles. The first obligation of responsible citizenship is to obey the laws of the country and communities in which we do business. Also, as a good corporate citizen, we have a responsibility to behave as a conscientious neighbour. This includes:

- Adherence to safe work practices
- Sound environmental management
- Respect for the principles of human rights
- Measured and appropriate community engagement.

#### Responsibilities to customers, suppliers and markets:

In all our business dealings, PTL strives to be fair and honest. We will always act in line with all applicable laws and regulations. We will always compete vigorously but fairly, complying with all laws protecting competition and the integrity of markets,

PTL will not knowingly use suppliers who operate in violation of applicable laws and regulations, including local safety, environmental and employment laws. In particular, we will always:

- Compete vigorously but fairly and legally
- Respect the intellectual property and copyright of others
- Promote our products and services accurately and honestly
- Comply with international trade controls
- Strive to ensure our suppliers operate in line with our Code
- Meet government, industry, customers' compliance and PTL's safety and quality standards

#### Responsibilities to shareholders:

PTL is committed to promoting the interests of our shareholders by working hard to achieve superior financial results. In pursuing this goal, we will protect PTL's assets and resources, avoid conflicts of interest and self-serving activities including insider trading, and we will be forthright in measuring and reporting our financial performance.

Our shareholders trust us to use our company assets responsibly – to make our businesses growth and ultimately increase the value of their investment. Honest and accurate recording and reporting of information is essential. All financial books, records, accounts and claims must accurately reflect transactions and events, and conform to both generally accepted accounting principles and PTL's system of internal controls. Undisclosed or unrecorded funds, assets, claims or liabilities are not allowed. Employees uncertain about the validity of an entry or process are expected to consult our business assurance and risk audit department. In particular, we will always:

- Avoid conflicts of interest that may interfere with our obligations to PTL
- Create and retain honest, accurate and timely records
- Protect the confidentiality of PTL's proprietary information and information systems
- Respect company time, property and funds

#### Responsibilities to and expectations of employees:

PTL is committed to fostering a workplace that is safe and that is founded on fair employment practices and mutual respect. We believe in fair treatment and compensation of employees, recognizing and rewarding good performance, and offering opportunities for advancement through promotions and training. In return, we expect employees to adhere to our Code and to take personal responsibility for the upkeep of our standards and good corporate citizenship. In particular, we will always strive for a work environment that:

- Values the safety, health and security of our co-workers
- Values and embraces diversity and equal opportunities
- Prohibits all forms of harassment
- Prohibits the abuse of drugs and alcohol
- Ensures respect for the confidentiality of our employees' personal information
- Encourages caution, moderation and good judgment in the giving and receiving of gifts, favors and entertainment.

#### Misconducts Acts and omissions which constitute misconduct:

Following are the Acts and Omissions mostly listed in Bangladesh Labour Laws 2006 & amended in 2013 are of serious nature and constitute misconduct which can result in dismissal:

Wilful insubordination or disobedience, whether alone or in combination with others, to any lawful or reasonable order of a superior.

- ii. Theft, fraud or dishonesty in connection with the employers' business or property.
- iii. Taking or giving bribes or any illegal gratification in connection with his or any other Worker's employment under the employer.
- iv. Habitual absence without leave or absence without leave for more than specified days as stated in the company's policy.
- v. Habitual late attendance.
- vi. Habitual breach of any law or rule or regulation applicable to the industrial establishment.
- vii. Riotous or disorderly behavior in the industrial establishment, or any act subversive of discipline.
- viii. Habitual negligence or neglect of work.
- ix. Frequent repetition of any act or omission for which a fine may be imposed.
- x. Falsifying, tampering with, damaging or causing loss of employers' official records.
- xi. Giving false information regarding his name, age, qualifications or previous experience at the time of employment.
- xii. Disclosing to any unauthorized person any secret or confidential information including proprietary information in regard to processes, dealing and affairs of the company or its affiliates which may come into the possession of the workman in the course of his/her work of otherwise.

**Note:** An employee can be dismissed without following the disciplinary procedures if he is committed for an offence involving moral turpitude.

Acts and omissions which though not of very serious nature but calls for disciplinary action for corrective measures. Repetition of such acts and omissions would amount to misconduct. Such acts and omission are as follows:

- i. Carrying on any private business without the permission of the Company.
- ii. Refusal to work on a different job.
- iii. Gambling within the Company's premises or premises utilized by the Company.
- iv. Sleeping while on duty.
- v. Theft of any other employee's property inside the Company's premises.
- vi. Leaving the work spot without permission.
- vii. Instigation and or abetment of or attempt at any of the acts of misconduct.
- viii. Non acceptance of a explanation letter and any other communication from the Company, and refusal to accept and/or admit any communication.
- ix. Commission of any act subversive of discipline or good behavior, drunkenness etc.
- x. Supply and use of toxic material such as heroine, ganja etc. in the Company premises.
- xi. Disregard or disobedience of rules or orders.
- xii. Inefficient, dilatory, careless or wasteful working.

#### **Employees' Personal Responsibility**

#### Your personal responsibility to do the right thing - how the Code is enforced

PTL employees must follow the principles and standards contained in our Code. Those that do not follow the Code put themselves, their co-workers and the company at risk. This is not acceptable. A failure by an employee to comply with the Code or any other company policy or requirement, may result in disciplinary action up to and including dismissal, referral for criminal prosecution and legal action to recover losses or damages resulting from such violation.

If you manage or supervise others, you have special responsibilities to make sure your support, train, monitor and enforce compliance with our standards. You should know and understand our Code.

Enforcement of the Code applies to all employees as well as all representatives, consultants and agents doing business on our behalf.

N.B: The Company has clearly laid down the Code of Conduct of its Chairperson, other Board Members and the Chief Executive Officer/Managing Director based on the recommendation of the Nomination and Remuneration Committee as per condition no-7 of Corporate Governance Code, 2018 which was issued by Bangladesh Securities and Exchange Commission through its Notification No. BSEC/CMRRCD/2006-158/207/Admin/80 dated on 3rd June, 2018 and which is available in its website at www.paramountgroupbd.com



## **OUR STRATEGY**

The management of the company has set-forth its strategy focusing sustainable development in business. Binding our strategy together are our pillars which define how we interact with customers. They are

#### WINNING WITH BRANDS AND INNOVATION

Customer habits are changing. They are taking newer paths for purchasing and increasingly seeking brands that are purpose-driven and which they can trust. Our brands is a key differentiator in this regard. We are consistently trying to build brand image to fulfill this purpose. We are constantly innovating across our portfolio to address the unmet needs of our customers. We are focused on strengthening the core, entering into new segments and speeding up innovation cycles.

We are evolving the ways in which we reach our customers with rapid changing preferences. We are thriving to develop new markets for our brands.

To capitalize on the growing trend of "safe fabrics" we have been building a strong portfolio of products. We are constantly evaluating and innovating portfolio to win in the future.

#### WINNING IN THE MARKETPLACE

To win the marketplace, we have a robust customer development agenda all over the world. We work with customers to understand their demand, focus on fulfilling their demand and tirelessly create new demand through market diversification. This is driven by the "Winning in many ideas" strategy that allows us to get closer to customers by providing tailor made products across categories and geographies.

As far as demand capture is concerned, our focus has been on driving quality of coverage and increasing the product mixture. With respect to demand fulfillment, process and technology interventions have been used for improving service and efficiencies. For demand-generation, our strategy encompasses winning in traditional trade as well as winning in emerging channels like e-commerce.

#### WINNING THROUGH CONTINUOUS IMPROVEMENT

We are constantly aligning our products, processes and strategies to the changing market conditions to stay ahead of competition. We focus on business competitiveness through customer centricity, a robust saving program and product excellence to ensure availability of our products.

We continue to improve on-shelf customer relevant quality standards, thereby enhancing overall customer's experience. "Delighting customer's is central to how we drive quality in our products.

Through sharper financial discipline governing overhead spending, and our zero based budgeting approach, we are reducing cost as well as uncovering new and innovative ways of working. We have a product wise savings program, driven through cross functional teams of brand building, R&D, supply chain and Finance.

Our production capacity level has increased rapidly. We are focusing on improving the capability of our employees in both factory and head office to insert his/her inner talent for the betterment of the company.

#### WINNING WITH PEOPLE

Our people are our biggest strength. They are driven by purpose and are fully empowered to excel in our fast-changing market. We continuously strive to develop the right capabilities and skills needed for different ways of working and new entrepreneurial leadership qualities.

To strengthen the people's agenda through various initiative, we are creating a more flexible and agile mindset in the organization. It involves more collaboration, experimentation through test-and-learn, embracing failure to gain insight and an obsession with customers. An owner's mindset empowers our people to take responsibility for delivering business results. They are empowered and provided with the resources to develop innovations with speed.

Our success depends largely on our ability to attract and retain the most talented individuals. We motivate and inspire them with a mission and a purpose that resonates with the long-term aims and values of the company.

Our people agenda focuses on creating a balanced and inclusive workforce. This focus not only underpins the company's longstanding values. Especially tolerance and respect, but also guarantees the diversity of thought and ideas on which our business depends.

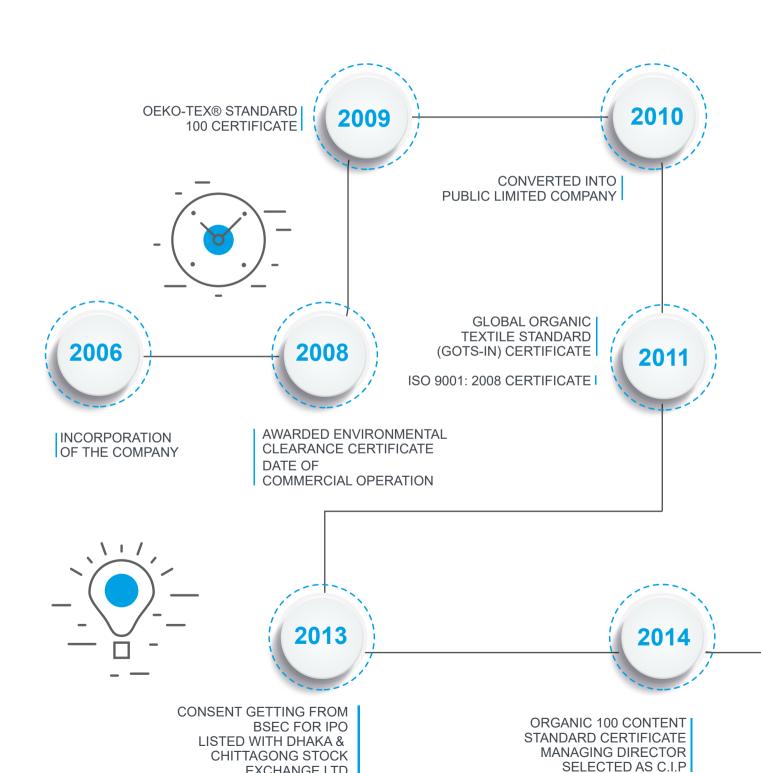
# WINNING WITH ENVIRONMENT FRIENDLY OPERATION & SUSTAINABLE DEVELOPMENT

Our vision has emerged to become one of the leading and most trusted yarn & solid dyed fabric manufacturer attaining sustainable development in business. We focus on environmentally friendly state-of-art machineries and promote safe working conditions for our colleagues. We continuously try to minimize production hazards for our employees through ensure compliance in all aspects and we are always looking to create equal employment opportunities. Our aim is to provide sustainable growth opportunities to everyone.

We are also a very strong advocate of an Eco-friendly and Green environment for ensuring sustainable development and have undertaken multifarious steps like Energy cogeneration in our Factory. To further reduce the carbon footprint, we have a planned afforestation program whereby trees are being planted regularly all over our factory premises.

We strongly adheres to the concept of an ecologically friendly environment and has hence implemented various measures to lower Carbon Dioxide emissions. The heat generated by our capture power plant is recycled and reused as cogeneration energy to operate the Chiller which would have needed about 1000 KW of conventional Electrical Power. This cogenerated Energy is also being used to run a Boiler which have otherwise consumed about 3000 cft of Natural gas. We have Biological ETP (Effluent Treatment Plant) and WTP (Water Treatment Plant) which presents the discharge of waste eater to the surrounding water bodies. The plant also has a Rain harvesting project which provides natural water to our in-house reservoir.

## **HISTORY & MILESTONES**



**EXCHANGE LTD** 

**EPB NATIONAL EXPORT** TROPHY FOR 2010-2011

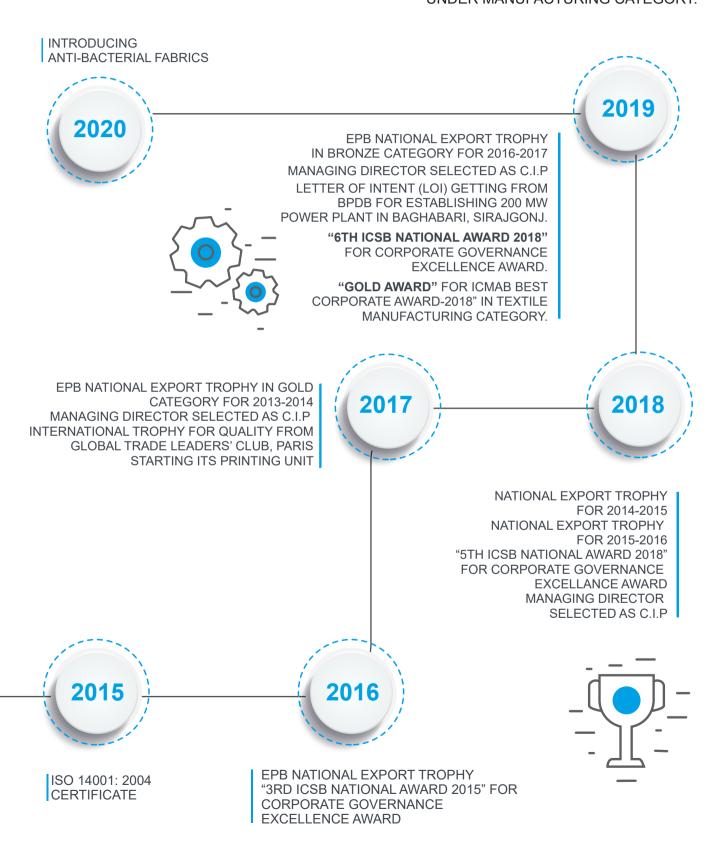
## 2021

"7TH ICSB NATIONAL AWARD 2019" FOR CORPORATE GOVERNANCE EXCELLENCE AWARD UNDER TEXTILE & RMG CATEGORY.

"GOLD AWARD" FOR ICMAB BEST CORPORATE AWARD-2019" UNDER TEXTILE MANUFACTURING CATEGORY.

INVESTMENT IN INTRACO SOLAR POWER PLANT

WIN ICAB BEST PRESENTED ANNUAL REPORT-2020 UNDER MANUFACTURING CATEGORY.



### DIRECTORS PROFILE



**MS. ANITA HAQUE** CHAIRMAN

Ms. Anita Haque, Chairman of the Paramount Textile Ltd. An MA in English from Dhaka University, The entrepreneur within knew her calling lay in the swishes of textile. The changing season of style and the texture of fabrics left a longing in her heart for more. Years were spent in assimilating a team of experts to build Paramount Textiles from the scratch.


Being a multitalented business personality, she is engaged in the Board of Paramount Insurance Co. Ltd. as Vice-Chairman; Managing Director of Paramount Agro Ltd., and Director of Paramount Ltd., Foodex International Spinning Paramount Green Garments Ltd. and Paramount Energy Ltd. Ms. Anita has been involved in various social activities

Mr. Shakhawat Hossain is the Managing Director of Paramount Textile Ltd. A Masters in Marketing from Dhaka University, he has always been an enthusiast entrepreneur at heart with challenges being the stepping stones to his vast success. To enrich his knowledge, he has attended various workshops and seminars in home and abroad and also participated in the renowned various textile fairs in Paris, New York, Shanghai and Turkey.

Being a versatile business personality with more than 33 years of experience, he has successfully established the following business enterprises namely, Meghna Bank Ltd., Paramount Insurance Company Ltd., Paramount Textile Ltd., Paramount Energy Ltd., Paramount Agro Ltd., Paramount Holding Ltd., Paramount Spinning Ltd., Foodex International Ltd., Sunrise Chemical Industries Ltd. and Paramount Green Garments Ltd.

Mr. Shakhawat Hossain is also the honorary consul of Portugal in Bangladesh. Besides this, he has been an active member of the Dhaka Chamber of Commerce and Industries, Bangladesh Chamber of Commerce and Industries, Bangladesh Employers Federation and Bangladesh German Chamber of Commerce and Industries.

He is also the distinguished member of Dhaka Club, Gulshan Club, Uttara Club, Kurmitola Golf Club.



MR. SHAKHAWAT HOSSAIN MANAGING DIRECTOR



MR. ALOCK KUMAR DAS DIRECTOR

Mr. Alock Kumar Das is a Director of the Paramount Textile Ltd. He is a visionary business personality and has versatile experience of 32 years in different business sectors. Mr. Alok Das is one of the Sponsor Director of Meghna Bank Ltd., Director of Paramount Insurance Company Ltd., Paramount Holdings Ltd., Paramount Spinning Ltd., Paramount Agro Ltd., Foodex International Ltd., Sunrise Chemicals Ltd., Paramount Green Garments Ltd. and Paramount Energy Ltd. He loves to travel around the world.

He is a distinguished member of Baridhara Club, Banani Club, Youth Club & Narayangonj Club.

Ms. Anita Das is a director of the Paramount Textile Ltd. She is a graduate in Economics from Adamjee Cantonment College. Ms. Anita is also a sponsor director of Paramount Insurance Ltd, Paramount Agro Ltd., Foodex International Ltd. Paramount Spinning Ltd., Paramount Green Garments Ltd. and Paramount Energy Ltd. She is a multitalented business personality, involvedin various social activities. She is a well-travelled person.



MS. ANITA DAS DIRECTOR



MR. A.H.M. HABIBUR **RAHMAN DIRECTOR** 

Mr. A.H.M.Habibur Rahman is the Nominated Director of Paramount Holdings Limited. He is a post graduate in MSS from Jaghannath University, attended various workshops and seminars in home and abroad. He also participated in the world renowned textile fair held in Paris, New York, Shanghai, Turkey etc.

Mr. Rahman is a versatile business personality & has more than 10 years' experience in Textile, Garments, Insurance, Housing, Chemicals and Agro based industries etc. He is also an active public spokesmen on contemporary issues in various Electronic & print Medias.

Apart from this Mr. Rahman is a widely traveled man. For thriving his knowledge & intimating with new ideas & technologies; he has visited most of the countries all over the world. He is also a distinguished member of various social club. He also engaged himself with various social, cultural & philanthropy activities.

Mr. A.H.M. Abdur Rahman is the Nominated Director of Paramount Spinning Limited. He is a post graduate in M.S in Statistics from Shah-Jalal University of Science and Technology, Sylhet. Attended various workshops and seminars in home and abroad.

Mr. Rahman is a versatile business personality & has more than 14 years' experience in Textile, Garments, Energy, Manufacturing, Housing and Agro based industries etc. He is a hardworking and dynamic personality and much known in his arena. He is also an active public spokesmen on contemporary issues in various Electronic & print Medias.

Apart from this Mr. Rahman is a widely traveled man. For enriching his knowledge & intimating with new ideas & technologies; he has visited most of the countries all over the world. He is also a distinguished member of various social club. He also engaged himself with various social, cultural & philanthropy activities.



MR. A.H.M. ABDUR RAHMAN DIRECTOR



MR. YAHYA A Z KHONDKER INDEPENDENT DIRECTOR

Mr. Yahya A Z Khondker is the Independent Director of the Company. He has completed his secondary education in USA and his MBA in Business Management from University of Bridgeport, CT, USA. Mr. Khondker has over 25 years of experience in the field of Technology and diverse business sectors. He was appointed in the board of the Company in October 2019 and is also the Chairman of the Nomination & Remunerations Committee of the Company.

Mr. Khondker has travelled extensively to many countries to gather experience and exposure about innovative business ideas. He takes great interest in social and humanitarian activities.

Mr. Md. Jahangir Yahya is the Independent Director of the Company and has around 55 years of professional experience in the field of Banking & Insurance. Mr. Yahya started his career in United Bank Ltd (Janata Bank Ltd) in the year 1966. He has completed his M.A from university of Dhaka. Mr. Yahya is the Chairman of the Audit Committee of the Company.



MR. MD.JAHANGIR YAHYA INDEPENDENT DIRECTOR

Companies (other than Paramount Textile Ltd.) in which Paramount Textile Directors hold directorship and committee's membership:

SI No	Name of Director	Chairman	Managing Director	Director	Sponsor/ Proprietors
01	Ms. Anita Haque	<ul> <li>Paramount Green Garments Ltd.</li> <li>Paramount Insurance Company Ltd. (Vice-Chairman)</li> </ul>	Paramount     Agro Ltd.	<ul> <li>Paramount Spinning Ltd.</li> <li>Foodex International Ltd.</li> <li>Paramount Energy Ltd</li> </ul>	
02	Mr. Shakhawat Hossain	<ul> <li>Paramount Holdings Ltd.</li> <li>Paramount Agro Ltd.</li> <li>Foodex International Ltd.</li> <li>Paramount Energy ltd.</li> </ul>	Sunrise     Chemical     Industries Ltd.     Paramount     Spinning Ltd.     Paramount     Green     Garments Ltd.	Meghna Bank Ltd.	<ul> <li>Paramount         Insurance         Company Ltd.</li> <li>Mount         International         (Managing         Partner)</li> <li>Paramount         Agro         (Managing         Partner)</li> <li>Paramount         International         (Managing         Partner)</li> <li>Foodex         International         (Managing         Partner)</li> <li>Foodex         International         (Managing         Partner)</li> </ul>
03	Mr. Alock Kumar Das		Paramount Holdings Ltd.     Foodex International Ltd.	Meghna Bank Ltd.     Paramount Agro Ltd.     Sunrise Chemical Industries Ltd.     Paramount Spinning Ltd.     Paramount Green Garments Ltd     Paramount Energy Ltd	<ul> <li>Paramount Insurance Company Ltd.</li> <li>Paramount Agro (Managing Partner)</li> <li>Mount International (Managing Partner)</li> <li>Paramount International (Managing Partner)</li> <li>Foodex International (Managing Partner)</li> <li>Foodex International (Managing Partner)</li> </ul>

SI No	Name of Director	Chairman	Managing Director	Director	Sponsor/ Proprietors
04	Ms. Anita Das			<ul> <li>Paramount Insurance Company Ltd.</li> <li>Paramount Agro Ltd.</li> <li>Paramount Spinning Ltd.</li> <li>Paramount Green Garments Ltd.</li> <li>Foodex International Ltd.</li> <li>Paramount Energy Ltd</li> </ul>	• Fine Food Traders (Partnership)
05	Mr. A.H.M. Abdur Rahman			Paramount     Insurance     Company Ltd.     (Nominated     Director	
06	Mr. A.H.M. Habibur Rahman			<ul> <li>Paramount         Green         Garments Ltd</li> <li>Paramount         Insurance         Company Ltd</li> </ul>	
07	Mr. Yahya.A.Z. Khondker			Paramount     Insurance     Company Ltd.     (Independent     Director)	
08	Mr.Md. Jahangi Yahya			Paramount     Insurance     Company Ltd.     (Independent     Director	

### MANAGEMENT PROFILE



MR. A.B.M. DELWAR HOSSAIN EXECUTIVE DIRECTOR (HEAD OF TECHNICAL)

Mr. A.B.M. Delwar Hossain is an Executive Director of the company. He has completed his B.Sc Engineering in Textile from "Bangladesh Textile University" and Post-Graduation Diploma in Industrial Management from Bangladesh Institute of Management (BIM). He also participated in many short and long term professional trainings from various International and National institutions.

Mr. Hossain had started his career with Beximco Textile Ltd in the year 1995 as Executive and resigned from there on November 2008 as Sr. Dye House Manager. He has vast knowledge on textile wet processing and diversified experiences to deal with all top class brands. He has joined in Paramount Textile in the year 2008 as Deputy General Manager and currently holding the position of Executive Director and Head of Technical.

Apart from this Mr. Hossain is a widely traveled man. For thriving his knowledge & intimating with new ideas & technologies; he has visited most of the countries of the world. He also engaged himself with various social, cultural & philanthropy activities.



MR. MOHAMMAD
JAHIDUL ABEDIN
CHIEF FINANCIAL OFFICER

Mr. Mohammad Jahidul Abedin is the Chief Financial Officer of the company. He is a part qualified Chartered Accountant from the Institute Of Chartered Accountants Of Bangladesh (ICAB) & M.Com in Accounting from National University. He has participated in different national and international trainings and programs.

Mr. Abedin is a distinguished person for his diversified career. He has started his first path of career in 2005 & till date he has engaged himself with various renowned national & Multinational Companies in Textile & RMG sectors. Finally in December 30, 2015, he has appointed as Chief Financial Officer in Paramount Textile Ltd. & till date he has been proving his professional endeavor for the betterment of the company. His role covers Corporate Finance, banking, Accounts, Tax & VAT in favor of the Company.

Apart from this Mr. Abedin is a widely travelled person. For flourishing his knowledge & intimating new ideas, he had visited various countries in the world. He also engaged himself with various social activities.



MR. MD. ABDUL HALIM HEAD OF INTERNAL AUDIT

Mr. Md. Abdul Halim is the General Manager of the company. He completed his Master's degree in Management and MBA in Finance. For flourishing his knowledge, he also participated in different professional trainings & programs in home & abroad.

Mr. Halim has made solid contributions to different national & multinational company since 2003 to till now. His wisdom helps the Company to formulate policy & to set-up strategic planning and direction for the entire range of its activities. Involved to set business planning, financial planning, marketing policy, procurement policy, dividend policy, expansion/future business policy and other business affairs in Textile and Energy sector.

Dealing with financial institutions, Government Regulatory Bodies, International vendors, legal bodies, and other concern departments as a part of corporate management policy. He also engaged himself with various social activities.



## MR. MD. ROBIUL ISLAM FCS

**COMPANY SECRETARY** 

Mr. Md. Robiul Islam is a Fellow Member and Member Secretary of the Dhaka Regional Chapter (DRC) Sub-Committee of the Institute of Chartered Secretaries of Bangladesh (ICSB). Mr. Islam is a post graduate in Accounting & also has enriched himself through successfully completing LL.B, ITP & Post Graduate Diploma in Human Resource (PGDHR). He has participated in various national & international conferences, trainings & CPD programs.

Mr. Islam was joined in Paramount Textile Ltd. at the mid of 2014 as Assistant Company Secretary. Simultaneously he has been promoted as Company Secretary Effects from 03rd November, 2014. Before joining in Paramount Textile he worked in Ha-Meem Group; one of the largest business conglomerates of the country. During his solid service tenure, he has been working in the area of corporate governance, financial management, social compliance, stakeholder's relations, regulatory management and public communications etc.

Apart from this Mr. Islam is a widely travelled person in home and abroad. For flourishing his knowledge & intimating new ideas, he had visited various countries in the world. He has engaged himself with various social activities and philanthropist activities. Presently Mr. Islam is the Treasurer of Rotary Club of Dhaka Mega City.

## **EVENT HIGHLIGHTS**



The Chairman, Managing Director, Directors, Independent Directors, Chief Financial officer, Company Secretary along with Shareholders were seen in the 14th Virtual AGM of the Company.











### **RECOGNITION & AWARDS**

#### **National Export Trophy Awardee:**

To the greater contribution of the National Exports of the country Paramount Textile Ltd. awarded the National Export Trophy for the financial year 2010-2011, 2011-2012, 2013-14, 2014-2015, 2015-2016 & 2016-017.

#### **Quality and Excellence:**

In recognition of its commitment to quality and excellence of its services Paramount Textile has been awarded the International Trophy for quality from Global Trade Leaders Club, Paris.



#### **Spokesmen of Governance:**

For ensuring good governance within the company; the company has been awarded "3<sup>rd</sup>, 5<sup>th</sup>, 6<sup>th</sup> & 7<sup>th</sup> ICSB National Corporate Governance Award" from the Institute of Chartered Secretaries of Bangladesh in Textile & RMG Companies sector

For ensuring good governance within the company; the company has been won "Gold Award" for "ICMAB Best Corporate Award-2018 & 2019" from the Institute of Cost and Management Accountants of Bangladesh in Textile Manufacturing Category.



Category Mr. Shakhawat Hossin, Managing Director of the Company is seen receiving the ICMAB Best Corporate Governance Award-2019 from the Honourable Commerce Minister Mr. Tipu Munshi MP









## SHAREHOLDING INFORMATION

#### **GENERAL INFORMATION**

Authorized Share Capital : Tk. 2000 Million Issued and Fully Paid-up Capital : Tk. 1550.80 Million

Class of Share : Ordinary Share @ Tk. 10 each Voting Rights : One vote per Ordinary Share

## **STOCK EXCHANGES LISTING:**

The share of the PTL is listed with both Dhaka & Chittagong Stock Exchange Ltd.

#### FREE FLOAT SECURITIES HOLDING:

The free flot shareholding as in 30th June, 2021 are given below:

1.Total (	Outstanding Securities		155,079,555
	a. Securities held by Sponsors/Directors	94,528,028	
	b. Securities held by Government	N/A	
Less:	c. Strategic Stakes by Private Corporate Bodies/Individuals (any holding more than 5% held by an individual/ company be considered as strategic)	N/A	
	d. Securities held by associate companies (Cross holdings)		
	e. Any other locked-in securities	N/A	
2. Subto	2. Subtotal (a to e)		94,528,028
Total Free Float Securities(1-2)		N/A	60,551,527
No. of S	oonsors		8
% of free	float securities in respect of total securities		39.045%

### **COMPARATIVE SHAREHOLDING STRUCTURE OF PTL AS ON JUNE 30:**

Types of	2020-2021			2019-2020			
shareholders	No of shareholders	No of share	%	No of shareholders	No of share	%	
Sponsor/Director	8	94,528,028	60.96	8	90,026,697	60.96	
General Shareholders	6,456	36,596,642	23.60	4,950	32,528,897	22.02	
Institutions	225	17,304,701	11.16	87	18,989,020	12.86	
Foreign	81	6,650,184	4.29	1	6,150,200	4.16	
Total	6,770	155,079,555	100	5,046	147,694,814	100	

## **DISTRIBUTION OF SHAREHOLDINGS:**

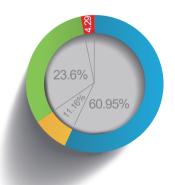
	2020-2021			2019-2020			
Share Holding Range	No of shareholders	No of share	%	No of shareholders	No of share	%	
1 - 500	3,734	864,023	.556	3514	802,684	0.543	
501-5000	1,819	3796,456	2.448	910	1,795,102	1.215	
5001 - 10000	475	3,664,472	2.362	205	1,488,374	1.008	
10001-20000	309	4,567,178	2.945	137	1,961,870	1.328	
20001- 50000	237	7,872,405	5.076	118	3,837,553	2.598	
50001- 100000	95	7,034,615	4.536	59	4,375,623	2.963	
100001-10,00,000	88	19,416,242	12.520	86	23,025,109	15.590	
10,00,001-50,00,000	6	17,037,717	10.986	10	20,439,390	13.839	
50,00,001-1,00,00,000	1	6,616,595	4.266	1	6,150,200	4.164	
1,00,00,001- above	6	84,209,852	54.301	6	83,818,909	56.751	
Total	6,770	15,5079,555	100.00	5046	147,694,814	100.00	

The statement dictates that shareholders interest increasing into the securities compare to previous year.



## **PATTERN OF SHAREHOLDING**

SL NO	Name of Shareholders	Status	Share Holding	Percentage (%)			
i)	Parent/ Subsidiary/ Associated Companies and other related parties	-	-				
ii)	Shares held by Chairman / Managing Director / Directors & their Spouses and Minor Children as on 30 June 2021:						
	Ms. Anita Haque (W/o Mr. Shakhawat Hossain)	Chairman	3,101,588	2.00%			
	Mr. Shakhawat Hossain (H/o Ms. Anita Haque)	Managing Director	13,636,066	8.79%			
	Mr. Alock Kumar Das (H/o Ms. Anita Das)	Director	13,636,066	8.79%			
	Ms. Anita Das (W/o Mr. Alock Kumar Das)	Director	3,101,588	2.00%			
	Mr. A.H.M. Abdur Rahman (Nominated by PSL)	Director	Nil	-			
	Mr. A.H.M. Habibur Rahman (Nominated by PHL)	Director	Nil	-			
	Mr. Yahya.A.Z.Khondhker	Independent Director	Nil	-			
	Mr. Md. Jahangir Yahya	Independent Director	Nil	-			
	The minor children of all the Directors and spouses of the last four Directors mentioned						
	in the above list		Nil	-			
iii)	Company Secretary, CFO and Head of Interna	al Audit & complianc	es & their Spoເ	ises and Minor:			
	Mr. Md. Robiul Islam FCS	Company Secretary	Nil	-			
	Mr. Mohammad Jahidul Abedin	CFO	Nil	-			
	Mr. Md. Abdul Halim	Head of Internal Audit	Nil	-			
	Their Spouses & Minor children		Nil	-			
iv)	Executives (Top 5 Salaried Employees):						
	Mr. A. B. M. Delwar Hossain	ED & Head of Technical	Nil	-			
	Mr. Shah Aziz FCMA	DGM	Nil	-			
	Mr. Jubaidur Rahman	DGM	Nil	-			
	Mr. Md. Mokbular Rahman	DGM	Nil	-			
	Mr. Ismail Hossain	DGM	Nil	-			
v)	Shareholders holding 10% (Ten percent) or more voting interest in the Company:						
	Paramount Spinning Limited		20,567,339	13.26%			
	Paramount Holdings Limited		18,168,503	11.72%			



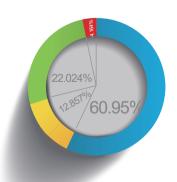
2020-21

■ Sponsor's & Directors (60.95%)

Institutions (11.16%)


■ General Public (23.6%)

■ Foreign (4.29%)



2019-20

■ Sponsor's & Directors (60.95%)
■ Institutions (12.857%)
■ General Public (22.024%)
■ Foreign (4.164%)



## REDRESSAL OF INVESTOR COMPLAINT

Every possible step for timely resolution of issues and grievances are taken to ensure investor satisfaction. The mechanism of redressed of investor complain is explained below:

PTL follows the following principles

- Investors are informed of avenues to raise their complaints within the organization.
- Investors must be treated fairly at all times.
- · Complaints are treated efficiently and fairly.
- PTL employees work in good faith and without prejudice, towards the interests of the investors.
- Complaints raised by investors must be dealt with courtesy and in a timely manner.

## **Way of redressal of Investor Complaints**

- Investor can complain through email: secretary@paramountgroupbd.com, share@paramountgroupbd.com, info@paramountgroupbd.com.
- An investor can make a written complaint through letter.
- Investors can also register their complaints and queries through an application to the Company Secretary.
- The Company maintains investor grievance file in which full detail of every written compliant shall enter.
- We have 2 designated person to look after the investor grievances in due time.
- The full detail of the written complaint must be passed to the concerned department and inform the compliance officer of the company as soon as it is received.
- Audit & compliance Department will obtain all information available on the compliant which is considered necessary for a proper investigation, look into all the necessary information and resolve these as soon as possible'
- Investor relations team acknowledges the complaint and contacts the investors to confirm the identity: 1. Shareholders BO ID, 2. shareholders Name 3. Other related information based on query
- Investor relations team after confirming the shareholders identity, addresses their queries and provides required information/ guidance.

#### **Investors' inquiries/Complaint**

Any queries relating the shareholdings for example transfer of shares, changes of name and address and payment of dividend should be sent to the following address:

#### **Share Department**

House No.22, (Level 2, 5-7) Road No.113/A Gulshan 2, Dhaka 1212,Bangladesh Tel: 02-55049833-37& 39 Mobile:01709631430

## STOCK PERFORMANCE OF PTL

	Chittagong	Stock Exchan	ge Ltd.	Dhaka Stock Exchange Ltd.			
Month	High (BDT)	Low (BDT)	Close (BDT)	High (BDT)	Low (BDT)	Close (BDT)	
July' 20	57.1	52	54.9	56.7	48.9	54.6	
August' 20	55.5	53	55.1	56.1	52.5	54.8	
September' 20	62.7	52.1	62.7	65.7	52.8	65.7	
October, 20	68.2	62.7	63	68.9	61.9	62.1	
November' 20	66.6	52	52	66.2	50.9	50.9	
December' 20	58.8	52	53.1	58	52.5	53	
January' 21	54.9	52	52	54.6	48.9	48.9	
February' 21	52	52	52	49.6	48.9	48.9	
March' 21	52	52	52	51.1	48.9	48.9	
April' 21	52	43.7	43.7	48.9	40.9	42.3	
May' 21	47.4	44.4	47.2	47.5	43.2	47.5	
June' 21	57	49.8	54.30	57.7	49.8	54.20	





### **MARKET VALUE ANALYSIS**

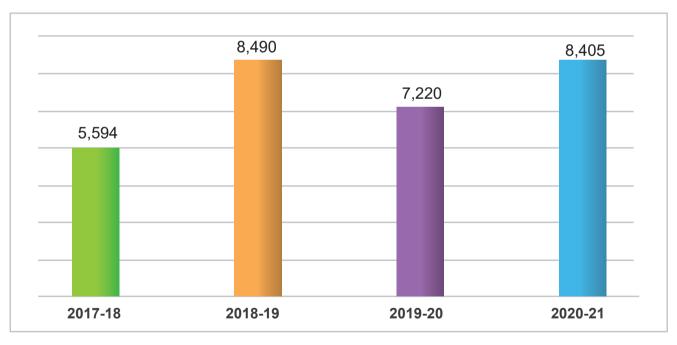
Particulars	2020-2021	2019-2020
Highest during the year	68.90	65.90
Lowest during the year	40.90	41.00
Average during the year	54.94	53.45

## **MARKET CAPITALIZATION**

(Amount in Mil)

Years	DSE
2017-18	5,594.91
2018-19	8,490.21
2019-20	7,220.28
2020-21	8,405.31

## MARKET CAPITALIZATION (AMOUNT IN MIL)



## **FINANCIAL HIGHLIGHTS**

Operational Result	2020-21	2019-20	2018-19	2017-18	2016-17
Revenue	5,020,706,859	5,153,734,276	5,673,854,848	4,119,598,956	3,351,654,004
Cost of Sales	(4,246,967,015)	(4,357656,974)	(4,818,814,160)	(3,436,296,748)	(2,787,961,443)
Gross Profit	773,739,844	796,077,302	855,040,688	683,302,209	563,692,561
Distribution Cost	(38,484,182)	(38,402,269)	(43,588,300)	(35,553,014)	(30,428,047)
Administrative Expenses	(200,671,881)	(206,044,627)	(226,096,767)	(170,102,381)	162,490,974)
Profit from Operations	534,583,781	551,630,406	585,355,621	477,646,814	370,773,540
Finance cost	(214,427,912)	(219,179,645)	(235,991,490)	(162,016,607)	(114,482,981)
Share of Profit/(loss) of associates	372,891,945	367,730,561	97,102,757	-	-
Profit before tax	754,079,421	712,585,536	465,398,144	328,725,169	262,445,476
Income Tax	(85,941,649)	(42,157,459)	(57,255,893)	(50,673,148)	(40,470,652)
Net Profit/ (loss) After Tax	661,887,437	658,814,872	411,547,146	277,525,709	224,930,663

Financial Position	2020-21	2019-20	2018-19	2017-18	2016-17
Non- Current Assets	6,159,826,095	5,061,799,669	4,895,856,726	4,416,973,115	2,402,177,940
Current Assets	4,807,221,385	3,833,568,269	3,349,228,121	2,931,904,117	2,454,092,977
Total Assets	10,967,047,480	8,895,367,983	8,245,084,847	7,348,877,232	4,856,270,916
Shareholders' Equity	4,224,794,130	3,582,631,598	3,003,857,287	2,681,784,622	2,469,148,866
Non-current Liabilities	2,518,244,175	1,693,603,203	2,063,471,843	1,974,122,762	507,042,389
Current Liabilities	4,205,631,751	3,607,006,050	3,177,271,833	2,689,081,070	1,876,717,193
Total Equity and Liabilities	10,967,047,480	8,895,367,937	8,245,084,846	7,348,877,231	5,652,998,239

Other Information	2020-21	2019-20	2018-19	2017-18	2016-17
Paid-up Capital	1,550,795,550	1,476,948,140	1,354,998,290	1,290,474,570	1,173,158,700
Ordinary Shares Outstanding	155,079,555	147,694,814	135,499,829	129,047,457	117,315,870
No. of Shareholders (30 June)	6,770	5,047	5,506	6,078	7,694
Market Capitalization	8,405,311,881	7,220,282,208	8,490,217,643	5,594,918,293	-
Market value per share (30 June)	54.20	48.89	62.66	43.36	-
Reserve & Surpluses	2,673,998,579	2,105,683,458	1,648,858,997	1,391,310,052	1,295,990,166
Net Cash Flows from Operating Activities	800,744,754	633,230,887	596,636,511	344,423,528	856,427,637
No. of Employees	3,986	3,555	4,014	3,387	3,042
NAV Per Share	27.24	24.26	22.17	20.78	21.05
Dividend Per Share	2.50	2.00	1.60	1.20	1.50
Face Value Per Share	10	10	10	10	10
Earnings Per Share (EPS)	4.27	4.46	3.04	2.15	1.92
EPS (Restated)	-	4.25	2.79	2.05	1.74

## **KEY RATIO ANALYSIS**

OPERATIONAL RESULT	2020-21	2019-20	2018-19	2017-18	2016-17
LIQUIDITY ANALYSIS					
Current Ratio (Times)	1.14	1.06	1.05	1.09	1.31
Quick Ratio (Times)	0.37	0.31	0.24	0.30	0.50
Cash ratio	0.06	0.03	0.02	0.02	0.03
SOLVENCY ANALYSIS					
Debt to Equity Ratio (Times)	1.59	1.48	1.74	1.74	0.96
Debt Asset Ratio	0.61	0.60	0.64	0.64	0.56
Financial leverage Ratio	2.54	2.60	2.74	2.52	2.17
Interest coverage Ratio	2.49	2.52	2.48	2.95	3.24
PROFITABILITY RATIOS					
Return on Equity Ratio (%)	15.67	18.39	13.70	10.35	9.11
Return on Total Assets (%)	6.04	7.4	4.99	3.78	4.63
Gross Profit Margin (%)	15.41	15.45	15.07	16.59	16.82
EBIT Margin (%)	10.65	10.70	10.32	11.59	11.06
Net Profit Margin (%)	13.18	12.78	7.25	6.74	6.71
Return on Capital Employed	0.097	0.125	0.082	0.059	0.075
EFFICIENCY ANALYSIS					
Dividend Cover Ratio	1.71	2.23	1.90	1.79	1.28
Dividend yield Ratio	0.05	0.04	0.03	0.03	-
VALUATION ANALYSIS					
Price Earnings Ratio	12.69	10.96	20.63	20.16	-
Net Operating Cash Flows Per share	5.14	4.29	4.40	2.67	6.64
Price to cash flow Ratio	10.54	11.40	14.23	16.24	-
CASH FLOW RATIO					
Cash flow to Revenue	0.16	0.12	0.11	0.08	0.13
Cash flow to asset	0.08	0.07	0.08	0.05	0.08
Cash return on Equity	0.20	0.19	0.21	0.13	0.18
Cash to income	1.49	1.15	1.02	0.72	1.15
Debt to income	0.11	0.12	0.11	0.07	0.13
ACTIVITY ANALYSIS					
Inventory Turnover Ratio (Times)	1.42	1.65	2.04	1.89	1.96
Receivables Turnover (Times)	7.53	9.96	14.25	5.55	3.15
Payable Turnover (Times)	16.75	10.62	21.60	7.70	3.63
Fixed Asset Turnover (Times)	0.89	1.04	1.22	1.21	1.55
Total Asset Turnover (Times)	0.51	0.60	0.73	0.63	0.64

## **HORIZONTAL ANALYSIS**

OPERATIONAL RESULT	2020-21	2019-20	2018-19	2017-18	2016-17
ST	ATEMENT	OF COMP	REHENSIVE II	NCOME	
Revenue	-2.58%	-9.17%	37.73%	22.91%	11.05%
Cost of Sales	-2.54%	-9.57%	40.23%	23.25%	11.33%
Gross Profit	-2.81%	-6.90%	25.13%	21.22%	9.67%
Distribution Cost	0.21%	-11.90%	22.60%	16.84%	-2.99%
Administrative Expenses	-2.61%	-8.87%	32.92%	4.68%	3.42%
Profit from Operations	-3.09%	-5.76%	22.55%	28.82%	13.92%
Finance cost	-2.17%	-7.12%	45.66%	41.52%	24.12%
Income from House Rent	-2.23%	-11.67%	53.75%	427.26%	
Other Income/Loss	1628.91%	-272.02%	-1.12%	-50.83%	111.92%
Exchange gain/Loss	-3.65%	-3.92%	34.35%	22.49%	-10.61%
Profit/(loss) before WPPF & WF	10.51%	-6.40%	12.15%	25.23%	11.32%
Contribution of WPPF & WF	3.53%	-14.53%	42.60%	19.96%	-
Share of Profit//(loss) of associates	1.40%	278.70%	-	-	-
Profit before tax	5.82%	53.11%	41.58%	25.25%	10.90%
Income Tax	104.01%	-26.37%	12.99%	25.21%	13.13%
Deferred tax benefit/(expense)	-46.32%	-441.95%	-746.94%	-117.81%	265.32%
Net Profit/ (loss) After Tax	0.47%	60.08%	48.29%	23.38%	11.52%
` ,	1		ICIAL POSITI		
Non- Current Assets					
Property, Plant and equipment	-2.31%	-11.12%	3.42%	67.06%	4.53%
Capital Working Progress	102.68%	69.47%	-52.71%	43.73%	588.28%
Investment Property	-1.00%	-1.00%	-1.00%	-	-
Investment in Associates	60.01%	45.49%	14668.42%	-	_
Total Non-Current Assets	21.69%	3.39%	10.84%	83.87%	24.63%
Current Assets					
Inventories	20.54%	4.19%	21.98%	40.28%	14.69%
Trade receivables	-2.57%	74.06%	-4.79%	-62.15%	2.23%
Advance, Deposits & Prepayments	88.28%	18.71%	-16.81%	-39.15%	21.60%
Other receivables	-72.09%	87.26%		-100.00%	
Investment	206.64%	12.49%	31.19%	-11.36%	22.16%
Cash & cash equivalents	39.31%	102.11%	101.39%	-72.25%	254.10%
Total Current Assets	25.40%	14.46%	14.23%	-9.81%	12.41%
Total Assets	23.29%	7.89%	12.20%	30.00%	17.30%
Shareholders' Equity	20.2070	7.0070	12.2070	00.0070	1110070
Ordinary Share Capital	5.00%	9.00%	5.00%	10.00%	7.00%
Share Premium	0.00%	0.00%	0.00%	0.00%	0.00%
Retained earnings	36.90%	48.19%	38.86%	18.17%	7.41%
Holding gain reserve	2,336.18%		-6.70%	94.75%	-43.93%
Total Equity	17.92%	19.27%	12.01%	8.61%	5.13%
Deferred tax liability	51.54%	2406.20%	-87.56%	15.65%	-46.78%
Long Term loan	48.69%	-17.92%	4.53%	713.21%	0.11%
Total Non-current Liabilities	48.69%	-17.92%	4.53%	713.21%	0.11%
Current Liabilities	15.5576	11.02/0	1.0070		3.1170
Trade and other payables	-83.09%	44.50%	89.59%	-79.67%	17.35%
Liability for expenses	1.23%	42.82%	15.01%	32.38%	57.88%
Short term loan	37.16%	12.04%	9.46%	0.65%	41.44%
current portion of long term loan	-35.01%	-0.06%	59.21%	137.46%	-21.99%
Income tax provision	16.44%	-15.67%	38.55%	47.87%	-7.95%
Total Current Liability	16.60%	13.53%	18.15%	-8.46%	32.22%
Total Liabilities	26.91%	1.36%	12.30%	46.59%	28.87%
Total Equity and Liabilities	23.29%	7.89%	12.20%	30.00%	17.30%

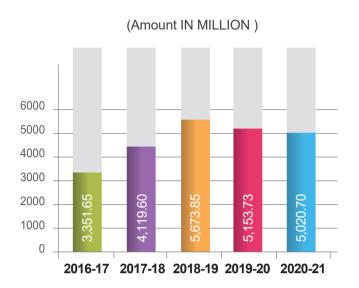
## **VERTICAL ANALYSIS**

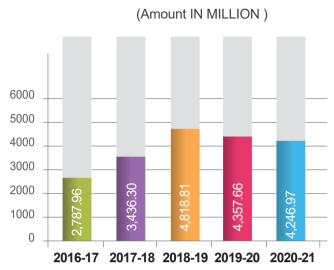
OPERATIONAL RESULT	2020-21	2019-20	2018-19	2017-18	2016-17
ST	ATEMENT	OF COMP	REHENSIVE	NCOME	
Revenue	100.00%	100.00%	100.00%	100.00%	100.00%
Cost of Sales	84.59%	84.55%	84.93%	83.41%	83.18%
Gross Profit	15.41%	15.45%	15.07%	16.59%	16.82%
Distribution Cost	0.77%	0.75%	0.77%	0.86%	0.91%
Administrative Expenses	4.00%	4.00%	3.98%	4.13%	4.85%
Profit from Operations	10.65%	10.70%	10.32%	11.59%	11.06%
Finance cost	4.27%	4.25%	4.16%	3.93%	3.42%
Income from House Rent	0.28%	0.28%	0.29%	0.26%	0.06%
Other Income/Loss	0.92%	0.26%	0.03%	0.04%	0.11%
Exchange gain/Loss	0.05%	0.05%	0.04%	0.05%	0.05%
Profit/(loss) before WPPF & WF	7.62%	6.72%	6.52%	8.01%	7.86%
Contribution of WPPF & WF	0.03%	0.72%	0.03%	0.03%	0.03%
Share of Profit//(loss) of associates	7.43%	7.14%	1.71%	0.00%	0.03%
Profit before tax	15.02%	13.83%	8.20%	7.98%	7.83%
Income Tax	-	-		1.23%	1.21%
	1.71%	0.82%	1.01%		
Deferred tax benefit/(expense)	0.12%	0.23%	0.06%	0.01%	0.09%
Net Profit/ (loss) After Tax	13.18%	12.78%	7.25%	6.74%	6.71%
	TATEMEN	T OF FINAL	NCIAL POSIT	ION	
Non- Current Assets	00.040/	00.500/	40.770/	44.000/	24.440/
Property, Plant and equipment	26.61%	33.58%	40.77%	44.22%	34.41%
Capital Working Progress	9.72%	5.91%	3.77%	8.93%	8.08%
Investment Property	4.47%	5.57%	6.07%	6.88%	0.00%
Investment in Associates	15.36%	11.84%	8.78%	0.07%	0.00%
Total Non-Current Assets	56.17%	56.90%	59.38%	60.10%	42.49%
Current Assets					
Inventories	29.71%	30.39%	31.47%	28.94%	26.82%
Trade receivables	6.00%	7.60%	4.71%	5.55%	19.06%
Advance, Deposits & Prepayments	5.87%	3.84%	3.49%	4.71%	10.06%
Other receivables	0.01%	0.06%	0.04%	0.00%	0.01%
Investment	1.60%	0.64%	0.62%	0.53%	0.78%
Cash & cash equivalents	0.63%	0.56%	0.30%	0.17%	0.78%
Total Current Assets	43.89%	43.10%	40.62%	39.90%	57.51%
Total Assets	100.00%	100.00%	100.00%	100.00%	100.00%
Shareholders' Equity					
Ordinary Share Capital	14.14%	16.60%	16.43%	17.56%	20.75%
Share Premium	4.92%	6.07%	6.55%	7.35%	9.55%
Retained earnings	16.97%	15.28%	11.12%	8.99%	9.89%
Tax holiday reserve	1.86%	2.29%	2.47%	2.77%	3.60%
Holding gain reserve	0.63%	0.03%	-0.14%	-0.17%	-0.12%
Total Equity	38.52%	40.28%	36.43%	36.49%	43.68%
Deferred tax liability	0.17%	0.14%	0.01%	0.05%	0.06%
Long Term loan	22.96%	19.04%	25.03%	26.86%	4.29%
Total Non-current Liabilities	22.96%	19.04%	25.03%	26.86%	4.29%
Current Liabilities	0.400/	2 540/	2 620/	1 550/	0.040/
Trade and other nevertee		3.51%	2.62%	1.55%	9.91%
	0.48%		4 440/	1 200/	
Liability for expenses	1.53%	1.87%	1.41%	1.38%	1.35%
Liability for expenses Short term loan	1.53% 33.60%	1.87% 30.20%	29.08%	29.80%	38.50%
Liability for expenses Short term loan current portion of long term loan	1.53% 33.60% 2.48%	1.87% 30.20% 4.70%	29.08% 5.08%	29.80% 3.58%	38.50% 1.96%
Liability for expenses Short term loan current portion of long term loan Income tax provision	1.53% 33.60% 2.48% 0.26%	1.87% 30.20% 4.70% 0.28%	29.08% 5.08% 0.35%	29.80% 3.58% 0.29%	38.50% 1.96% 0.25%
Trade and other payables Liability for expenses Short term loan current portion of long term loan Income tax provision Total Current Liability Total Liabilities	1.53% 33.60% 2.48%	1.87% 30.20% 4.70%	29.08% 5.08%	29.80% 3.58%	38.50% 1.96%

### **GRAPHICAL ANALYSIS**

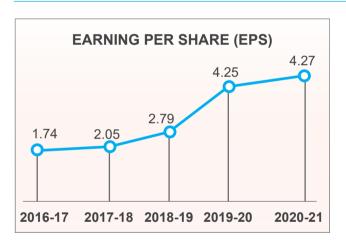
### REVENUE

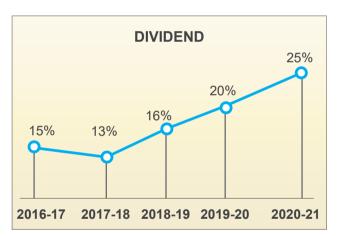
### COST OF SALE





In FY-2021 revenue of the company recorded 5,020.70 million which is 2.58% lower than previous year and also cost of sales decrease by 2.54% from the financial year 2020. Due to Covid-19, the sales slightly reduce during the year under review.

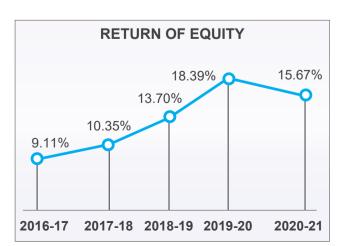


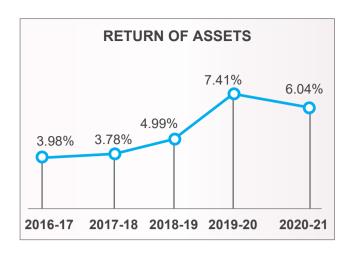


PTL earnings recorded at BDT 4.27 per share for the FY-2021 compared to BDT 4.25 per share of previous year. And also Dividend declared @ 25% for the year ended 30th June, 2021 which is 5% higher than last year.

#### **PROFITABILITY ANALYSIS**







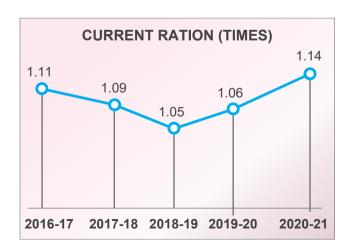


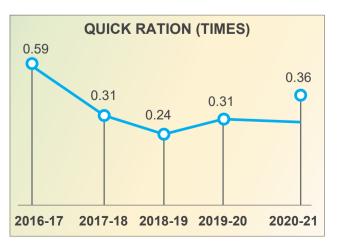


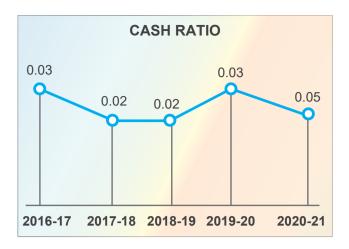


Profitability ratio use to measure and evaluate a company's ability to generate income (profit) relative to revenue, operating costs, and shareholders' equity during a specific period of time. In FY-2021, company's profitability indicators showed slightly downward sloping but due to increase the profitability from the associates company net profit after tax shown upward trend. Gross profit stood BDT 773.73 million compared to BDT 796.07 million achieved in the FY- 2020 reflecting decrease by 2.81%. Net profit after tax for the FY-2021 is BDT 661.89 million which is 3.07 million higher than that of FY-2020.

#### LIQUIDITY ANALYSIS



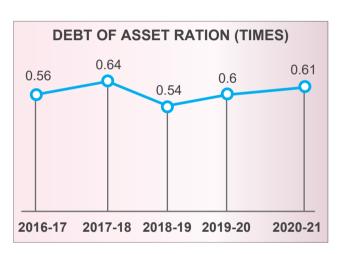


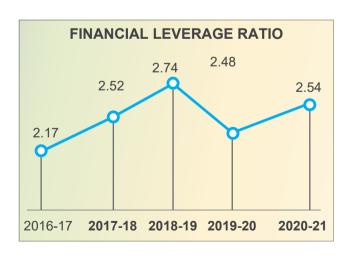


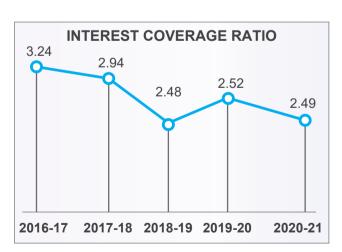
In FY-2021 above liquidity indicators shown that paramount textile has ability to pay short term debt obligations and its margin of safety. Company has adequate current asset against it current liability.

#### **SOLVENCY ANALYSIS**



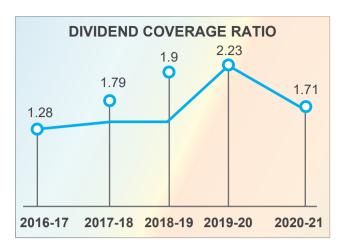


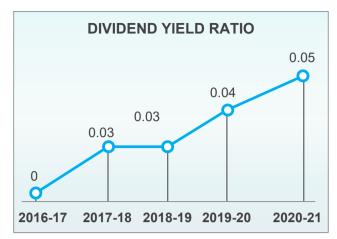




Company's solvency ratios showed that upward trending in the indicators. The above graphs indicate that the company has sufficient assets against total liability.

#### **EFFICIENCY ANALYSIS**

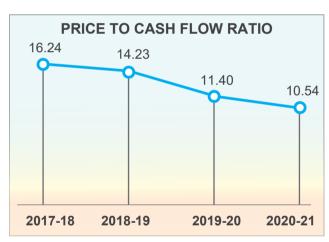


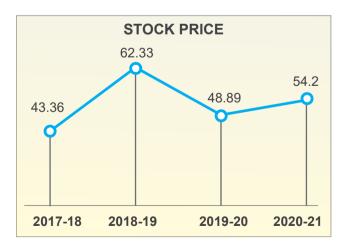


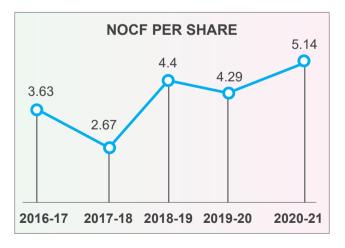
Efficiency indicators shown that the company has sufficient earrings to pay dividend. Through in FY-2021 dividend coverage ratio decrease by 23.00% compare to last year but dividend Yield increased.

#### **VALUATION ANALYSIS**



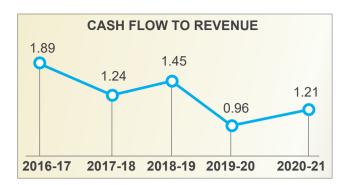


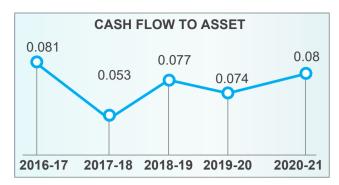


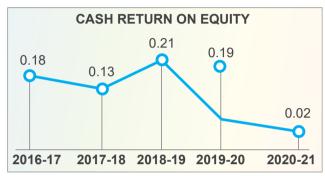


Valuation price help investors understanding how expensive or cheap a company's stock which is trading compared to its peer group in the market. Above valuation price indicators shown the positive trend and the price are not highly fluctuated, it means the company's market position in stable.

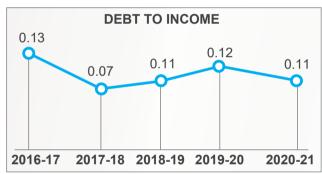
#### **CASH FLOW ANALYSIS**





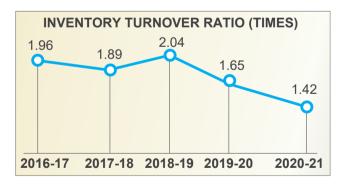






A cash flow analysis determines a company's working capital, the amount of money available to run the business operations and executed business transactions. The above cash flow analysis shows that the company has sufficient working capital to run day to day business operations.

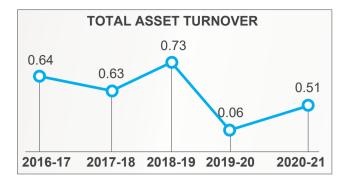
#### **ACTIVITY ANALYSIS**



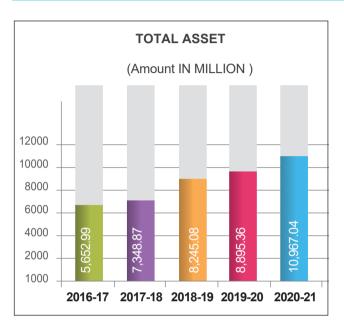


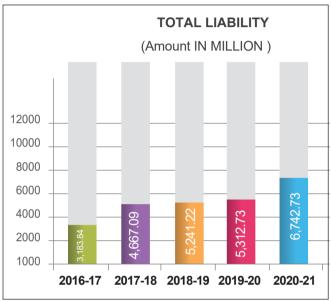


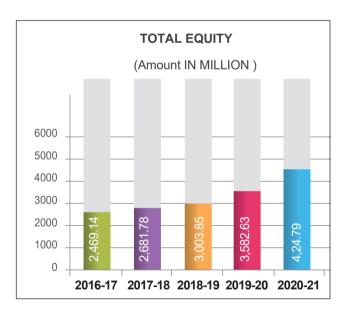


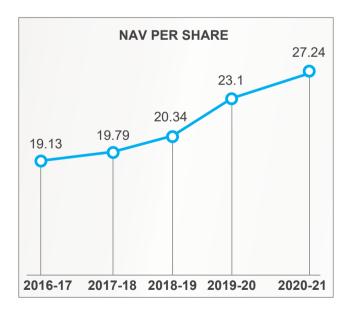


Activity ratios are financial analysis tools used to measure a business' ability to convert its assets into cash. Above indicators asserted that Paramount textile uses its resources enough to generating revenues and cash.









Total asset increase by 23.29% compared to FY-2020 maintaining an average growth of 18.13% over the last 5 years. It is result of company's relentless effort to increase customer's satisfaction. Totalliability of the company increase by 26.91% from the previous FY-2020 which is only 61.48% of the total asset. Total equity grew by 17.92% to stood 4,224.79 million as a result of increased retained earnings and holding gain reserve by 36.90% and 2,336.18% respectively. Net asset value per share rose by 17.00% to reach BDT 27.24

## STATUTORY REPORTING

## **Key pointers for the shareholders**

PTLs is very much concern about the stakeholders interest to the company including the potential investors. The following historical information will help our current and potential investors for their decision making:

## **Financial Calendar to the shareholders:**

Events of the Year	2020-21	2019-20
Financial Statements for the 1st Quarter	November 09, 2020	November 14, 2019
Financial Statements for the 2st Quarter	January 29, 2021	January 30, 2020
Financial Statements for the 3st Quarter	May 11, 2021	June 14, 2020
Annual Financial statement approved by the Board	October 28, 2021	October 28, 2020
Date of Record	November 18, 2021	November 18, 2020
Notice for the Annual General Meeting	November 25, 2021	November 15, 2020
Dispatching of Annual Report	December 01, 2021	November 26, 2020
Holding of AGM	December 18, 2021	December 12, 2020
Transfer of Dividend	Within January 16, 2022	January 10, 2021



#### INTEGRATED REPORTING

An integrated reporting is a concise communication about how an organization's strategy, governance, performance and prospects lead to the creation of value over the short, medium and long term. The main purpose of an integrated reporting is to improve the quality of information available to shareholders and other stakeholders on a company's real situation.

#### Scope and Boundary:

The integrated reporting covers the period From July 01, 2020 to June 30, 2021. We have referred to the guidelines of Integrated Reporting, issued by the Institute of Chartered Accountants of Bangladesh (ICAB) in the form of 'Integrated Reporting Checklist', which is in congruence with the integrated reporting framework prototype issued by the International Integrated Reporting Council (IIRC).

In elucidating the Company's operations and financial performance, we have extracted the financial information from the Audited Financial Statements for the year ended 2020-21 with relevant comparative information. The financial statements consistently comply with the requirements of:

- International Accounting Standards (IASs) and International Financial Reporting Standards (IFRSs)
- The Companies Act, 1994
- Securities and Exchange ordinance 1969
- Bangladesh Securities and Exchange Rules 1987
- Bangladesh Securities and Exchange Commission Act 1993
- Bangladesh Securities and Exchange Commission IPO Rules 2006
- Any other directives, orders and circulars issued by Bangladesh Securities and Exchange Commission
- Dhaka Stock Exchange (DSE) Listing Regulations, 2015, Chittagong Stock Exchange (CSE) Listing) Regulations, 2015
- The Income Tax Ordinance, 1984 and Finance Act 2018
- SRO's and other notification issued by National Board of Revenue (NBR)
- The Value Added Tax Act. 2012
- SRO's and other notification issued by National Board of Revenue (NBR)
- Any other applicable laws and regulation

We have extracted the disclosure of non-financial information from our day to day maintained robust MIS reports for the statement of financial position, unless otherwise stated that it has been extracted from a reliable source. Reflecting our integrated thinking, the report extends beyond financial reporting and includes non-financial performance, including opportunities and risks, which have a significant influence on our ability to create value along with the strategies adopted and stakeholder outcomes resulting from strategies.

Furthermore, there have not been any significant changes to the scope, boundary and reporting basis since the last reporting date as of June 30, 2021.

The Sustainability requirements, as elaborated separately in our Sustainability Report, adhere to the guidelines issued by the Global Reporting Initiative (GRI) Standard, UN Sustainability Development Goals (SDGs).

To report our Corporate Governance consistently comply with the requirements of:

- Corporate Governance Code No. BSEC/CMRRCD/2006-158/Admin/80 dated 3 June, 2018 issued by Bangladesh Securities and Exchange Commission (BSEC).
- The Companies Act, 1994
- Securities and Exchange ordinance 1969,
- Bangladesh Securities and Exchange Rules 1987,
- Dhaka Stock Exchange (DSE) Listing Regulations, 2015, Chittagong Stock Exchange (CSE) (Listing) Regulations, 2015
- Central depository Bangladesh Limited (CDBL) rules & regulations.

#### **External Assurance:**

The company has obtained external assurance to ensure the trustworthiness on the following reports in the respective period under consideration:

SL. No	Description of Report	External Assurance
01	Audited Financial Statements	M/S MABS & J Chartered Accountants
02	Corporate Governance	M/S Suraiya Parveen & Associates
03	Independent Scrutinizer	Islam Quazi Shafique & Co.
04	Tax Consultants	M/S Zaman & Associates
05	Credit Rating Agency	Alpha Credit Rating Limited

## **Comparability:**

All the information presented in this report is on the same basis as the 2020-21 report in terms of the entities covered, the measurement methods applied and time frames used. The information provided covers all material matters relating to business strategy, risk and areas of critical importance to our stakeholders. The structure of the report has been further developed as part of our continuous focus on improving communication to our stakeholders.

### Availability of the Annual Report:

The hard copy & soft copy of the Annual Report has been sent to all shareholders, prior to holding the Annual General Meeting, giving due period of notice. Moreover, for the benefit of all stakeholders, the report has been made available in the website: //www.Paramountgroupbd.com

## Responsibility over the Integrity of the Integrated Report:

I acknowledge the integrity of the disclosures contained in the Annual Report 2020-2021 which contained in the Integrated Report presented herewith which comprise the discussion and analysis, disclosures pertaining to stewardship, which should be read in conjunction with the audited financial statements and other reports given in the Financial Reports section of the Annual Report 2020-21. I affirm that the Annual Report 2020-21 presented herewith has been prepared in accordance with all applicable reporting frameworks.

Shakhawat Hossain

Managing Director



Paramount always believe in its manpower and we are the only one who has been appointing 100% Bangladeshi people to drive its stirring through maintaining world class quality. The Company recognizes that its employees are an integral part of the Company and the most important resources in the organization. They bring values, skills, diversity and expertise to PTL that make up the market leader in the textile sector of the country. It is also the dedication, knowledge and performance of the employees and excellence of the senior management team that consolidate its position as the market superior in the said field. Accordingly human resource development remains the center piece of its corporate policy. Therefore, the employees, who serve in the Company, are united in their common endeavor to contribute to the strength and growth of the Company.

As strategic initiatives include developing competencies, identifying and nurturing a strong pipeline of competent employees, continually engaging talent and helping employees an their career aspirations.

PTL always concern about the improvement of its existing employees as routine work and hiring the

most potential employees through its strong & efficient internal talent hunting team. The company has designed its management team a good blending of young and experienced people though ensuring their best efforts towards the business development of the company. Through this way the company has become one of the best employers in the textile sector of the country

#### **EMPLOYEES IN THE TEXTILE SECTOR OF THE COUNTRY**

PTL has been all sorts' facilities & benefits according to Bangladesh Labor Laws and as well as other Regulatory requirements. Among these we are focusing a few of them as below:

#### **EQUAL EMPLOYMENT OPPORTUNITY / GENDER DIVERSITY**

The Company will maintain a policy of nondiscrimination with all employees and applicants for employment. All aspects of employment within the Company will be governed on the basis of merit, competence and qualifications and will not be influenced in any manner by gender, religion, caste or region or physical disabilities. The company has been appointing a few physically disable people to live like a good citizen not to limited into circle.

#### **RECRUITMENT AND SELECTION**

PTL always try to recruit the best talent through its Recruitment and Selection Policy which has been framed with the view of recruiting and selecting people who have a strong desire to achieve the Company's vision, and who will assist us in achieving the business results.

#### TRAINING AND DEVELOPMENT

Training and Development activities help new employees learn how to perform their jobs and help existing employees to improve job performance and prepare for higher positions. The primary purpose of training and development in the Company is to assist its employees to improve their skills, knowledge and overall abilities in order to enhance both their personal growth and contribution to achieve of the Company's objectives. The company has given training both home and abroad.

The performance management process enables Appraisers to meet specific development objectives by:

- linking all Training and Development to performance objectives
- prioritizing Training and Development events in terms of business imperatives
- assessing the contribution made by Training & Development

Training and Development Manager will be held accountable to Head of HR for ensuring implementation and monitoring of all throughout the Company.

#### COMPENSATION AND BENEFITS

With a view to retain and motivate our employee talent and helping employees to achieve the maximum efficiency and productivity, it is essential that the terms and conditions of employment compare favorably with other companies. To maintain that situation, salary/wages and terms and conditions of employment are reviewed periodically and are matched with market forces. The company has designed its compensation and benefits through offering best packages in the industry

The company is very much conscious about employee's benefits. Our employees enjoy enormous benefits from the company. This initiatives have established a good reputation and brought its name and fame in home and abroad. We currently ensure the following benefits to its employee and few are also into consideration-

- The provident fund.
- Service Benefit
- Establishing fare price shop for providing Healty Food
- Continuous Training for the Skill development of the employees
- Earn leave, sick leave, casual leave and
- Night allowance
- Death Insurance
- Festival Bonus
- 24 hours medical facilities
- Housing facilities
- Napkins among the female workers
- Oral saline in summer season
- Winter dress

- Additional two festival leave
- Loan availment from provident fund
- Personal loan at distress time
- Treatment facilities among the helpless employees
- Child care facility for the workers
- Corporate Agreement with various
- company for confirmting extra benefits
- Corporate Agreement with various Hospital
- Cultural programs in Pohela Boishakh
- Ifter party and allowance
- Annual Picnic
- Inter Cricket/Football match

## PERFORMANCE MANAGEMENT

business goals, and finding ways to do this better than before. Managing performance is about getting the right job done now, and developing the individual to do a better job tomorrow.

Our business goals are achieved through the performance of all employees in the Company. Performance Management System is the means by which to get alignment of personal goals with business strategy, provide feedback for performance improvement and help identify and exploit the potential of our people. PTL designed the performance management of employees based on its set-forth policy. The Performance appraisal team evaluates the performance of its employees as periodic basis based on their daily activates.

#### EMPLOYEE SAFETY & PROTECTION INITIATIVES

The company is committed to managing a safe, secure and healthy working environment. Safety of the employees, customers, suppliers and local communities, and the protection of the physical environment in which PTL operates are the prime importance.

As safety is the highest priority, all protective measures have been taken to avoid all sorts' unexpected accidents as well as others in the workplace which are given below:

We are always very much concern about our employees. To ensure health and safety for the greater benefit of the workers we already took the following initiatives-

#### HEALTH AND SAFETY

#### FIRE DETECTION SYSTEM:

Addressable Fire Detection System has installed and monitored from fire detection room. All modern detectors are used like smoke detector, heat detector, multi detector, beam detector and aspiration smoke detector

#### FIRE FRIGHTENING EQUIPMENT:

Fire extinguishing equipped with ABC Dry powder, Carbon Di-Oxide and Foam Type are available in the factory. Besides these fire blanket, mask, fire beater, fire hook, fire buckets etc. makes the extinguishing system more effective.

#### FIRE HYDRANT SYSTEM:

150HP, 1000GPM Electrical pump, 1000 GPM diesel pump and 10 KW jockey pump ensure water during any unwanted fire incident and keeps the factory safe. Sprinkler also used at due places. Our water reservoir & natural sources like lake water supply huge amount of water through the pumps.

#### PUBLIC ADDRESS SYSTEM (PA SYSTEM):

Whole factory premises is under coverage of PA system which is controlled centrally.

#### **LIGHTENING PROTECTION SYSTEM (LPS):**

All Buildings at factory Premises are provided Lightening Protection System (LPS) for the safety of workers and machines. All LPS are Conventional type

#### PERSONAL PROTECTIVE EQUIPMENT:

Paramount Textile Limited provides all types of personal protective equipment such as fabrics masks, gas masks, surgical masks, wielding hand gloves, leather hand gloves, chemical hand gloves, safety shoe, helmets, ear plug, ear muff, gum boot, safety belt, protective eye glass etc. for the employees.

#### **EMPLOYEE RELATIONS**

With a view to preserving a positive work environment, the Company's employee relation policies emphasis open door practice in which employee have the right to deal directly with their Superior and other members of management regarding complaints or inequitable condition of employment.

#### **COMPLIANCE POLICY**

The company is committed to compliance with Bangladesh Labor Law, 2006 (amended in 2013) and the requirements given by the respective buyers.

To support the implementation of the Bangladesh labor law, the factory shall put into effect internal policies and control mechanisms to identify any potential noncompliance at an early stage and work towards remediation wherever required. This internal audit or compliance system should integrate the monitoring and implementation of compliance-related systems. This system must be supported by an internal compliance team, headed by the compliance Manager, officer and integrates the work of relevant HR, QA and other areas' staff within the factory. The company also generates and keeps records which demonstrate their legal and non-legal compliance.

#### **RECOGNITION AND AWARD**

PTL always recognize the comtribution of its employees. The company rewarded its employees based on their performance, integrity, Honesty, Inovation, obediency towards the organization etc. based on above the company recongnized the best employee and rewarded by monetary, non-monetary & oher intangible benefits with an objective to motivate. This reward and recognition is a continuous process.

PTL management organized Residential Program to share the ideas from young and experienced personnel for the sustaibale development of the company. The company honours its employees recognizing their long service within the company which dictates sound employer –employee bondage

#### **IMPROVEMENT ATTAINED**

- Employees are motivated to work willingly.
- Productivity has been increased significantly
- Become first choice of job seekers in textile inductry
- These initiatives have held the worker to do their job in an attentive and efficient manner.

## **RESPONSIBILITIES TOWARDS THE EMPLOYEES:**

PTL is committed to fostering a workplace that is safe and that is founded on fair employment practices and mutual respect. We believe in fair treatment and compensation of employees, recognizing and rewarding good performance, and offering opportunities for advancement through promotions and training. In particular, we will always strive for a work environment that:

- Values and embraces diversity and equal opportunities
- Prohibits all forms of harassment
- Prohibits the abuse of drugs and alcohol
- Ensures respect for the confidentiality of our employees' personal information
- Encourages caution, moderation and good judgment in the giving and receiving of gifts, favors and entertainment.

# **HUMAN CAPITAL**

Human capital is the economic value of the abilities and qualities of an employee that influence productivity. These qualities include higher education, technical or on-the-job training, health, and values such as punctuality. It is needed for companies to achieve goals, develop and remain innovative.

PTL consider its employees as capital that why the Company is to assist its employees to improve their skills, knowledge and overall abilities in order to enhance both their personal growth and contribution to achieve the vision, mission, goals & objectives of the organization

#### **HUMAN RESOURCE ACCOUNTING**

Human Resource Accounting is the process of assigning, budgeting, and reporting the cost of human resources incurred in an organization, including wages and salaries and training expenses. This process used to identifying and measuring data about human resource and communicating this information to the interested parties.

PTL considered following variables for Human Resource Accounting:

- Number of Employees
- **Employee Categories**
- **Employee Benefits**
- Performance Recognition
- Training and Development

#### **EMPLOYMENT TYPE:**

The company has designed its employees categories based on its business volumes and good industry practices. We stated total number of employees engaged in different categories as below:

Particulars	2020-2021	2019-2020
Senior Management	14	14
Mid-Level Management	82	49
Entry Level	3,890	3492
Total	3,986	3,555

#### **NEW EMPLOYMENT:**

Recruitment is a continuous process of a manufacturing company. For capacity enhancement of various unit and migration of employees, during the year the company has recruited the below mention employees:

Particulars	2020-2021	2019-2020
Head office	29	22
Factory	1,828	382
Total	1,857	404

#### **TOTAL EMPLOYEES:**

The company's total employees are mainly spread over head office to factory and we given the segregation as below:

#### TOTAL EMPLOYEE DISTRIBUTION

Particulars	2020-2021	2019-2020
Head office	214	205
Factory	3,772	3,350
Total	3,986	3,555

#### **EMPLOYEE TURNOVER:**

The employee turnover during the year are given below:

Particulars	2020-2021	2019-2020
Head office	16	25
Factory	1,644	323
Total	1,660	348

#### **EMPLOYEE TRAINING & DEVELOPMENT:**

PTL is very much concern about skill development of employees, that's why the company is trying to provide to employees the maximum number of training and development opportunities for their skill development through on the job and off the job training procedures:

Particulars	2020-21		2019	-20
	No. of participants	<b>Total Hours</b>	No. of participants	Total Hours
In house training	3,578	7,156	3,068	6,140
Training by other institute	280	840	333	1,332
Total	3,858	7,996	3,401	7,478

#### **GENDER POSITION OF EMPLOYEE:**

PTL always promote equal employment opportunity in respect of gender. The precise description is given below regarding the issue:

Particulars	eticulare 2020-21		2019-20	
Faiticulais	Male	Female	Male	Female
Head office	204	10	195	10
Factory	3,435	337	3,108	242
Total	3,639	347	3,303	252

#### OPERATING INCOME PER EMPLOYEE: In Million

Particulars	2020-21	2019-20
Operating Income	0.13	0.16
Per Employee	0.10	0.10

#### PROFIT BEFORE TAX PER EMPLOYEE: In Million

2020-21	2019-20
0.40	0.00
0.19	0.20
	<b>2020-21</b> 0.19





### **OPERATING COST PER EMPLOYEE: (In Million)**

Particulars	2020-21	2019-20
Operating cost	0.06	0.07
Per Employee	0.00	0.07

#### PROFIT AFTER TAX PER EMPLOYEE: In Million

Particulars	2020-21	2019-20
Profit after	0.47	0.40
Tax per Employee:	0.17	0.19



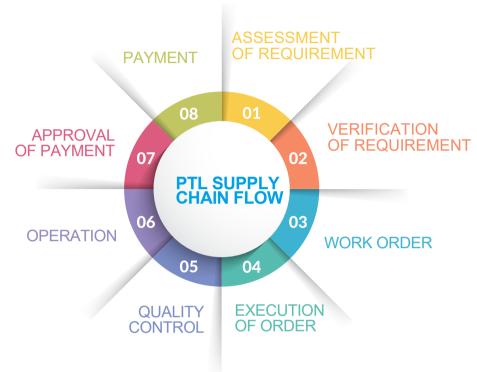


# **SUPPLY CHAIN MANAGEMENT**

Supply chain management is the handling of the entire production flow of a goods or service starting from the raw components all the way to delivering the final product to the consumer. It is create a network between a company and its suppliers to produce and distribute a specific product to the final buyer. The supply chain also represents the steps it takes to get the product or service from its original state to the customer.

### SUPPLY CHAIN PRACTICE IN PARAMOUNT TEXTILE LIMITED:


Supply chain Management is aimed to examining and managing supply chain network to cost savings, overall quality output & just in time service. PTL follow a standard work flow char for Supply Chain Management as follows:



#### PROCUREMENT PRACTICE

Procurement is the process of purchasing goods or services and is usually in reference to business spending. Procurement is most commonly associated with businesses because companies need to solicit services or purchase goods, usually on a relatively large scale. PTL has a procurement practice which is quided by the procurement manual and purchase practice must comply with procurement quideline. Policy and principle. Cash Purchase is highly discourage. For all kind of purchase, several quotations are obtained to ensure competitive cost. Procurement practices of PTL as follow:





We, paramount Textile are portraying all business activities, carried out in regular business to create value for stakeholders by a value chain mode in order to do this we have adopted porter's value chain analysis to examine all activities, the way in which value chain activities are performed, to see how they are connected and how these activities are affecting costs and profits.

# **Primary Business activities:**

#### 1. Inbound logistics

- Sourcing suppliers of high quality materials
- Strong relationship with suppliers and vendors
- Logistics and stock management
- Supply schedules are matched with production

#### 2. Operation

- Anticipating, identifying, developing and delivering fabric to meet the customer needs
- Automated & manual manufacturing process
- Compliance in every aspect and step of the production processes
- Quality control and inspection
- Order fulfillment on time
- Real time inventory and sales tracking system

#### 3. Outbound logistic

- Efficient dispatch and delivery system
- Inventory management
- On time delivery
- **Emergency shipment**

## 4. Sales and marketing

- Effective customer management system
- Efficient sales by skill and experiences employees
- Regular training of the sales team through sales training department
- Entering new and emerging markets
- Market research
- Branding and promotion of products

- Customer survey and seeking feedback
- Structured approach to understand to the requirement of customers

#### SUPPORT BUSINESS ACTIVITIES:

#### 1. Firm infrastructure

- The design of the building and factory is good and reflects modern concept
- Prevalence of good governance
- Practice of strong code of business conduct
- Improved communication between different department through the intranet
- Better accounting and financial management practices

### 2. Human resource management

- Offering healthy working environment
- Strong HR department to recruit, training and motivate employee
- Excellent corporate culture for team work and leadership development
- Competitive salary package and compensation benefits
- Ensuring employees health and safety issues

#### 3. Technology development

- Installation of machinery and equipment with advanced technologies
- IT department with required expertise
- Development of in-house customized software
- Efficient R&D departments continuously engaged with developing new product or upgrading existing one.

#### 4. Procurement

- Direct contract with vendors and suppliers
- · Good cross border relationship
- IT based procurement planning and inventory management system

Practice of strong code of business conduct.



# HOW WE CREATE VALUE USING SIX CAPITAL

#### 1. FINANCIAL CAPITAL

Paramount Textile is disciplined in the way we allocate our financial resources. It use cash generated from operations and investments as well as debt and equity financing to run the business and fund growth during the year.

Key Inputs	(Amount in Mil)	Outputs	(Amount in Mil)
Net Worth	4224.79	Revenue	5,020.71
Finance cost	214.43	Gross Profit	773.74
Short Term Debt	4,205.63	Net Profit after Tax	661.89
Market Capitalization	8,405.31	EPS	4.27
		Dividend	20% Cash for General Shareholders and 5% Stock for all <b>(recommend)</b>

## Challenge

- To continue production is the major challenge during the year due to Covid-19
- To collect order and ensure on time delivery
- To ensure raw materials for smooth production
- To arrange finance to facilitate all activities
- To ensure employees safety during covid-19

#### Responses

- Made strategic investments to continue production
- Try to on time delivery by strong team working
- Ensure employees' salaries, wages, bonus & other benefits etc. timely keep to keep them confidence towards his / her works.
- Forward contract to ensure raw materials round the clock
- Ensure all employees' vaccination and other medical facilities assistance etc.

#### 2. MANUFACTURING CAPITAL

Paramount Textile have invested in its' manufacturing capital manifest in its plant and equipment and land and buildings to produce high quality products for its end customers. These investments also help to manage the environmental footprint and assist us to comply with regulatory requirements.

Key Inputs (Amount in Mil)		Outputs
Property Plant and equipment	2,918.30	Around 95,000 sft pre-fabricated building area added to increase & enhance production capacity
Capital work in progress	1,066.34	Around 578,000 sft pacca building area work in progress for increasing production capacity

# Challenge

- Ensuring infrastructure sufficiency supports to align with growth ambitions
- Balancing costs and benefits of the Investments
- Rapid changes in technology and the timing of investments
- Ensure timely delivery of quality Product

#### Responses

- Made strategic investments
- Conducted regular cost benefit analysis
- Always maintain a good communication with the local and international consultants to be updated with best practices and technological changes.

#### 3. INTELLECTUAL CAPITAL

Paramount Textile always try to use latest technologies in production, updating all sorts of licenses & recommendations from its buyers & regulators, ensure smooth procedures & protocols that support us to get competitive advantage among its competitors. It always focus on quality products, innovation and improvement which reinforces the company to thrive for production efficiency and resource optimization which adhering operational excellence, continuous improvement and digitalization.

Key Inputs	Outputs
<ol> <li>Product and service formulations</li> <li>Branding initiatives</li> <li>Diversified Leadership team</li> <li>In house software development</li> <li>Process Innovation</li> <li>Knowledge sharing</li> </ol>	<ol> <li>Become a renowned textile         manufacturing company</li> <li>Achieve Customer Satisfaction</li> <li>Won stakeholders satisfaction</li> <li>Increase Profit margin &amp; company value</li> <li>Enhance Brand image in international Market</li> <li>New product launched</li> </ol>

#### 4. HUMAN CAPITAL

To grow and operate our business safely and efficiently, we require efficient, innovative and diverse officials with the right skills, capabilities and experience. Paramount Textile focus on being an inclusive organization, building and retaining critical skills and promoting a work culture that prioritizes safety, diversity, meritocracy and an overall wellbeing of the employees.

Key Inputs	Outputs
<ol> <li>Efficient and Productive young work force</li> <li>Low turnover on senior/middle management</li> <li>Implemented Health and Safety measures</li> <li>Ensure Compensation &amp; benefits</li> <li>Promoting training &amp; continuous skill development</li> </ol>	Increase productivity     Decrease employee turnover     Increase employees skill and knowledge     Enhance employee job satisfaction towards his/her job as well as organization.

#### 5. SOCIAL AND RELATIONSHIP CAPITAL

To create a supporting and enabling environment for our operations and investments, Paramount Textile integrate the needs of societies into business and deliver on our commitments to engage with and assist the grassroots. The company actively engage with stakeholders in building long-term, transparent and trust-based relationships to achieve the values-based growth strategy.

Key Inputs	Outputs
Engaging with various CSR and Welfare activities round the year for the betterment of society as well Company employees in different social and environmental crisis.	Enhancing company's Brand images towards its customers & Stakeholders as a whole

### 6. NATURAL CAPITAL

**Key Innuts** 

Our natural Capital encompasses the ecosystems and natural resources that are affected by our business. We understand that we cannot escape for our responsibility towards the environment. So in every step of our production process Paramount Textile closely monitor the environment impact and effectively mitigate any risks that arise thereon.

	Key Inputs		Outputs
1.	Used natural Gas	1.	Reduce the use of natural resource &
2.	We setting up "Biological ETP & WTP		power
3.	Setting up "Caustic Recovery Plant (CRP)"	2.	Controlled Carbon Footprint
	in our factory	3.	Increase the awareness about the
4.	We have a 15,10,500 cubic litter capacity "		necessity environment towards its
	Water Reservoir" where we reserve Rain		stakeholders
	Water.	4.	Strong advocate to save the mother
5.	We use "Cogenerated Exhaust Gas" in our		earth.
	Chiller & Boiler	5.	Established strong brand images among
6.	We reuse almost 80% of our produced stem		the clientele group
	Condense	6.	Getting competitive advantages in
7.	We reuse Cool Down used water during our		products and prices of products.
	production machineries.		
8.	We do Heat Recovery by using latest		
	technologies machineries in our production		
	process		
9.	We use our basic Raw Materials like Yarns		
	viz organic, Ecobera, Supima, BCI, post		
	recycle cotton etc and for Dyes & Chemical		
	we use "Blue Sign" certified Dyes & chemicals		
10.	We already setting-up "25 KW Solar Panel"		
	in our factory and also used Energy Savings		
	LED light		
	We use "Transparent Sheet"		
	Adopting green office guidelines.		
13.	Encourage E- communication over paper		
	correspondence		
	Reduction of chemical consumption		
15.	Tree plantation		

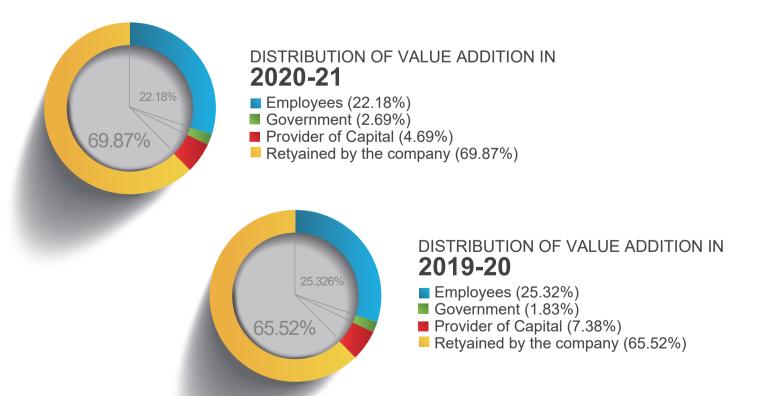
# **VALUE ADDED STATEMENT**

Value Added Statement is a financial statement that depicts wealth created by an organization and how is that wealth distributed among various stakeholders.

Value added is the wealth created by PTL through export business

Particulars	2020-2021	2019-2020
Value added:		
Operating revenue	5,020,706,859	5,153,734,276
Less: Cost of raw materials	(2,020,987,978)	(2,599,628,443)
Add: Other income	62,543,037	13,864,058
Add: Income From associate company	372,891,945	367,730,561
Value added	3,435,153,863	2,935,700,452
Distribution of value addition:		
Employees	778,349,092	741,605,337
Salaries wages and other benefits	776,837,662	740,145,493
Contribution to workers profit participation & welfare fund	1,511,430	1,459,844
Government:	92,191,984	53,770,663
Corporate Tax and others	92,191,984	53,770,663
Shareholders:	160,349,586	216,799,730
Dividend	160,349,586	216,799,730
Retained the Company:	2,404,263,201	1,923,524,722
Depreciation & Amortization	543,517,432	564,316,805
Retain Earning	1,860,745,769	1,359,207,917

Number of Employees = 3986 Value added per employee = Tk. 861,805





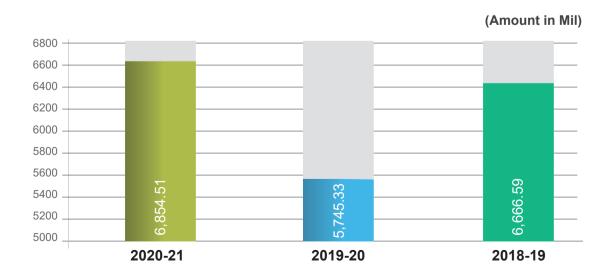
# MARKET VALUE ADDED (MVA) STATEMENT

Market value added (MVA) statement reflect the company's external performance evaluated by the market through the share price of the company. Market value added means the difference between the Market Value of a company and the amount investors contributed to it. Higher Market value added are attractive and a good indication for company and it shows that the company created substantial wealth for its shareholder.

MVA= Market Value of the company- Book Value of the company The MVA of Paramount Textile Limited hence resulted as below

Particulars	2020-2021	2019-2020
Market Price Per Share	54.20	48.90
Number of Share	155,079,555	147,694,814
Market Value of the Company	8,405,311,881	7,222,276,405
Book Value of the Company	1,550,795,550	1,476,948,140
Market Value Added	6,854,516,331	5,745,328,265

# MARKET VALUE ADDED



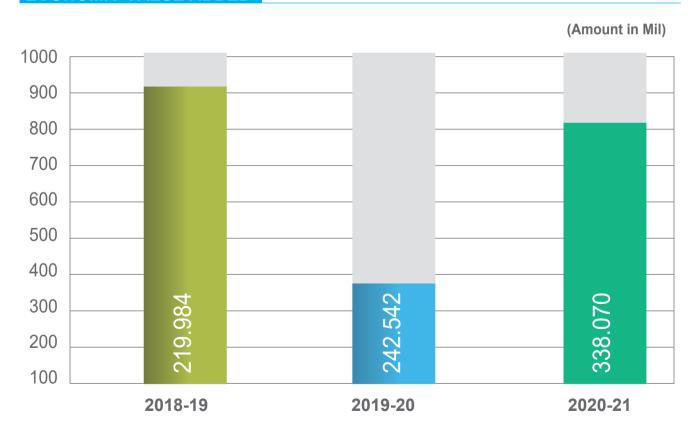
# **ECONOMIC VALUE ADDED STATEMENT**

Economic value added (EVA) is a measure of a company's financial performance based on the residual wealth calculated by deducting its cost of capital from its operating profit, adjusted for taxes on a cash basis. EVA can also be referred to as economic profit, as it attempts to capture the true economic profit of a company.

MVA= Market Value of the company- Book Value of the company The MVA of Paramount Textile Limited hence resulted as below

Particulars	2020-2021	2019-2020
Net Operating profit	754,079,422	712,585,536
Provision for taxes	(92,191,984)	(53,770,664)
Net Operating Profit after tax	661,887,438	658,814,782
Capital employed	6,761,415,729	5,289,361,888
Cost of equity	7.9%	7.87%
Changes for capital	534,151,843	416,272,780
Economic Value Added	127,735,595	242,542,002

# **ECONOMIC VALUE ADDED**

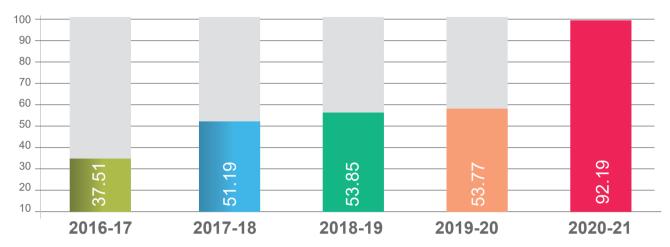


# CONTRIBUTION TO THE ECONOMY OF BANGLADESH

Paramount Textile Limited aspires to be one of the major contributors to the economy of Bangladesh through its contribution to the national exchequer as well as through creation of employment (both direct and indirect).

In FY 2020-21 Paramount Textile contributed to the Nation Exchequer of the company was 92.19 million as corporate income tax. Also Taka 108.82 million was collected and deposited to the government exchequer as withholding Tax, VAT, other duties.





# STAKEHOLDERS ANALYSIS

A stakeholder is a party that has an interest in a company and can either affect or be affected by the business' operations and performance. An entity's stakeholders can be both internal and external to the organization. Key stakeholders of PTLs as follows:

#### Internal:

- · Shareholders/ Investors
- Employees

#### External:

- Customer
- Suppliers
- Regulatory bodies &
   Government
- Business partners
- Banks
- Insurance companies
- Society etc

# **ENGAGEMENT WITH STAKEHOLDERS**

Stakeholders	Key Concerns	Engagement mode	Frequency	
	Sustainable growth	Company website, Annual report	Continuous process, Annually	
	Financial Performance	Annual report, financial statement	Quarterly, half yearly, yearly	
	Corporate governance	Annual Report	Annually	
	Risk Management	Annual Report	Annually	
	Business expansion plan	Board Meeting	As per requirement	
Shareholders / Investors	Relationship	Meeting, Mails, telephone conversation	As per requirement	
	Company information	Website of PTL, Annual Report	Continuous process, Annually	

Stakeholders	Key Concerns	Engagement mode	Frequency
	Work life Balance	Awareness mail, Monitoring	As per requirement
	Diversity and career progression	Different Engagement program	As per requirement
Employees	Performance evaluation and rewards	Letter, arranging program	Annually
Limpleyees	Recruitment and retention	Exams, interview, training programs, financial and non-financial benefits	As per requirement
	HR information	iHRM	Continuous
	Quality service	Sales Manager	Continuous
Customers	Privacy and information security	Mails, SMS, Newsletter	As per requirement
	Dispute resolution	Direct customer feedback	On a regular basis
	Product information	Brochures, Website	Continuous
	Relationship with customer	Mail, telephone, physical visit	On a regular basis
	Compliance with regulations	Submission of returns and report	within the prescribed deadline
Regulatory bodies and	Awareness and Knowledge	Training and workshop	As per requirement
Government	Communication	Telephone, Email, physical visits	On a regular basis
	Addressing of key issue	Meeting and discussion with senior management.	As per requirement
Business	Relationship with Suppliers	Meeting, Telephone/mail/letter, periodic visits	On a regular basis
Partners	Networking	Regular Communication, Visits	On a regular basis
	Future Business opportunities	Meetings, on site visits	As per requirement
	Ethics and Code of conduct	Website, Annual report	Annually
Society	Sustainability initiatives	Website, Annual report	Annually
	Community investment	Website, Annual report	Annually



Businessmen and entrepreneurs often turn towards business analysis tools for aiding them in making suitable decisions for their firm. Before any business venture, the business owners often remain doubtful regarding its outcome and how it would be received. Pestle (Political, Economic, Social, Technological, Legal and Environmental ) analysis is adopted for determining an answer to these questions and used for business and strategic planning, marketing, planning, organizational change, business and product development and research reports.

- Political Analysis include government rules and regulations, Political instability (hartal, strikes)
  and Export, import policy. Political condition of our country has been quite stable during the last
  few year and we neither faced any big troubles while carrying our regular business activities nor
  were any government rules and regulations against us.
- Economic Analysis include Exchange rate and interest rate fluctuations, global economic crisis, and fluctuation in GDP growth rate due to pandemic situation. Bangladesh has emerged as one of the fastest growing countries of the world in terms of achieving high Gross Domestic Product. Currently, the country has been recognized as developing country from LDC grade. Standards of living have been improving in recent years which are visible in the economic growth of the country. Paramount Textile Limited aspires to be one of the major contributors to the economy of Bangladesh through its contribution to the national exchequer and at the same time by delivering stable shareholders return. There are more than 15,000 people directly and indirectly involved with the operation of paramount Textile and the company is committed to provide maximum possible living standards for its stakeholders.
- Social Analysis being a responsible company, we have taken numerous CSR & welfare initiatives for the betterment of the society beyond commercial boundaries. Internally we continued to adopt sound human resource practices to nurture our valued staffs.
- Environmental Analysis with rising global awareness on the negative impact of climate change, Paramount Textile regularly conducts plantation activities across the country for reduction of carbon footprint and use energy efficient technology, machineries, establishing Biological ETP, solar energy, LED Certified establishments among others to reduce carbon emissions. We believe that any business has corporate social responsibility in helping the society to achieve the necessary sustainable balance of economic growth, environmental protection and social progress.
- Legal Analysis Paramount Textile is being regulated by the Companies Act 1994. As a public limited company we also follow the Rules, Regulations of Stock Exchanges, Bangladesh Securities and Exchange Commission (BSEC), RJSC, CDBL etc. as well as any other applicable laws as much required.



# SWOT ANALYSIS



# **Our Strengths**

- Environment friendly State-of-the-Art Machineries
- Skilled & Dedicated Management Team
- Best quality Products
- Competitive price
- On-time delivery
- Innovation and continuous development
- Strong relationship with Stakeholders & Regulators
- Strong linkage with Suppliers and Customers
- Strong Organizational Culture
- Good reputation of the sponsors/Directors in the country along with abroad.
- Sufficient financial ability of the Company

#### **Our Weakness**

- Lack of automation in whole production process
- Lack of skilled manpower in entry level
- Enhance production capacity for fancy products

#### **Our Opportunity**

- Geographical location of the country
- Involving Foreign Direct Investment
- New opportunities to expansion of Business
- Various Stipules package of Government

#### **Our Threats**

- Scarcity of Gas & other Utilities
- Uneven price competition for China & USA Trade War
- Unusual price hike of Raw Materials
- International Supply Chain threat due to Covid-19
- Narrowing price margin due to Raw Materials price hike
- Exuberate Buyers restrictions on business
- Complexity of Government Rules and Regulation
- Political Unrest/Turmoil

# SUSTAINABILITY REPORTING

# CONGRATULATION

# "JEWEL IN THE CROWN OF THE DAY" AT THAT EVENT



Congratulation to the honorable Prime Minister of Bangladesh Sheikh Hasina, a visionary leader and brave daughter of Father of the Nation Bangabandhu Sheikh Mujibur Rahman for taking the country to a unique height on the world map by received the prestigious 'Sustainable Development Goal (SDG) Progress Award' organized by Sustainable Development Solutions Network (SDSN) and several other organizations. The award was given to the prime minister as part of the 9th Annual International Conference on Sustainable Development in New York on Monday the 20 September 2021 for Bangladesh's steady course in responding to the universal call to action to end poverty, protect the planet and ensure peace and prosperity for all. We all believe that nothing is come automatically. For every achievement need a proper plan that did our brave PM. However five years back our legendary PM had taken various initiative and set up some goal's like to become Middle-Income country by the year 2021 which is already achieved, living no one behind of the country and become developed country by the year 2041. In the time of Covid-19 pandemic government announce various stimulus package for remaining stable economic growth of the country.

# CONTRIBUTION TO THE SUSTAINABLE DEVELOPMENT GOALS

In 2015 United Nations adopted 17 agenda for Sustainable Development Goals (SDGs), in the world for ending poverty, reduce Inequality and build more peaceful, prosperous societies by 2030. Paramount Textile actively emitted to contributing to achieve the SGDs and accordingly we have identify some goals based on the evaluation of impacts of our business operation on SDGs across the entire value creation model. How we contributing towards achievement of SDGs are illustrated below:

In 2015 United Nations adopted 17 agenda for Sustainable Development Goals (SDGs), in the world for ending poverty, reduce Inequality and build more peaceful, prosperous societies by 2030. Paramount Textile actively emitted to contributing to achieve the SGDs and accordingly we have identify some goals based on the evaluation of impacts of our business operation on SDGs across the entire value creation model. How we contributing towards achievement of SDGs are illustrated below



- Directly and indirectly more than 15,000 people involve with Paramount Textile Limited over all activities.
- Creating new Job opportunity in every year through expansion of business.
- Facilitated disable person for employment



- Relief to distressed people during covid-19 pandemic as well as round the year.
- Distributed relief/food assistance among the distress families across the country.



- Conducted health awareness program
- For ensuring medical service of all employees we established Clinic & Diagnostics Center & Medical College & Hospital.
- Medicine Support to the employees, Staffs & workers
- 24/7 doctors support
- Provided face masks, hand wash & hand sanitizer for every employees and staffs



- Established various educational institutions & donate as regular basis for promoting education to all.
- Supporting the children of deceased employees to complete their studies
- Established training facilities for employees, Staffs & workers
- Provide scholarship to poor student
- Establishing Medical college and Hospital



- To reduce gender Inequality Company always refer female employees on work.
- Supporting the women community for their economic freedom.



- Installed new technology for reduced water usage
- Liquid and solid waste management
- Reuse waste management system
- 15,10,500 cubic litter capacity "water Reservoir" where we reserve Rain water





- · Cultivation of productive workplace
- · Continuous employee training and development



- Innovation of new products
- Establishment of new new Goal 10: Reduced inequalities
- Equal treatment of employees regardless of religion, gender, age, race and ethnicity



- To reduce gender Inequality Company always refer female employees on work.
- Supporting the women community for their economic freedom.



Under consideration



Under consideration



- · Setting up Biological ETP & WTP in our factory
- Setting up Caustic Recovery Plant



Under consideration



· Maximum use of waste and effluent before discharging to the environment



· Under consideration



• Under consideration



# SUSTAINABILITY REPORTING

# SUSTAINABLE BUSINESS FOR A SUSTAINABLE WORLD



sustainability issues, enabling them to be more transparent about the risks and opportunities they face. We made our sustainability report on economy, environment, Product, Good Employee practice and social impacts caused by everyday activities of our organization. Our sustainability report presents the organization's values and governance model, and demonstrates the link between its strategy and its commitment to a sustainable world.

Sustainability reporting can help us to measure, understand and communicate economic, environmental, social and governance performance, and based on these we set goals, and manage change more effectively.

#### SUSTAINABILITY REPORTING GUIDELINES

Paramount Textile Ltd.'s sustainability reporting has been prepared on the basis of guidelines from the Global Reporting Initiative (GRI). It aims to provide only disclosures and indicators that are material to the business about the economy, Product, environmental, Good Employees Practice and social impacts that really matter.

**ENVIRONMENT** OCIAL **ECONOMY** PRODUCT GOOD EMPLOYEE PRACTICE

#### **ENVIRONMENT**

#### **WATER:**

Continuously tracks the water consumption by using water flow meter in the factory as well as reduce the consumption through cooling water recycling, re-using hot water of boiler etc.

#### **WASTAGE WATER:**

- i. We have biological ETP having capacity 4800m3/day installed by Italian Brand.
- ii. This is an environmental friendly and conventional solid growth process having about 95% reduction capacity of inlet pollution load with cheaper operating cost nearly 8-11 BDT / m3.

ETP outlet parameters are well-controlled meeting the DoE, BSR as well as all buyers' requirements tested by in house lab as well as third party.



#### **CHEMICAL MANAGEMENT**

According to ZDHC guideline we are implementing the Chemical management from purchase to final disposal.

- i. Chemical Management Policy, Principle & different procedures to implement CMP.
- ii. Chemical Inventory, keeping and displaying SDS.
- iii. Purchasing ZDHC, MRSL Compliant Dyes and Chemicals.
- iv. Monitoring and Controlling ZDHC, MRSL and RSL.
- v. Conducting the Waste Water Test of ZDHC as well as Detox by third party.
- vi. Taking action plan to phase out if any detection of ZDHC.
- vii. Safe handling and Storing plan.
- viii. Chemical Risk Assessment & phase out.
- xi. Conducting training about Chemical Management Plan including chemical safe handling and storing, Proper PPE use, RSL, MRSL etc.

#### **ENERGY SAVINGS:**

Our initiatives which we taken to save mother earth by saving energy-

- i. Currently we are using 20 KW solar powers reducing the use of non-renewable fuels.
- ii. Exhaust Gas boiler with capacity of 2 Ton using the Exhaust Gas of Generator and saving 140 m3/h of gas. Besides it helps to reduce the amount of hear discharge to the environment.
- iii. Inverter run Air Compressors increase the efficiency of the machine and reduce the consumption of electricity. Total 250 KW/h electrical energy is saving from these compressors.
- iv. Old Florescent Lights which are less efficient are replaced with Energy saving and ecofriendly LED Lights that save 130 KW/h electrical energy
- v. Using transparent sheets in production floor to get sun light at day time. It is saving 50 KW/h electrical energy.
- vi. 80 KW/h electrical energy is saving from 01Sizing Machine, 01 Warping Machine & 34 Air Jet Loom by using inverter controlled IE2 motors.
- vii. Total 88 numbers of Picanol rapier machines save 135 KW/h energy as it does not need any compressed air.
- viii. Heat recovery system in Bleaching, Mercerizing & Pad Steam machines are saving 12 tons steam per day.
- ix. Economizers are used at boilers and it save 72 m3 gas per hour.
- x. A 300 RT Hot water Chiller is running with the Generator Engine Jacket water which saves 257 m3/h of Natural Gas.
- xi. Upcoming Project: Exhaust Gas boiler with capacity of 4.2 Ton using the Exhaust Gas of Generator and saving 243 m3/h of Natural gas. Besides it will help to reduce the amount of heat discharge to t the environment.

#### **CARBON EMISSION**

PTL is very much concern about the reduction & control of carbon emission to the environment. To achieve this target the company has been trying to use all modern machineries in process and adopted a lot process in production to minimize carbon emission.



# **WASTE MANAGEMENT**

#### **LIQUID WASTE:**

Liquid waste are collected through industrial drainage system network spread below each production floor, production room and through RCC piping network which is directly connected to ETP through pipeline. After final treatment of waste water with the help of ETP, the company complies with waste water characteristics guideline of Bangladesh environmental regulation, as well as different buyer requirement. Every day routine test is carried out to ensure compliance with the waste water regulations

#### **SOLID WASTE:**

Solid waste are collected and stored in a separate place every day after production. Solid wastes like cartoons, bags etc. which are not directly in contract with products are first shredded into small pieces with the help of shredding machine and then the wastage sold to third party for recycling. All wastages in factory ambience are tracked and monitored regularly by inventory Non-hazardous and hazardous are given to government authorized waste collectors for proper disposal

#### **ENVIRONMENTAL CERTIFICATIONS**

As a recognition of our work we have already certified from the below mention body corporate:

- I. Environmental Clearance
- II. Oeko-Tex Standard
- III. Global Organic Textile Standard (GOTS)
- IV. Organic Content Standard (OCS), Standard 100.
- V. ISŎ 14001-2015
- VI. Higg Index
- VII. Global Recycle Standard (GRS)

#### SOCIAL

#### PROMOTING EDUCATION

PTL always trying to ensure "Education for all" among all of its employee's children and neighbors. That's why the company has been made a Building at nearby school & also made Mosque, Mandir for enhancing religious sprits

#### **FAIRNESS IN WORKPLACE**

PTL has been nursing to ensure safe and sound working place to all. It has already ensure all modern amenities in working place and always adheres to adopt all sorts of new system in work place.

#### **EQUAL JOB OPPORTUNITY**

PTL has been nursing to ensure safe and sound working place to all. It has already ensure all modern amenities in working place and always adheres to adopt all sorts of new system in work place.



#### **HEALTH & HYGIENE**

PTL has been maintaining health & hygiene issue since the inception of the organization. It's already available all sorts of modern health and hygiene materials to ensure the issues in every aspect of the company.

#### **SAFETY**

Safety is the prima facie concern of PTL. To ensure safety for all the company has already installed & available all sorts of safety instruments within the company.

#### TREATMENT FOR ALL

PTL has been setting up a medical unit within factory premises through which the company has ensured treatment for all during their work and also provide free medicine as well. Specialist doctors, nurses are always available and ensure 24/7 medical consultancy services through GP Tonic etc. & doctors presence physically.

#### **FAIR PRICE SHOP**

PTL has established a fair price shop into the factory premises for its employees through which the company provide safe food at lower price among all which save the addition time for shopping into the market and give more time in family life.

#### **PRODUCT**

PTL always concern about its products which the company produces to its customers. To ensure quality the company has been using below mention among others:

- Organic Cotton
- BCI standards cotton
- Supima etc among others
- Core Spun yarn
- Linen Yarn
- Viscous Yarn
- Tencel Yarn

- Contamination free yarn
- Tinsel Yarn
- CMIA Yarn
- Indigo Yarn
- Mélange Yarn
- Lurex Yarn

Following table showing PTL contribution in the national economy in terms of Export business, Tax, VAT, Dividend & Employment generation.

#### **GOOD EMPLOYMENT PRACTICES**

PTL considers its human resources as its assets. Therefore it is committed to offering competitive compensation, benefits, training and development, congenial working environment to bring dynamism and growth in business. Our Human Resource Strategy is designed to attract, retain and motivate the best people in many ways:

- Merit based Recruitment
- Fair Remuneration Policy
- Positive Working Environment
- Recognize Reward and Reinforce the right behavior
- **Training and Development**
- Equal employment opportunities
- Zero tolerance policy on sexual harassment

We believe this approach attracts new talent, retains valuable employee and underlines the reputation of the company as a good employer.



# CREDIT RATING REPORT

# **AlphaRating**

09 September, 2021

Managing Director
Paramount Textile Limited
Chaklader House (Level-2, 5, 6, 7), house # 22, Road# 113/A, Gulshan-2,
Dhaka-1212

**Subject: Credit Rating of Paramount Textile Limited** 

Dear Sir,

We are Pleased to inform you that Alpha Credit Rating Limited (Alpha Rating) has assigned the following rating to Paramount Textile Limited.

Date of Declaration	Valid Till	Rating Action	Long Term Rating	Short Term Rating	Outlook
09 September, 2021	08 September, 2022	Surveillance	AA	ST-1	Stable

The Short-term and Long-term rating is valid up to the earlier of 08 September, 2022 or the limit expiry date of respective credit facility. The rating may be changed or revised prior to expiry, if warranted by extraordinary circumstances in the management, operations and/or performance of the entity rated.

We, Alpha Credit Rating Limited, while assigning this rating to Paramount Textile Limited, hereby solemnly declare that:

- (i) We, Alpha Credit Rating Limited as well as the analysts of the rating have examined prepared, finalized and issued this report without compromising with the matters of our conflictof interest, if there be any; and
- (ii) We have complied with all the requirements, policy and procedures of these rules as prescribed by the Bangladesh Securities and Exchange Commission is respect of this rating.

We hope the rating will serve the intended purpose of your organization.

With kind regards,

Minul Islam Chowdhury, FCCA

**Chief Operating Officer** 

This letter forms an integral part of the credit rating report



# **CSR & WELFARE ACTIVITIES**

# **Corporate Social Responsibility:**

CSR is an evolving business practice that incorporates sustainable development by delivering economic, social and environmental benefits for all stakeholders. PTL, s Corporate Responsibility initiative are firmly based on three key pillars of our society, economy and environment and we are responsible for our impact on society, economy and environment. Our corporate social responsibility is about addressing the needs of all the stakeholders in a way that advances our business and makes a positive and meaningful contribution to the society.









We endeavor to achieve our objectives in the area of corporate social responsibility in the following manner:

- Minimizing the environmental impact of our operations
- Supporting charitable ventures, relief operations and environment protection.
- Coming to the aid of the poor and the needy people of the society.
- Maintaining high compliance standard in regard to all relevant laws and regulations of all regulatory bodies.
- Supporting art, education, sports, culture, health-care etc.
- Supporting development of the women community.
- Offering competitive pay package and career path to the employees and creating a congenial workplace.
- Enhancing shareholder value by optimizing financial performance at a competitive cost.
- Implementing policies rendering people responsible and accountable
- Continuously improving our CSR performance
- Donating various Govt. recognized organization
- Employment to disable person
- Contributing various social organization like Anjuman Mofidul Islam etc.

Paramount Textile Limited has contributing a good amount in CSR & Welfare activities during the financial year for the betterment of its employee's and society:

Particulars	2020-21	2019-20
Amount of CSR and Welfare activities	2,715,450	2,469,833












Environment is a sole factor for the existence of life on the earth. Without it, no existence of life on earth but there is a drastic environment change due to global warming, excessive pollution, Industrialization etc. Regardless this PTL very much concern about sustainable environment and always committed to a clean environment. We always follow the rules of "Reduce, Reuse & Reprocess strategy" in our business policy.

Green initiative help to reduce air pollution and environmental toxins by using alternative energy sources and avoiding the burning of fossil fuels, recycling and reducing waste and driving more efficiently. As a part of green initiative PTL took following initiatives for sustainable environment.




As part of sustainable environment and green initiatives PTL takes following measure:

- We setting up "Biological ETP & WTP" in our factory, upon recycling the sludge from this we use it as Fertilizer & also used the treated water in Gardening.
- We setting up "Caustic Recovery Plant (CRP)" in our factory through which we recycle & reuse Caustic which reduce environmental pollution and as well minimize the PH level in water.

- We have a 15,10,500 cubic litter capacity "Water Reservoir" where we reserve Rain Water. During technical complexities / urgencies we use these water in our Fire Hydrant as well as our Production process. Moreover in case of emergency we help closely located factory during their distress situation.
- We use "Cogenerated Exhaust Gas" in our Chiller & Boiler through which we save 9,888 Cubic feet gas hourly which save the mother earth and reduce the carbon emissions.
- We reuse almost 80% of our produced stem Condense which save a substantial quantity of Gas in production process.
- We reuse Cool Down used water during our production machineries. Through which it is reducing the load to ground water which also save electricity consumption in production.
- We do Heat Recovery by using latest technologies machineries in our production process which save substantial amount of Heat and safe environment.
- We use our basic Raw Materials like Yarns viz organic, Ecobera, Supima, BCI, post recycle cotton etc and for Dyes & Chemical we use "Blue Sign" certified Dyes & chemicals which are environment friendly and safe for mother earth. For that reason, the slugs of our ETP & WTP are not harmful to environment.
- We already setting-up "25 KW Solar Panel" in our factory and also used Energy Savings LED light in all over the factory which reduce & save substantial amount of Electricity.
- We use "Transparent Sheet" in our establishments through which we save huge amount of Electricity and reduce carbon emissions.
- We use fabrics, paper in our packaging stages and restricted poly into factory.
- Adopting green office guidelines.
- Encourage E- communication over paper correspondence
- Reduction of chemical consumption
- Tree plantation
- Conduct Public awareness program.
- Conducting our business in harmony with the environment etc.

# Future plan:

- **Business Automation**
- Paperless office
- Converting all establishment as LEED Certified Building
- Setting up energy savings machineries etc.





# **DIRECTORS' REPORT**

Dear Shareholders,

Assalamualaikum

On behalf of the Board of Directors and on my own behalf I warmly welcome all of you to the 15<sup>th</sup> Annual General Meeting of your company. The Board of Directors is pleased to take the opportunity to present you the Directors Report for the year ended 30 June 2021 according to section 184 of the Companies Act, 1994, Rule 12 (and the schedule there under) of the Securities and Exchange Rules,1987, BSEC Order No. BSEC/CMRRCD/2006-158/207/Admin/80 dated June 03, 2018 and IAS-1 codes as adopted by the Institute of Chartered Accountants of Bangladesh in the following paragraphs:

#### **BANGLADESH ECONOMY:**

The unprecedented Covid-19 pandemic has largely unsettled global trade, business and education and Bangladesh has been equally affected by this contagion. It is significantly affecting the Bangladesh economy which includes the export sector, remittances, domestic industries and services, livestock and fisheries, and small and medium enterprises. This ongoing crisis also has far reaching effect on the economic condition of the country's poor people and will lead to a significant jump in Bangladesh's poverty rate and Bangladesh's progress in poverty reduction over the past decades could be severely affected.

However, it is the positive sign that in the midst of this Corona pandemic, the country's Gross Domestic Product (GDP) increased a relatively healthy to 6.1 percent and the country's per capita income reaching \$2,227. The GDP growth that the country saw the last time was in FY 2001-02, which was 4.36 percent, according to data from the BBS. GDP growth was 5.24 percent in FY-20, 8.13 percent in FY-19, 7.86 percent in FY-18 and 7.28 percent in FY-17. The country's remittance earnings hit record \$24.78 billion in the just concluded fiscal year 2020-21 with the country's foreign reserve exceeding \$46 billion. The inflow of remittance in FY-2021 is 36.07 per cent or \$6.57 billion higher than the \$18.21 billion remittance received in the previous fiscal year. This rate of savings is also the highest in history.

#### **TEXTILE INDUSTRY SCENARIO:**

Industrialization is a major reason for the economic development of a country. It plays a significant role in transforming the monetary structure of developing nations. Textile industry of Bangladesh is more than 500 years old. It is one of the oldest and most successful industries with its rich history. Moreover today the developed countries are hugely dependent on the developing nations for textile and garment manufacturing. At present, Bangladesh ranks second in the world as the largest apparel producers with a \$50 billion business in which 81% is earned by exporting goods.

There are three fundamental factors which have boosted the growth of textile in Bangladesh. The country has plenty of resources, opportunities, and beneficial government policies. In Bangladesh large number of labor workers can be found. Also, natural gas and cost of energy is cheap. With huge population, labor is abundant, and Bangladesh has an advantage in producing labor intensive products.

The main reason for the development of the textile industry in Bangladesh is the hardworking labor force. They put in more working hours to complete the target. Therefore, in recent times the per capita income of the country and the standards of living of the people have improved. Secondly, the country acquired an advantageous opportunity to trade with America and the European countries in readymade garments segment.

These opportunities were supported by the government policies which sustained the growth of textile in Bangladesh. The liberal government policies promoted investments from foreign countries. The garment industry of Bangladesh is renowned and holds a major place in the world market today. The textile industry of the country has specialized textile goods, knitwear, and woven apparels. These products top in grabbing the export income for the country.

The new textile policies which have been introduced almost have no tariffs for the spinning sector. However, the imported yarns and materials have high tax rates so as to encourage the use of local fabrics and yarn production. All these factors worked together in favor of the textile development in Bangladesh. Nevertheless, in the past ten years the country has witnessed the growth of spinning industry.

#### PRINCIPAL ACTIVITIES:

The principal activities of the company continued to be manufacturing and marketing of yarn dyed woven fabrics to its customers. Besides that the Company also carried out yarn dyeing, solid dyeing and printing facilities business as well.

#### **CAPACITY AND USAGE:**

The company has been trying to enhance its production capacity through diversifying its investment. The comparative production capacity last three year is given below:

Particulars	2020-2021	2019-2020	2018-2019	2017-2018		
Yarn Dyed Fabric (per day)						
Installed Capacity	110,000 yds	110,000 yds	110,000 yds.	90,000yds.		
Actual Production	100,639 yds	101,008 yds	101,887 yds	86,770yds.		
Utilization	91.49%	91.82%	92.62%	96.42%		
Dyed Yarn (per day):	•					
Installed Capacity	32 ton	32 ton	32 ton	32 ton		
Actual Production	28.63 ton	28.50 ton	28.93 ton	28.65 ton		
Utilization	89.47%	89.06%	90.53%	89.53%		
Printing (per day):	Printing (per day):					
Installed Capacity	12 ton	12 ton per day	10 ton per day	10 ton per day		
Actual Production	10.87 ton	10.80 ton per day	9.20 ton per day	9.10 ton per day		
Utilization	90.58%	90.00%	92.00%	91.00%		

#### **COST OF PRODUCTION:**

The cost of production has varied during the past years primarily pandemic situation for COVID-19 adverse effect around the world which were beyond the control of the Management. The level of costs and their incidences are given below:

## A) VOLUME OF PRODUCTION:

(BDT IN MILLION)

Particulars	2020-21	2019-20	2018-19	2017-18	2016-17
Production (Yds.)	32.39	32.50	34.96	28.52	22.61

# **B) COST OF MAJOR ITEMS:**

### (BDT IN MILLION)

Particulars	2020-21	2019-20	2018-19	2017-18	2016-17
Raw Material Consumed	2,421.98	2,954.84	3,103.56	2,274.54	1,756.43
Fuel/Power etc.	397.98	330.60	238.06	194.57	140.85
Spare Parts	21.29	16.28	27.73	18.64	29.85
Wages and Salaries	663.24	619.14	624.71	500.64	475.65
Other Overhead	664.42	697.05	817.74	727.03	451.56
Product Cost	4,168.91	4,617.91	4811.8	3715.42	2854.34

#### **ALLOCATION OF COST ON SALES:**

(IN %)

Particulars	2020-21	2019-20	2018-19	2017-18	2016-17
Materials consumed	48.24	57.33	54.70	54.99	52.40
Fuel &Power etc.	7.93	6.4	4.20	4.72	4.20
Wages & Salaries	13.21	12.01	11.01	12.15	12.15
Other Factory overhead	13.66	13.53	14.41	18.10	14.36
Administration & Distribution OH	4.76	2.40	4.75	4.99	5.76
Finance Cost	4.27	4.25	4.16	4.16	3.42
Others	7.93	4.08	6.77	0.89	5.67
Total	100.00	100.00	100.00	100.00	100.00

#### FINANCIAL RESULTS AND APPROPRIATION OF PROFIT:

(BDT IN MILLION)

Particulars	2020-21	2019-20	2018-19	2017-18	2016-17
Profit before tax	754.079	712.58	465.40	328.73	262.45
Less : Provision for tax	92.19	53.77	53.86	51.20	37.52
Profit after tax	661.89	658.81	411.54	277.53	224.93
Add:	1,359.21 917		660.50	558.95	520.40
Un-appropriated profit b/d	1,359.21	917.19	660.50	558.95	520.40
Profit available for					
appropriation	2,021.09	1,576	1,072.04	836.51	745.33
Less:	160.35	216.80	154.85	176.01	186.38
Proposed Dividend	160.35	216.80	154.85	176.01	186.38
Tax Holiday Reserve	-	-	-	-	-
Un-appropriated profit	1860.74	1359.20	917.19	660.50	558.95

#### **MARKET EXPOSURES:**

The Company's marketing operations continued to emphasis on export sales over the year as depicted below: (BDT IN MILLION)

Particulars	2020-21	2019-20	2018-19	2017-18	2016-17
Sales volume (yards)	33.16	30.47	35.27	26.44	22.15
Sales Revenue (Tk.)	5,020.71	5,153.73	5,673.85	4,119.59	3,351.65

#### **CAPITAL EXPENDITURES:**

In order to continuously upgrade the production facilities, the company made additional net capital expenditures of Tk. 28.84 Crore during the year which are follows:

(BDT IN CRORE)

Particulars	2020-21	2019-20	2018-19	2017-18	2016-17
Civil Construction	1.07	1.84	9.38	31.28	19.70
Plant & Machineries	8.40	6.17	5.39	116.5	9.97
Other Fixed Assets	19.37	7.13	8.91	7.34	13.10
Total	28.84	15.14	23.68	155.13	42.77

The above investment enhance the production capacity & efficiency of the company and whose outcome has been adding in the financial statements.

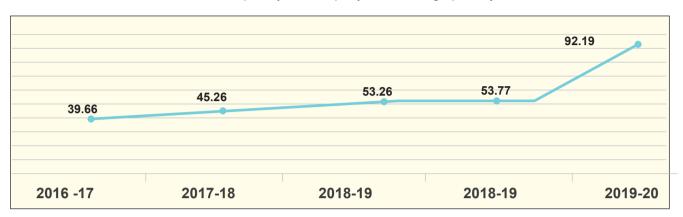
# CONTRIBUTION

#### 1. CONTRIBUTION TO NATIONAL EXCHEQUER:

# (BDT IN MILLION)

Particulars	2020-21	2019-20	2018-19	2017-18	2016-17
Contribution to National Exchequer	92.19	53.77	53.86	45.26	39.66

The contributions to the national exchequer by the company are shown graphically:



#### 2. Foreign exchange Earned/Saved:

The company contributed substantially to the Foreign Exchange Reserve of the country from its inception through its export marketing operation. The details are given below

(BDT in Crore)

Particulars	2020-21	2019-20	2018-19	2017-18	2016-17
Total Export Earnings	502.07	515.37	567.39	411.96	335.16
Import costs/expenses	(324.28)	(261.72)	(354.13)	(373.74)	(180.57)
Raw Materials	277.58	252.04	308.11	236.59	171.58
Capital Machinery	46.70	9.68	46.02	137.15	8.99
Net Export Earnings	177.79	253.65	213.26	38.21	154.59

#### Reserves:

In FY 2020-21 total reserves of the company stood at BDT 2,673.99 million where Retained earnings of the Company stood at BDT 1,860.75 Million, Tax holiday reserve stood at BDT 203.62 million and Holding gain reserve stood at BDT 69.64 million against 1,359.21 million, 203.62 million and 2.86 million respectively as on the corresponding previous period.

#### **Declaration of Dividend:**

The board of directors has recommended 20% cash dividend (only for General Shareholders) and 5% stock dividend i.e. total 25% dividend in its meeting 28th October, 2021 for the shareholders for the year June 30, 2021 (subject to the final approval in the forthcoming AGM) whose names will be appear in depository Register of CDBL as on Record date i.e. November 18, 2021.

Discloses in regard to recommendation of Bonus shares (stock Dividend):

- Bonus shares has been recommended in view to utilize as capital for business expansion.
- · Bonus shares declared out of accumulated profit.
- Bonus share is not declared from capital reserve or revaluation reserve or any unrealized gain or out of profit earned prior to incorporation of the company or through reducing paid up capital or through doing anything so that the post dividend retained earnings become negative or a debit balance.

#### **Credit Rating:**

The Company promoted to AA rating in long term and ST-1 for short term with stable outlook which is rated by Alpha Credit Rating Limited (ACRL) up to 8th September, 2022.

The assigned rating indicates very strong credit quality in Long Term and strongest ability to meet short term financial commitment.

#### **Contribution to CSR:**

Social responsibility is an ethical framework and suggest that an entity, be it an organization or individual, has an obligation to act for the benefits of society at large. Social responsibility is a duty every individual has to perform so as to maintain a balance between the economy and ecosystem. Corporate Social responsibility (CSR) is tantamount with responsible business practices of a body corporate. An active CSR practice shall put emphasis and focus on social, environmental and economic sustainability of a body corporate. It is a form of corporate self-regulation which reflects the responsibility of it towards the impact on the society and its own prosperity. Since the inception of Paramount Textile, the company has taken a various activities for the betterment of the people as well as society. The details of the CSR and welfare activities are given in page No. 96 of the Annual report.

#### **Human Resources:**

As a part of commitment to have a well trained work force, the Company has given more emphasis to develop management skills to suit today's business environment. We are given a comprehensive statement regarding our workforces in Page No. 72 the report.

#### **COMPLIANCE WITH LAWS AND REGULATIONS:**

The Company was not engaged in any activities contravening the laws and regulations. All those responsible for ensuring compliance with the provision in various laws and regulations did so within the stipulated time.

Apart from those the Directors are pleased to confirm the following, In accordance with Bangladesh Securities and Exchange Commission's Notification BSEC Notification No. BSEC/CMRRCD/2006-158/207/Admin/80 dated June 03, 2018:

# (i) Industry outlook and possible future developments in the industry:

Country's textiles and clothing sector is segmented into the Textiles Sector (locally known as Primary Textiles Sector or PTS) and the export-oriented clothing (or RMG) sector. The textiles sector spans everything from the conversion of raw cotton to yarn through spinning yarn to weaving gray fabrics as well as finishing, dyeing and printing of gray fabrics.

The Primary Textiles Sector (PTS) is the backbone of the clothing industry because it provides the backward linkage for both the knit and woven sectors. Paramount Textile Limited is engaged in manufacturing of high quality woven fabric that are consumed by the export oriented garments industries in Bangladesh. PTL produces high quality woven fabrics which include 100% cotton dyed yarn fabrics, cotton solid white fabrics, striped and check shirting, stretch fabric etc. The finished products are sold to different buyers / garments units to produce readymade garment for final export. Normally the products are designed based on specification and guidelines of ultimate buyers through maintaining all sorts of compliance requirements. The company produces the fabrics against the back to back L/C of RMG units. The company also has yarn & solid dyeing, fabrics processing facilities & printing facilities to support the core activity.

As the company operates as a backward linkage to the country's export oriented woven RMG manufacturers, the demand of the company's products is derived from the demand of Bangladeshi woven RMG products in the International market. Therefore, the prospects of future growth of the company depend largely on the demand of Bangladeshi woven products in the International markets.

It is expected that the knit garment sector will continue its growth due to several reasons. Firstly, this sector enjoys strong backward linkage capabilities. Secondly, the local exporters can deliver the end products within shorter lead time due to stronger backward linkage capabilities. Hence, the knit

garment manufacturers of Bangladesh can deliver highest quality products at a very competitive price compared to other garment exporting nations. Due to global financial crisis, demand for cheap apparel products became even stronger. Many global apparel buyers are now shifting their orders from other countries like China and India to Bangladesh due to growing production costs in those countries.

Similar opportunities exist in the country's woven sector as well. Because the woven garment exporters are still dependent on import for their raw materials, there is substantial opportunity for investment in the backward linkage of woven sector. In line with the growth in the woven sector, it is expected that the growth opportunities in the backward linkage for woven sector would remain over the foreseeable future.

# (ii) Segment-wise or Product-wise performance:

The Company is producing and marketing high quality yarn, solid dyed, woven fabrics & printed fabrics in diverse shade, quality, construction, recipes, colors etc. for its buyers to different countries. Beside from this the company also produces Knit yarn dyeing, Sweater yarn dyeing & printing fabrics as well.

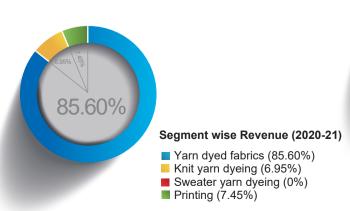
Revenue generates from different source but core revenue of the Company are coming from deemed export through export oriented RMG against back to back LC. The detailed of the segment wise performance are given bellow:

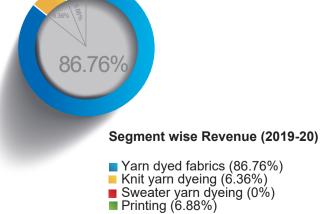
Particulars	2020-21		2019	-20	2018-19		2017-18		2016-17	
	Growth	Tk (in Mil)	Growth	Tk (in Mil)	Growth	Tk	Growth	Tk	Growth	Tk
Yarn dyed fabrics	(3.88%)	4,297.81	(7.43%)	4,471.33	33.64%	4,830.47	22.08%	3,614.65	17.02%	2,960.96
Knit yarn dyeing	6.51%	348.94	(21.81%)	327.63	10.31%	419.00	5.23%	379.84	-23.01%	360.98
Sweater yarn dyeing	-	-	-	-	-50.91%	0.85	-94.13%	1.74	56.36%	29.70
Printing	5.41%	373.94	(16.24%)	354.75	243.35%	423.52	-	123.34	-	-
Total	(2.58%)	5,020.70	(9.17%)	5,153,73	37.73%	5,673.85	22.91%	4,119.59	11.05%	3,351.65

# Segment wise contribution on total Revenue

Particulars	2020-21	2019-20	2018-19	2017-18	2016-17
Yarn dyed fabrics	85.60%	86.76%	85.14%	87.74%	88.34%
Knit yarn dyeing	6.95%	6.36%	7.38%	9.22%	10.77%
Sweater yarn dyeing	0.00%	0.00%	0.02%	0.04%	0.89%
Printing	7.45%	6.88%	7.46%	2.99%	0.00%
Total	100.00%	100.00%	100.00%	100.00%	100.00%

# **SEGMENT WISE REVENUE**





# (iii) Risk and Concern

Paramount Textile operates as a backward linkage to the country's export oriented woven RMG manufactures. That's why; its risk is always associated with the global supply & demand chain, investment risk, intellectual property right, WTO regulation etc. Any economic downturn in the western world has a direct impact on the business, though the demand is increasing day by day from the emerging countries, Bangladesh will become a market which is very vibrant and growing every day.

Moreover, risks and concern of the industry solely depends on the Government policy as well. However, garments being major foreign currency earner always enjoyed special consideration from all the successive Governments and expectation is that it will continue in the future.

We gave a detailed discussion regarding various types of risk & the mitigating procedures of risk and action taken in line with that in Page No. 133 of the Annual Reports.

# (iv) Discussion on Cost of Goods sold, Gross Profit Margin and Net Profit Margin

(In Million BDT)

Particulars	2020-21	2019-20	2018-19	2017-18	2016-17
Cost of Goods Sold	4,246.97	4,357.66	4,818.81	3,427.06	2,787.96
Gross Profit	773.74	796.08	855.04	692.54	563.69
Net Profit	661.89	658.81	411.55	277.53	224.93

The Costs of Goods Sold decreased by 2.54% compare to last year due to decreased of production. Moreover, the Gross Profit also has decreased by 2.81% due to decreased of sales volume as a result Net Profit after Tax has increased by 0.47% to stood BDT 661.88 million.

# v) Discussion on continuity of any Extra-Ordinary gain or loss:

Extra ordinary gain occurred during the reporting period except Income from profit from Associate Company & House Rent which are shown in Note No. 8.01 & 30 of the Notes to the Financial Statements of the Company which would require to adjustment or disclosure in the financial statements

#### (vi) Related Party Transaction:

During the year the company had carried out considerable numbers of transaction in carrying out its operation with the related parties in its normal courses of business. The name of the related parties, nature of transaction as well as information about the transaction, the amount of transaction, the amount of outstanding balance at the financial year ending have been monitored, disclosed and set out in the Notes No- 40.00 of the Notes to the Financial Statements in accordance with the provisions of BAS-24 "Related Party Disclosures".

# (vii) Utilization proceeds From Secured Zero Coupon Bond:

Securities and Exchange Commission (BSEC) vide their BSEC/CI/CPLC-76/2017 dated October 31, 2017 has given consent under the provisions of the Securities and Exchange Commission (Private Placement of Debt Securities) Rules, 2012 to the company for raising of capital through issuance of Non-Convertible Zero Coupon Bond amounting to Tk. 50.00 (fifty crore) only through private placement which will be redeemable by 4 (four) years and around 7.75% coupon rate yearly and IDLC Finance Limited will be work as Mandated Lead Arranger of the instruments. The face value of each Bond is Tk. 1 (one) crore and total number of securities is 50 where IDLC Investments Ltd. is the Trustee of the instruments.

To meet the long-term financing requirements for capital expenditures and to pay-off the existing high cost bank liabilities of the company is the main purpose to issue the Bond. As on 30th June, 2021 the company has raised BDT 43.00 (Forty Three) crore from various investors and pay-off Tk. 10.75 crores as installments and outstanding position is 11.37 crore on the said. The financial results didn't deteriorate after the company's raised the fund through issuance of the said Non-Convertible Zero Coupon Bond.

(viii) Explanation if the financial result deteriorate after the company goes for IPO: No IPO was made in the financial year 2020-2021.

## (ix) Quarterly growth performances are shown below:

(In Million BDT)

Particulars	Q1	Q2	Q3	Q4	Total
Revenue	1,438.21	1,156.97	1,157.26	1,268.26	5,020.70
Gross Profit	240.84	187.91	179.80	165.18	773.73
Profit form Operation	175,67	120.23	118.72	199.96	534.58
Profit after tax	222,36	162.82	149.89	126.80	661.88
Total assets	9,143.44	9,538.92	10,187.92	10,967.04	10,967.04
Total Equity	3,901.54	3,938.56	4,052.64	4,244.79	4,224.79
EPS	1.51	1.00	0.97	0.79	4.27
NAV Per Share	26.42	25.40	26.13	27.24	27.24
NOCFPS	2.33	2.68	2.47	(2.34)	5.14

Being the company is a 100% export oriented industry, due to ongoing pedemic situation (COV-ID-19) around the world significant variance occurred between quarterly financial performances to Annual Financial Statements

## (x) Remuneration to Directors:

The remuneration of Directors including Independent Director has shown in notes no 43 in the Notes of Financial Statements of the Report.

## (xvii) Going Concern

While approving the financial statements, the directors have made appropriate enquiries and analyzed the significant financial, operating as well as other indicators for enabling them to understand the ability of the company to continue its operations for a foreseeable period. The board of directors has convinced and had a reasonable expectation that the company has adequate resources to continue its operation consistently for the foreseeable future. Therefore the company adopted the going concern basis in preparing the financial statements.

## (xviii) Significant variance over the last year's operating profit:

Due to ongoing pandemic situation (COVID-19) around the world, production & sales volume decreased compare to last that's why we found a significant variance between this years operating results compare to last year.

#### (xix) Key Operating & Financial data:

Key operating and financial data of last five years have been presented in summarized form in page no. 56 in the report.

## (xx) Reason for not declaring dividend:

Not applicable

## (xxi) Board statements regarding Interim Dividend:

Company didn't declare any Bonus share or Stock dividend during the year as interim dividend.

## (xxii) Board and Committee Meetings & Attendance:

During the FY-2020-21, a total of 12 meetings of the board were held. Attendance by the Directors has been summarized in corporate governance report of the annual report page no. 120.

## (xxiii) Pattern of Share Holding of Directors:

The patterns of share holdings of the Directors as on 30th June 2021 are shown in this annual report page no. 52.

## (xxiv) Director's Appointment, Retirement & Re-appointment:

With regard to the appointment, retirement and re-appointment of Directors, the Company is governed by its Articles of Association & the Companies Act, 1994 and other related Rules & Legislations issued time to time by various Regulators. Accordingly, the following two Directors of the Board will retire from the office of the Company and Being they are eligible for re-election as per clause No: 100 of the Articles of Association of the Company, they applied for re-election in the ensuing 15th Annual General Meeting:

#### Resume of Retire & Re-appointment Directors:

Name of the Director	Mr. AHM Abdur Rahman
Date of First Appointment	27th October, 2016
Date of Last Appointment	9th December, 2019
Date of Birth	01st January, 1983
Entities where they have interest	Nominated Director: Paramount Insurance Company Ltd.

Name of the Director	Ms. Anita Das
Date of First Appointment	6th June, 2006
Date of Last Appointment	8th December, 2018
Date of Birth	01st August, 1971
Entities where they have interest	<ul> <li>Director:</li> <li>Paramount Insurance Company Ltd.</li> <li>Paramount Agro Ltd.</li> <li>Paramount Spinning Ltd.</li> <li>Paramount Green Garments Ltd.</li> <li>Foodex International Ltd.</li> <li>Paramount Energy Ltd.</li> <li>Other:</li> <li>Fine Food Traders (Proprietorship)</li> </ul>

## (xxv) Management Dissuasion and Analysis:

A detailed management's discussion and analysis is given in page no. 23 as per condition no. 1(5)(xxv) of Bangladesh securities and Exchange Commission Notification No. BSEC/CMRRCD/2006-158/207/Admin/80 which is signed by Managing Director of the company.

## (xxvi) Declaration by the MD and the CFO:

The declaration by the MD and the CFO disclosed in Annexure-vi of this Annual Report.

## (xxivi) Reporting and Compliance of Corporate Governance:

Pursuant to the provisions of BSEC Notification No. BSEC/CMRRD/2006-158/207/Admin/80, Dated: 3rd June, 2018, the Board of Directors has appointed Suraiya Parveen & Associates, Chartered Secretaries regarding compliance of conditions of Corporate Governance Guidelines of BSEC for the financial year 2020-2021.

The Corporate Governance Compliance Audit Report is annexed herewith as Annexure-viii. The report does not contain any qualification, reservation or adverse remark. Compliance of condition under condition No. 9 is annexed herewith as Annexure-ix.

## **Management Appreciation:**

I take this opportunity, on behalf of the Board of Directors, to express my heartfelt gratitude to all of our valued clients, shareholders and well-wishers home and aboard for their wholehearted co-operation and active support in discharging the responsibilities reposed on me and the Board during the year under review.

I am also giving thanks to the Registrar of Joint Stock Companies and Firms (RJSC), Bangladesh Securities and Exchange Commission (BSEC), Dhaka Stock Exchange Ltd. (DSE) and Chittagong Stock Exchange Ltd. (CSE), CDBL, Government and Private Sector Organization and many others for their sincere support and whole hearted co-operation to our company.

I, on behalf of the Board also put on record my deep appreciation for the services and loyalty of the executives, officers and workers of the company at all levels without which we could not have achieved this result for the ongoing pandemic situation (COVID-19).

To ensure financial security we always welcome your suggestion and opinion to improve present and future services of the company.

I now appeal to the magnanimity of valued shareholders to kindly accept and approve the Auditors' Report, Annual Audited Accounts 2020-2021 and Directors' Report placed before you.

Thanking you,

On behalf of the Board of Director

(Anita Haque) Chairman

# পরিচালনা পর্ষদের প্রতিবেদন

প্রিয় শেয়ারহোল্ডারবৃন্দ,

আসসালামু আলাইকুম।

প্যারামাউন্ট টেক্সটাইল লিঃ এর ১৫তম বার্ষিক সাধারন সভায় কোম্পানীর পরিচালনা পর্ষদ এবং ব্যবস্থাপনার পক্ষ থেকে আমি আপনাদের সকলকে আন্তরিক কৃতজ্ঞতা ও শুভেচ্ছা সহ সাদর আমন্ত্রন জানাচিছ। প্যারামাউন্ট টেক্সটাইল লিঃ এর পরিচালনা পর্ষদ ৩০ শে জুন ২০২১ইং তারিখে সমাপ্ত বছরের নিরীক্ষিত আর্থিক বিবরণী, নিরীক্ষকের প্রতিবেদন ও পরিচালনা পর্ষদের প্রতিবেদন ১৯৯৪ সালের কোম্পানী আইন, সিকিউরিটিজ এন্ড এক্সচেঞ্জ কমিশন কলস ১৯৮৭, বাংলাদেশ সিকিউরিটিজ এন্ড এক্সচেঞ্জ কমিশন অর্ভার নং- বিএসইসি/সিএমআরআরসিডি/২০০৬-১৫৮/১৩৪/২০৭/এডমিন/৮০, তারিখ-জুন ০৩,২০১৮ এবং ইনস্টিটিউট অফ চার্টার্ড একাউন্টেন্টসস অফ বাংলাদেশ কতৃক গ্রহনকৃত আন্তর্জাতিক একাউন্টিং স্ট্যান্ডার্ড অনুযায়ী আপনাদের নিকট পেশ করতে পেরে খুবই আনন্দিত।

## বাংলাদেশের অর্থনীতিঃ

মহামারী কোভিড-১৯ এর প্রাদুর্ভাবের কারণে বিশ্বব্যাপী ব্যবসা, বানিজ্য এবং শিক্ষাকে ব্যাপকভাবে অস্থির করে তুলেছে। বাংলাদেশও এই সংক্রামনের দ্বারা সমান ভাবে ক্ষতিগ্রন্থ হয়েছে। এটি উল্লেখ্যযোগ্য হারে বাংলাদেশের অর্থনীতিকে প্রভাবিত করছে যার মধ্যে রয়েছে রপ্তানি খাত, রেমিটেস, দেশীয়শিল্প ও সেবা, পশু সম্পদ ও মৎস্যসম্পদ এবং ক্ষুদ্র ও মাঝারি শিল্প। এই চলমান সংকট দেশের দরিদ্র জনগনের অর্থনৈতিক অবস্থার উপরও সুদূর প্রসারী প্রভাব ফেলেছে এবং এটি বাংলাদেশের দারিদ্রতার হার বৃদ্ধিতে উল্লেখ্যযোগ্য ভূমিকা রাখবে, যার ফলে গত কয়েক দশকে বাংলাদেশ দারিদ্যতা নিরসনে যে অর্থগতি করেছে তা মারাত্মকভাবে প্রভাবিত হতে পারে।

বিবিএস প্রতিবেদন অনুযায়ী ইহা একটি ইতিবাচক লক্ষণ যে, এই মহামারীর মধ্যেও ২০২০-২০২১ অর্থ বছরে জিডিপি বেড়েছে দাড়িয়েছে ৬.১ শতাংশে এবং মাথাপিছু আয় বেড়ে দাড়িছে ২,২২৭ মা: ডলারে । যেখানে ২০০১-২০০২ অর্থ বছরে জিডিপি প্রবৃদ্ধি ছিল মাত্র ৪.৩৬ শতাংশ, যা ২০০১-২০২১ এর মধ্যে সর্বনিম্ন । জিডিপি বৃদ্ধি ২০২০ অর্থবছরে ছিল ৫.২৪ শতাংশ, ২০১৯ অর্থবছরে ছিল ৮.১৩ শতাংশ, ২০১৮ অর্থবছরে ৭.৮৬ শতাংশ এবং ২০১৭ সালে ৭.২৮ শতাংশ । ২০২০-২০২১ অর্থবছেরে দেশের রেমিট্যান্স আয় পোঁছেছে ২৪.৭৮ বিলিয়ন মা: ডলার এবং মোট বৈদেশিক সঞ্চয় ছাড়িয়েছে ৪৬ বিলিয়ন মা: ডলারে । ২০২১ অর্থবছেরে রেমিট্যান্স প্রবৃদ্ধি হয়েছে ৩৬.০৭ শতাংশ, যা আগের বছরের তুলনায় ৬.৫৭ বিলিয়ন বেশি । এই হার দেশের ইতিহাসে সর্বোচ্ছ ।

## বাংলাদেশের টেক্সটাইল শিল্প

একটি দেশের অর্থনৈতিক উন্নয়নের প্রধান হাতিয়ার হল শিল্পায়ন। এটি একটি দেশের আর্থিক কাঠামোর পরিবর্তনে গুরুত্বপূর্ণ ভূমিকা পালন করে। বাংলাদেশের বস্ত্রশিল্প দেশটির অর্থনৈতিক উন্নয়নের প্রধান ভূমিকা পালন করে আসছে, এই শিল্পটির ইতিহাস ৫০০ বছরেরও বেশি পুরাতন। ইহা একটি প্রাচীন এবং সবচেয়ে সফল শিল্পগুলোর মধ্যে অন্যতম। আজ উন্নত দেশগুলো বস্ত্র ও পোশাক উৎপাদনের জন্য উন্নয়নশীল দেশগুলোর ওপর ব্যাপকভাবে নির্ভরশীল। এই সুযোগ কাজে লাগিয়ে বর্তমানে পোশাক উৎপাদকারী দেশ হিসাবে বাংলাদেশের অবস্থান বিশ্বের মধ্যে দ্বিতীয়।

বাংলাদেশে টেক্সটাইল শিল্প প্রবৃদ্বি পিছনে তিনটি মৌলিক বিষয় রয়েছে। যা হল প্রচুর সম্পদ, সুযোগ এবং উৎপাদন সহায়ক সরকারি নীতিমালা। এদেশে কম মুজুরিতে প্রচুর সংখ্যক শ্রমিক পাওয়া যায় এটাও টেক্সটাইল শিল্প প্রবৃদ্বি পিছনে আর একটি অন্যতম কারণ। এছাড়াও প্রাকৃতিক গ্যাস ও বিদ্যুৎ খরচ অন্যান্য দেশের তুলনায় কম।

বাংলাদেশের বস্ত্র শিল্পের বিকাশের প্রধান হাতিয়ার হল পরিশ্রমী শ্রমশক্তি। যথাসময়ে কার্যসম্পাদনে তারা কর্ম ঘন্টার চেয়ে অনেক বেশি কাজ করে থাকে যা সাম্প্রতিক সমযে দেশের মাথাপিছু আয় ও মানুষের জীবনযাত্রার মান উন্নয়নে ভূমিকা রাখছে। তাছাড়াও দেশটির তৈরি পোশাকখাত আমেরিকা ও ইউরোপীয় দেশগুলির সাথে বাণিজ্য কারার সুযোগ অর্জন করেছে। এই সুযোগগুলো সরকারি নীতিদ্বারা সমর্থিত ছিল যা বাংলাদেশের টেক্সটাইল শিল্পের প্রবৃদ্ধিকে টিকিয়ে রেখেছে। উধারপন্ত্রী সরকারের নীতিগুলো বিদেশি বিনিয়োগকারীদেরকে উৎসাহিত করেছিল।

বাংলাদেশের পোশাক শিল্প আজ বিশ্ববাজারে সুপরিচিত এবং একটি সম্মানজনক অবস্থান দখল করে আছে। দেশের বন্ত্র শিল্পের মধ্যে রয়েছে টেক্সটাইল পণ্য , নিটওয়্যার এবং বোনন পোশাক। এসব পণ্য দেশের রপ্তানি আয়ে শীর্ষ স্থান দখল করে আছে। নতুন যে টেক্সটাইল নীতিগুলো চালু করা হয়েছে তাতে স্পিনিং সেক্টরের জন্য শুল্ক মুক্ত করা হয়েছে। অন্যদিকে আমদনিকৃত সুতা এবং উপকরণ এর উপর উচ্চ হারে কর বসানো আছে যাতে করে স্থানীয় কাপড় ও সুতা উৎপাদনকে উৎসাহিত করা য়ায়। বাংলাদেশের বন্ত্র শিল্প উন্নয়নে এই সমস্ত সকল উপকরণ কাজ করছে যার সাক্ষী হচ্ছে গত দশ বছরের স্পিনিং শিল্পের প্রবৃদ্ধি।

#### মুখ্য কার্যক্রম:

কোম্পানীর মূখ্য কার্যক্রম হল ইয়ার্ন ডাইড ফেব্রিক্স উৎপাদন করে ক্রেতাদের কাছে বাজারজাতকরন করা। এছাড়াও কোম্পানী ইয়ার্ন ডাইং ও সলিড ডাইং ব্যবসা করছে এবং গ্রে ফেব্রিক্স প্রিন্টের ব্যবসা ও শুরু করেছে।

বিবরন	২০২০-২১	২০১৯-২০	২০১৮-১৯	২০১৭-১৮				
ক. ইয়ার্ন ডাইড ফেব্রিক্স:(প্রতি দিন)								
উৎপাদন ক্ষমতা	১১০,০০০ গজ	১১০ ,০০০ গজ	১১০ ,০০০ গজ	৯০ ,০০০ গজ				
প্রকৃত উৎপাদন	১০০ ,৬৩৯ গজ	১০১,০০৮ গজ	১০১,৮৮৭ গজ	৮৬,৭৭০ গজ				
ব্যবহার	৯১.৪৯%	৯১.৮২%	৯২.৬২%	৯৬.৪২%				
খ. ডাইড ইয়ার্ন:(প্রতি দিন)	খ. ডাইড ইয়ার্ন:(প্রতি দিন)							
উৎপাদন ক্ষমতা	৩২ টন	৩২ টন	৩২ টন	৩২ টন				
প্রকৃত উৎপাদন	২৮.৬৩ টন	২৮.৫০ টন	২৮.৯৩ টন	২৮.৬৫ টন				
ব্যবহার	৮৯.৪৭%	৮৯.০৬%	৯০.৫৩%	৮৯.৫৩%				
গ. প্রিন্টিং:(প্রতি দিন)	গ. প্রিন্টিং:(প্রতি দিন)							
উৎপাদন ক্ষমতা	১২ টন	১২ টন	১০ টন	১০ টন				
প্রকৃত উৎপাদন	১০.৮৭ টন	১০.৮০ টন	৯.২০ টন	৯.১০ টন				
ব্যবহার	৯০.৫৮%	৯০.০০%	৯২.০০%	\$3.00%				

## উৎপাদন মূল্য:

কোম্পানীর উৎপাদন গত বছর বিশ্বজুরে মহামারী পরিছিতি COVID-19 এর বিরুপ প্রভাবের জন্য কর্তৃপক্ষের নিয়ন্ত্রনের বাহিরে ছিল। নিম্নে ব্যয়ের হিসাব এবং তার প্রভাব তুলে ধরা হলো:

ক. উৎপাদনের পরিমান: (মিলিয়ন টাকা)

বিবরন	২০২০-২১	২০১৯-২০	২০১৮-১৯	২০১৭-১৮	২০১৬-১৭
পরিমান	৩২.৩৯	৩২.৫০	৩৪.৯৬	২৮.৫২	২২.৬১

খ. প্রধান উপাদানের ব্যয়: (মিলিয়ন টাকা)

বিবরন	২০২০-২১	২০১৯-২০	২০১৮-১৯	২০১৭-১৮	২০১৬-১৭
ব্যবহৃত কাঁচামাল	২ ,৪২১.৯৮	২৯৫৪.৮৪	৩১০৩.৫৬	২২৭৪.৫৪	১৭৫৬.৪৩
জ্বালানী এবং শক্তি	৩৯৭.৯৮	৩৩০.৬০	২৩৮.০৬	<b>ኔ</b> ৯8.৫৭	\$80.bC
স্পেয়ার পার্টস	২১.২৯	১৬.২৮	২৭.৭৩	১৮.৬৪	২৯.৮৫
মজুরী এবং বেতন	৬৬৩.২৪	৬১৯.১৪	৬২৪.৭১	€00.⊌8	8৭৫.৬৫
অন্যান্য উপরি খরচ	৬৬৪.৪২	৬৯৭.০৫	<b>৮</b> ১৭.৭8	৭২৭.০৩	<i>৬</i> %. <b>১</b> ১৪
মোট খরচ	8,১৬৮.৯১	৪৬১৭.৯১	8432.40	৩৭১৫.৪২	২৮৫৪.৩৪

ব্যায়ের বন্টন:

বিবরন	২০২০-২১	২০১৯-২০	২০১৮-১৯	২০১৭-১৮	২০১৬-১৭
ব্যবহ্রত কাঁচামাল	8৮.২8	৫৭.৩৩	¢8.90	৫৪.৯৯	৫২.৪০
জ্বালানী এবং শক্তি	৭.৯৩	৬.8	8.২০	8.9২	8.২০
মজুরী এবং বেতন	<i>১७.২১</i>	۵۰.۶۷	۵۵.۵۷	32.SC	\$6.92
অন্যান্য কারখানা উপরি খরচ	১৩.৬৬	৩৯.৫১	\$8.8\$	<b>3</b> b. <b>3</b> 0	১৪.৩৬
বিক্রয় ও প্রশাসনিক খরচ	8.৭৬	₹.80	8.9৫	8.৯৯	<i>୯.</i> ৭৬
অর্থ ব্যায়	8.২৭	8.২৫	8.১৬	8.১৬	৩.8২
অন্যান্য	৭.৯৩	8.08	৬.৭৭	০.৮৯	৫.৬৭
মোট ব্যায়	\$00.00	\$00.00	\$00.00	٥٥.٥٥	\$00.00

# আর্থিক ফলাফল ও বন্টনযোগ্য মুনাফা ঃ

(মিলিয়ন টাকা)

বিবরন	২০২০-২১	২০১৯-২০	২০১৮-১৯	২০১৭-১৮	২০১৬-১৭
কর পূর্ববর্তী মুনাফা	968.09	৭১২.৫৮	8%0.80	৩২৮.৭২	২৬২.৪৫
বাদঃ আয়কর সঞ্চিতি	৯২.১৯	৫৩.৭৬	03.03	৫১.১৭	৩৭.৫২
কর পরবর্তী মুনাফা	৬৬১.৮৯	৬৫৮.৮১	8\$3.66	২৭৭.৫৬	২২৪.৯৩
যোগঃ	১,৩৫৯.২১	৯১৭.১৯	৬৬০.৫০	ዕሪ৮.৯৫	৫২০.৪০
অবন্টিত মুনাফা (পূর্ববর্তী জের)	১,৩৫৯.২১	৯১৭.১৯	৬৬০.৫	ዕሪ৮.৯৫	৫২০.৪০
বন্টনযোগ্য মুনাফা	২ ,০২১.০৯	১,৫৭৬	১,০৭২.০৫	১৩৬.৫১	৭৪৫.৩৩
বাদঃ	১৬০.৩৪	২১৬.৮০	১৫৪.৮৬	১৭৬.০১	১৮৬.৩৮
প্রস্তাবিত লভ্যাংশ	১৬০.৩৪	২১৬.৮০	১৫৪.৮৬	১৭৬.০১	১৮৬.৩৮
কর অবকাশ সঞ্চিতি		-	-	-	
অবন্টিত মুনাফা	১,৮৬০.৭৪	১,৩৫৯.২০	८८.४८	৬৬০.৫৩	<u> </u>

#### মার্কেট প্রকাশ:

কোম্পানীর বিক্রয় কার্যক্রম মূলত রপ্তানী বিক্রয়কে গুরুত্ব দিয়ে চলছে যাহার চিত্র নিচে তুলে ধরা হলো:

(মিলিয়ন টাকা)

বিবরন	২০২০-২১	২০১৯-২০	২০১৮-১৯	২০১৭-১৮	২০১৬-১৭
বিক্রয়ের পরিমাণ (পণ্য)	৩৩.১৬	৩০.৪৭	৩৫.২৭	২৬.88	২২.৯৬
বিক্রয়ের পরিমাণ (টাকা)	৫,০২০.৭১	৫,১৫৩.৭৩১	୯৬৭.৮୯	৪,১১৯.৫৯	৩৬.১৩৫

#### মূলধনী ব্যয়:

অবিরত উৎপাদন কার্যক্রম উন্নয়নে উক্ত বছরে কোম্পানী অতিরিক্ত ২৮.৮৪ কোটি টাকা খরচ করে যা নিচে তুলে ধরা হলো:

(কোটি টাকা)

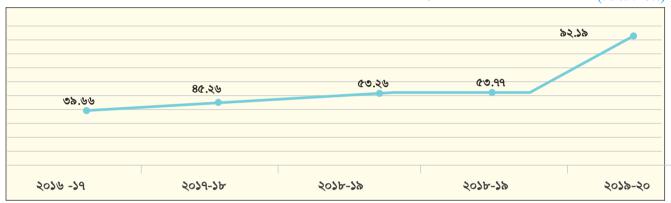
বিবরন	২০২০-২১	২০১৯-২০	২০১৮-১৯	২০১৭-১৮	২০১৬-১৭
সিভিল কন্ট্রাকশন	٥.0٩	\$.৮8	৯.৩৮	৩১.২৮	১৯.৭০
প্লান্ট এবং মেশিনারিজ	b.08	৬.১৭	৫.৩৯	১১৬.৫১	৯.৯৭
অন্যান্য স্থায়ী সম্পত্তি	১৯.৩৭	9.১৩	৮.৯১	৭.৩৪	٥٤.٥٥
মোট	২৮.৮৪	\$6.38	২৩.৬৮	১৫৫.১৩	<b>8</b> ২.৭৭

সরকারি কোষাগারে অবদান (মিলিয়ন টাকা)

বিবরন	২০২০-২১	২০১৯-২০	२०১৮-১৯	২০১৭-১৮	২০১৬-১৭
সরকারি কোষাগারে অবদান	৯২.১৯	৫৩.৭৭	৫৩.৮৬	8২.২৬	৩৯.৬৬

প্যারামাউন্ট টেক্সটাইল লিঃ চলমান অর্থ বছরে সরকারি কোষাগারে অবদান নিম্নের চিত্রের মাধ্যমে তুলে ধরা হলো:

(মিলিয়ন টাকা)



## ২. অর্জিত / সঞ্চিত বৈদেশিক মুদ্রা

(কোটি টাকা)

বিবরন	২০২০-২১	২০১৯-২০	২০১৮-১৯	২০১৭-১৮	২০১৬-১৭
মোট রপ্তানী আয়	৫০২.০৭	৫১৫.৩৭	৫৬৭.৩৯	<i>১৯.১</i> ৫	৩৩৫.১৬
বাদ: আমদানি খরচসমুহ	(৩২৪.২৮)	(২৬১.৭২)	(068.890)	(৩৭৩.৭৮)	(১৮০.৫৭)
ব্যাবহত কাঁচামাল	২৭৭.৫৮	২৫২.০৪	७०४.३১	২৩৬.৫৯	১৭১.৫৮
মুলধনী যন্ত্ৰপাতি	86.90	৯.৬৮	8৬.০২	১৩৭.১৫	৮.৯৯
নীট রপ্তানী আয়	১৭৭.৭৯	২৩৫.৬৫	২১৩.২৬	৩৮.২১	\$0.894

## সঞ্চিতি:

হিসাব বর্ষ শেষে কোম্পানীর মোট সঞ্চিতির পরিমান দাড়িয়েছে ২,৬৭৩,৯৯ মিলিয়ন টাকা যা মালিকানা শ্বত্তের বিবরনীতে বর্নিত হয়েছে।

## লভ্যাংশ ঘোষণা:

কোম্পানীর শেয়ার /সিডিবিএল এর ডিপোজিটরী রেজিস্ট্রারে রেকর্ড ডেট ১৮শে নভেম্বর, ২০২১ ইং তারিখে বিদ্যমান শেয়ারহোল্ডারগণের জন্য কোম্পানীর পরিচালনা পর্ষদ জুন ৩০ , ২০২১ ইং তারিখে সমাপ্ত বছরের জন্য ২০% নগদ লভ্যাংশ (শুধুমাত্র সাধারণ শেয়ারহোল্ডারদের জন্য) এবং ৫% বোনাস শেয়ার অর্থাৎ সর্বমোট ২৫% লভ্যাংশ প্রস্তাব করছেন যা অনুমোদনের জন্য উপস্থাপন করা হল।

#### ক্রেডিট রেটিং:

কোম্পানীর ক্রেডিট রেটিং "Alpha Credit Rating Limited" কর্তৃক করানো হয়েছে যাহা দীর্ঘ মেয়াদে "ডাবল এ" রেটিং এবং স্বল্প মেয়াদে এসটি – ১ রেটিং অর্জন করেছে সেপ্টেম্বর ৮ , ২০২১ পর্যন্ত এবং যাহা কোম্পানীর স্থিতিশীল প্রতিচ্ছবি প্রকাশ করে। বরাদ্দকৃত এই রেটিং দীর্ঘমেয়াদে যথাসময়ে পরিশোধে পর্যাপ্তরূপে নিরাপত্তা এবং স্বল্পমেয়াদে আর্থিক অংগীকার পূরনে শক্তিশালী সামর্থ্য নির্দেশ করে।

#### প্রাতিষ্ঠানিক সামাজিক দায়বদ্ধতাতে অবদান:

সামাজিক দায়বদ্ধতা একটি নৈতিক কাঠামো এবং ইহা পরামর্শ দেয় যে কোনও সন্তা, সে সংগঠন বা স্বতন্ত্র ব্যক্তি, সমাজের সুবিধার্থে বৃহত্তর কাজ করার একটি বাধ্যবাধকতা রয়েছে। অর্থনীতি এবং বাস্তুতন্ত্রের মধ্যে ভারসাম্য বজায় রাখতে সামাজিক দায়বদ্ধতা প্রতিটি ব্যক্তিরই পালন করতে হবে। কর্পোরেট সামাজিক দায়বদ্ধতা (সিএসআর) একটি বিড কর্পোরেশনের দায়ত্ত্বশীল ব্যবসায়কি অনুশীলনের সাথে সামঞ্জস্য। একটি সক্রিয় সিএসআর অনুশীলন কর্পোরেশনের সামাজিক, পরিবেশগত এবং অর্থনৈতিক স্থায়ত্ত্বৈর উপর জাের দেয় এবং মনােনিবেশ করবে। এটি কর্পোরেট স্ব-নিয়ন্ত্রণের একটি রূপ যা এটি সমাজের উপর প্রভাব এবং নিজন্ব সমৃদ্ধির দিকে এর দায়বদ্ধতা প্রতিফলিত করে। প্যারামাউন্ট টেক্সটাইল প্রতিষ্ঠার পর থেকে সংস্থাটি জনগণের পাশাপাশি সমাজের উন্নতির জন্য বিভিন্ন কার্যক্রম গ্রহণ করেছে। সিএসআর এবং কল্যাণমূলক কার্যক্রমের বিশ্বটি বার্ষিক প্রতিবেদনের ৯৬ নং পৃষ্ঠায় দেওয়া হয়ছে।

#### মানব সম্পদঃ

ব্যবসায়িক অংশীদার হিসাবে কোম্পানী তার মানব সম্পদের ব্যবস্থাপকীয় দক্ষতা বৃদ্ধির জন্য এর উক্ত বছরে কর্মকর্তা ও কর্মচারীদের বিভিন্ন প্রশিক্ষন ও কর্মশালার ব্যবস্থা করেছে। উক্ত বছরের কোম্পানীর ব্যবস্থাপনা এবং কর্মকর্তা ও কর্মচারীদের মধ্যে একটি চমৎকার সম্পর্ক বিদমান ছিল। এই প্রতিবেদনের ৭২ নং পৃষ্ঠায় আমাদের মানব সম্পদ সংক্রন্ত একটি বিস্তৃত বিবৃতি দেওয়া হয়েছে।

## আইন ও নিয়ম কানুন মেনে চলা:

কোম্পানী আইন ও নিয়ম কানুন ভঙ্গ কোন কর্মকান্ডে জড়িত ছিলোনা ।

বাংলদেশ সিকিউরিটিজ এন্ড এক্সচেঞ্জ কমিশনের নির্দেশনা বিএসইসি/সিএমআরআরসিডি/২০০৬-১৫৮/১৩৪/২০৭/এন্ডমিন/৮০, তারিখ-জুন ০৩,২০১৮ অনুযায়ী পরিচালকবৃদ্দ নিম্নোক্ত বিষয় গুলো সম্পর্কে নিশ্চয়তা দিচ্ছেঃ

#### (i) প্রতিষ্ঠানটির সম্ভাব্য ভবিষ্যৎ সম্মৃদ্ধিঃ

টেক্সটাইল ও পোশাক শিল্প "প্রাথমিক পোশাক" ও "রপ্তানীমুখী তৈরি পোশাক" এই দুই অংশে বিভক্ত। প্রাথমিক পোষাক শিল্পে তূলা থেকে সূতা, সূতা থেকে বিভিন্ন পর্যায় (সূতা রং করা, কাপড় বুনানো, কাপড়ের ফিনিসিং করা, প্রিন্ট করা ইত্যাদি) পোশাক তৈরীর উপযোগী কাপড় তৈরী পর্যন্ত অন্তর্গত।

টেক্সটাইল মিল সমূহ পোশাক শিল্পের মেরুদন্ড। প্যারামাউন্ট টেক্সটাইল এই শিল্পে অতি উচ্চমানের কাপড় তৈরী করার কাজে নিয়োজিত। কোম্পানীটি ১০০ ভাগ রপ্তানীমুখী ডাইড ওভেন ফেব্রিক্স তৈরী করে থাকে যা বিশ্বের নামী-দামী পোশাক প্রস্তুতকারী ক্রেতা কোম্পানীগুলো পোশাক তৈরীর জন্য ব্যবহার করে। পোশাক ক্রেতা কোম্পানীগুলো তাদের প্রয়োজন এবং পছন্দমত কাপড় তৈরীর জন্য অর্ডার দিয়ে থাকে এবং প্যারামাউন্ট টেক্সটাইল ক্রেতার প্রয়োজন অনুযায়ী কাপড় তৈরী করে তা তাদের মনোনীত গার্মেন্টস ফ্যাক্টরীতে সরবরাহ করে। ব্যাক টু ব্যাক এলসির মাধ্যমে এই কাপড় সরবরাহ করা হয়। সূতা রং করা থেকে শুকু করে পোষাক তৈরীর আগ পর্যন্ত যা যা করা প্রয়োজন তার সবকিছু করার সুবিধা প্যারামাউন্ট টেক্সটাইলে রয়েছে।

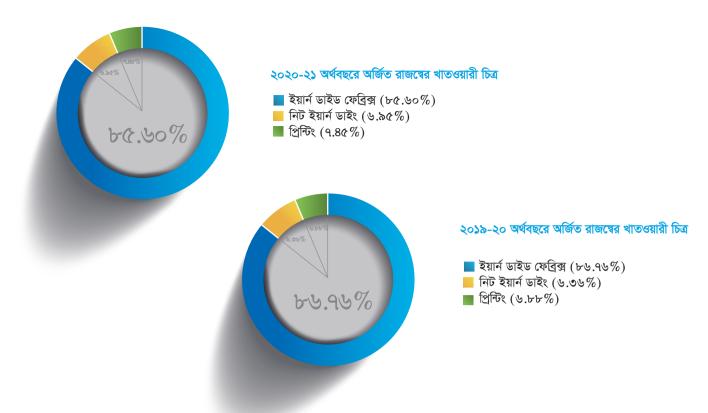
যেহেতু তৈরী পোষাকের চাহিদার উপর নির্ভর করে কাপড় তৈরী করা হয়, সেহেতু ফেব্রিক্স মিল সমূহের উন্নয়ন বা সম্প্রসারন তৈরী পোষাকের চাহিদা এবং তা' সম্প্রসারনের উপর নির্ভর করে। যেহেতু খুব কম পারিশ্রমিকে বাংলাদেশে তৈরী পোষাক বানানো সম্ভব তাই এই খাত সম্প্রসারন এবং উন্নয়নের সমূহ সম্ভাবনা রয়েছে। এ ছাড়াও যেহেতু গত ৮/১০ বছরে বাংলাদেশের ফেব্রিক্স সংক্রান্ত বিভিন্ন পর্যায়ের কারিগরি বিষয়ে অনেক উন্নতি সাধিত হয়েছে এবং শ্রমিক-কর্মচারী ও কর্মকর্তাগণ দক্ষ হয়ে উঠেছে, সেহেতু ক্রেতারা সহজেই বাংলাদেশের প্রতি আকৃষ্ঠ হচ্ছেন বলে ধরে নেয়া যায়। সেক্ষেত্রে প্যারামাউন্ট টেক্সটাইলেরও ভবিষ্যৎ সম্প্রসারন এবং সম্মৃদ্ধি অবসম্ভাবী।

#### (ii) বিভাগভিত্তিক বা পণ্য ভিত্তিক কর্মক্ষমতা:

কোম্পানী উচ্চ মান সম্পন্ন বিভিন্ন রং, মাত্রা, মান কন্ষ্ট্রাকশন প্রনালী ইত্যাদি ওভেন ফেব্রিক্স তৈরী করছে বিভিন্ন দেশে ক্রেতাদের জন্য। এগুলোর পাশা পাশি কোম্পানী নিট ইয়ার্ন ডাইং, সোয়েটর ইয়ার্ন ডাইং এবং প্রিন্টিং এর ব্যবসা ও করছে।

মূলতঃ কোম্পানীর রাজস্ব আয় Deemed Exporter হিসাবে ব্যাক টু ব্যাক এল সি এর মাধ্যমে তৈরী পোশাক কারখানায় বিক্রয়ের মাধ্যমে অর্জিত হচ্ছে।

7	২০২০-২০২১	শতকরা (%) ২০১৯-২০ শতকরা (%)		প্রবৃদ্ধি		
রাজস্ব	२०२०-२०२३	10441 (70)	20 <b>3</b> %-20	-1044 ( <i>7</i> 0 )	হ্রাস/বৃদ্ধি (টাকায়)	শতকরা (%)
ইয়ার্ন ডাইড ফেব্রিক্স	৪,২৯৭.৮১	৮৫.৬০	80.4988	৮৬.৭৬	(১৭৩.৫২)	(o.bb)%
নিট ইয়ার্ন ডাইং	৩৪৮.৯৪	৬.৯৫	৩২৭.৬৪	৬.৩৬	২১.৩১	৬.৫১%
প্রিন্টিং	৩৭৩.৯৪	9.8¢	৩৫৪.৭৬	৬.৮৮	১৯.১৮	<i>৫.</i> 8১%
মোট	৫,০২০.৭০	300	৫,১৫৩.৭৩	200	(১৩७.०২)	(২.৫৮)%



## (iii) ব্যবসায়িক ঝুঁকি ও অনিশ্চয়তাসমূহঃ

প্যারামাউন্ট টেক্সটাইল লিঃ তৈরী পোষাক শিল্পের ব্যাকওয়ার্ড লিংকেজ হিসাবে ব্যবসা পরিচালনা করে যাচ্ছে। অতএব এর ঝুঁকি সর্বদা বৈশ্বিক চাহিদা ও যোগানের সাথে সম্পর্কযুক্ত। উন্নত বিশ্বের যে কোন ধরনের আর্থিক মন্দা সরাসরি এই ব্যবসার উপর নেতিবাচক প্রভাব ফেলে। বর্তমানে তাদের চাহিদা বৃদ্ধি পাওয়ায় বাংলাদেশের বাজারও দ্রুত বৃদ্ধি পাচ্ছে।

অধিকতর সরকারী নীতির উপর এ ঝুঁকি ও উদ্বেগ নির্ভর করে। যাই হোক পোষাক খাত দেশে সর্ববৃহৎ বৈদেশিক মুদ্রা অর্জনকারী খাতে পরিনত হওয়ায় সর্বদা সরকারের বিশেষ প্রনোদনা উপভোগ করছে এবং সরকার এ ধারাবাহিকতা রক্ষা করবেন বলে আশা করা যায়।

উক্ত বার্ষিক প্রতিবেদনের ১৩৩ নং পৃষ্ঠায় কোম্পানি ঝুঁকি ও ঝুঁকি ব্যবস্থাপনা পদ্ধতি তুলে ধরা হয়েছে।

#### (iv) বিক্রিত পন্যের ব্যয়, মোট লাভ এবং নীট লাভ এর বিবরনঃ

(মিলিয়ন টাকা)

বিবরন	২০২০-২১	২০১৯-২০	২০১৮-১৯	২০১৭-১৮	২০১৬-১৭
বিক্রিত পন্যের ব্যয়	৪,২৪৬.৯৭	৪,৩৫৭.৬৬	8,535.53	৩,৪২৭.০৬	২,৭৮৭.৯৬
মোট লাভ	৭৭৩.৭৪	৭৯৬.০৮	৮৫৫.০৪	৬৯২.৫৪	৫৬৩.৬৯
নিট লাভ	৬৬১.৮৯	৬৫৮.৮১	93.66	২৭৭.৫৩	২২৪.৯৩

উৎপাদন ও বিক্রয় হ্রাস পাওয়ার জন্য কোম্পানীর চলমান অর্থ বছরে বিক্রিত পন্যের ব্যয় বিগত বছরের তুলনায় ২.৫৪% এবং মোট লাভ ২.৮১% হ্রাস পেয়েছে এবং সহযোগী কোম্পানী থেকে লাভের কারনে নীট লাভ ০.৪৭% গত বছরের তুলনায় বৃদ্ধি পেয়েছে।

#### (∨) অম্বাভাবিক লাভ ও ক্ষতির প্রতিবেদন:

উল্লেখিত অর্থ বছরে কোম্পানীর তাৎপর্যপূর্ন কোন এক্সস্ট্রা অডিনারি আয় হয় নাই যাহা আর্থিক প্রতিবেদনে সমন্বয় বা প্রকাশের প্রয়োজন রয়েছে। তবে টীকা নং ৮.০১ এবং ৩০ এ সহযোগী কোম্পানী থেকে লাভ এবং বাড়ি ভাড়া বাবদ আয় সম্পঁকে বর্ণনা দেয়া হয়েছে।

#### (vi) সম্প্রকিত দল / গোষ্ঠির লেনদেন:

সম্পর্কিত দলের লেনদেন আর্থিক বিবরনী টীকা ৪০.০০ এ উপস্থাপন করা হয়েছে।

#### (vii) জিরো কুপণ বন্ড হতে প্রাপ্ত অর্থের ব্যবহারঃ

বাংলাদেশ সিকিউরিটিজ এন্ড এক্সচেঞ্জ কমিশন বিএসইসি/সিআই/সিপিএলসি ৭৬/২০১৭ পএের ভিওিতে কোম্পানিকে ৫০ কোটি মূল্যমানের জিরো কুপন বন্ড ছাড়ার অনুমতি প্রদান করেন। যেটি ৪ বছর মেয়াদী এবং ৭.৭৫% কুপন রেটে ইস্যু করা হয়েছে । উক্ত বন্ডের লিড এরেঞ্জার হিসেবে আইডিএলসি ফাইন্যান্স লিঃ কাজ করেছে এবং আইডিএলসি ইনভেস্টমেন্ট লিঃ ট্রাস্টি হিসেবে কাজ করেছে । কোম্পানীর মূলধনী ব্যয় ও উচ্চ মুল্যের ব্যাংক দায় মিটানোর জন্য এবং দীর্ঘ মেয়াদী অর্থেও যোগান দেওয়ার জন্য উক্ত বন্ড ইস্যু করা হয়। কোম্পানীটি ৩০ শে জুন ২০২১ ইং তারিখ পর্যন্ত সর্বমোট ৪৩ কোটি টাকা উক্ত বডের বিপরীতে গ্রহন করেছেন এবং প্রায় ১০.৭৫ কোটি টাকা উক্ত বডের কিন্তি প্রদান করেছেন।

## (viii) সংস্থাটি আইপিও-তে যাওয়ার পরে আর্থিক ফলাফলের অবনতি ঘটলে ব্যাখ্যা প্রযোজ্য নহে।

#### (ix) প্রান্তিক দক্ষতা

কোম্পানীর পাক্ষিক দক্ষতা চিত্র নিম্নে তুলে ধরা হলো:

(মিলিয়ন টাকা)

বিবরণ	১ম প্রান্তিক	২য় প্রান্তিক	৩য় প্রান্তিক	৪র্থ প্রান্তিক	মোট
বিক্রয়	১,৪৩৮.২১	১,১৫৬.৯৭	১,১৫৭.২৬	১,২৮৬.২৬	৫,০২০.৭০
মোট মুনাফা	२8०.४8	১৮৭.৯১	১৭৯.৮০	১৬৫.১৮	৭৭৩.৭৩
সুদ এবং কর পূর্ববতী মুনাফা	১৭৫.৬৭	১২০.২৩	১১৮.৭২	১৯৯.৯৬	<b>৫৩</b> 8.৫৮
কর পরবর্তী মুনাফা	২২২.৩৬	১৬২.৮২	১৪৯.৮৯	১২৬.৮০	৬৬১.৮৮
মোট সম্পদ	88.৩৪८, র	৯,৫৩৮.৯২	১০ ,১৮৭.৯২	১০ ,৯৬৭.০৪	১০,৯৬৭.০৪
মোট মালিকানাস্বত (ইক্যুইটি)	83.৫০৯, ৩	৩ ,৯৩৮.৫৬	8,০৫২.৬8	৪,২৪৪.৭৯	৪,২২৪.৭৯
শেয়ার প্রতি আয়	<b>۵.</b> %	\$.00	০.৯৭	০.৭৯	8.২৭
শেয়ার প্রতি নীট সম্পতি	২৬.৪২	২৫.৪০	২৬.১৩	২৭.২৪	২৭.২৪
শেয়ার প্রতি নীট নগদ প্রবাহ	২.৩৩	২.৬৮	২.৪৭	(80.5)	84.9

একটি শতভাগ রফতানিমুখী শিল্প হিসাবে, বিশ্বজুড় েচলমান মহামারী পরিছিতি COVID-19 কারণে বার্ষিক আর্থিক বিবৃতিতে ত্রৈমাসিক আর্থিক ফলাফলের মধ্যে উল্লেখযোগ্য পার্থক্য দেখা যায়।

#### (x) পরিচালকবৃন্দের জন্য পারিশ্রমিক:

স্বতন্ত্র পরিচালকসহ পরিচালকবৃন্দের পারিশ্রমিক আর্থিক বিবরনী টীকা ৪৩ এ দেখানো হয়েছে।

## (xvii) চলমান ব্যবসা নীতিঃ

অত্র আর্থিক বিবরনী অনুমোদনের প্রাক্কালে পরিচালকবৃন্দ কোম্পানীর তাৎপর্যপূর্ন আর্থিক, পরিচালন এবং অন্যান্য গুরুত্বপূর্ন উপাদানসমূহের যথাযথ অনুসন্ধান ও বিশ্লেষণ পূর্বক এই সিদ্ধান্তে উপনীত হয়েছেন যে, কোম্পানী তার বর্তমান কার্যক্রম ভবিষ্যতেও অব্যাহত রাখতে সক্ষম হবে। অধিকন্ত চলমান ব্যবসার নীতি অনুসরন করে অত্র বছরের আর্থিক বিবরনীসমূহ প্রস্তুত করা হয়েছে।

## (xviii) বিগত আর্থিক বছরের মধ্যে বিচ্যুতি :

বিশ্বজুড়ে চলমান মহামারী পরিস্থিতি COVID-19 এর কারণে উৎপাদন ও বিক্রয় এর পরিমান গত বছরের তুলনায় হ্রাস পেয়েছে এজন্য গত বছরের তুলনায় এই বছরের অপারেটিং ফলাফলের মধ্যে একটি উল্লেখযোগ্য পার্থক্য পেয়েছে। প্রতিবেদন অনুযায়ী উক্ত বছরে কোম্পানীর ত্রৈমাসিক আর্থিক বিবরনী সাথে নিরীক্ষিত আর্থিক বিবরণীর তাৎপর্যপূর্ন কোন বিচ্যুতি নেই।

#### (xix) পাঁচ বছরের আর্থিক প্রতিচ্ছবি:

উক্ত বার্ষিক প্রতিবেদনের ৫৬ নং পৃষ্ঠায় তে বিগত পাঁচ বছরের প্রধান ব্যবসায়িক এবং আর্থিক উপাত্ত সংক্ষিপ্ত আকারে তুলে ধরা হয়েছে।

## (XX) লভ্যাংশ ঘোষণা না করার কারন:

প্রযোজ্য নহে।

#### (xxi) অন্তবর্তী কালীন লভ্যাংশ ঘোষণার ক্ষেত্রে বোর্ডের বিবরণী:

কোম্পানীর বিএমআরই সম্প্রসারণে প্রচুর পরিমাণে বিনিষ্টোগ হয়েছে এবং বিশ্বজুড়ে চলমান মহামারী পরিন্রিতি COVID-19 এর জন্য কোম্পানিটি এই বছরে কোন নগদ ও বোনাস শেয়ার বা স্টক অর্ন্তবর্তীকালীন লভ্যাংশ হিসেবে ঘোষণা করেনি।

#### (xxii) বোর্ড ও কমিটি মিটিং এবং সদস্যদের উপছিতি:

কোম্পানীর বোর্ড ও কমিটি সভার সংখ্যা এবং সভায় সদস্যদের উপস্থিতি উক্ত রিপোঁটের বার্ষিক প্রতিবেদনের ১২০ নং পৃষ্ঠায় উপস্থাপন করা হয়েছে।

#### (xxiii) শেয়ার ধারনের ধরনঃ

৩০ শে জুন, ২০২১ তারিখ পর্যন্ত কোস্পানীর পরিচালকদের শেয়ার ধারনের বিবরণ বার্ষিক প্রতিবেদনের ১৫২ নং পৃষ্ঠায় উপছাপন করা হয়েছে।

#### (xxiv) পরিচালক অবসর গ্রহন ও পুনঃনিয়োগ ঃ

পরিচালকদের অবসরগ্রহন ও পুনঃ-নিয়োগের ক্ষেত্রে কোম্পানীর সংঘবিধি, কোম্পানী আইন ১৯৯৪ এবং নিয়ন্ত্রনকারী সংস্থা সমূহ কর্তৃক বিভিন্ন সময়ে জারীকৃত নিয়ম-কানুন ও প্রজ্ঞাপন অনুসরণ করা হয়েছে। এরই প্রেক্ষিতে নিম্নোক্ত পরিচালকগণ আসন্ন বার্ষিক সাধারন সভায় অবসর গ্রহন করবেন ।

- ১. জনাব এ.এইচ.এম. আবদুর রহমান
- ২. জনাবা আনিতা দাস

যেহেতু তাঁরা কোম্পানীর আর্টিকেল অফ এসোসিয়েশন অনুযায়ী পুনঃ নিয়োগের যোগ্য বিধায় পুনঃনির্বাচিত হওয়ার ইচ্ছা প্রকাশ করেছেন। পুনঃ নিয়োগের যোগ্য পরিচালকদের বিস্তারিত বৃত্তান্ত পৃষ্ঠা নং ৪০ ও ৩৯ তে দেয়া হয়েছে।

## (XXV) ব্যবছাপনা কর্তৃপক্ষের আলোচনা এবং বিশ্লেষণ:

বিএসইসি এর নোটিফিকেশন বিএসইসি/সিএমআরআরসিডি/২০০৬-১৫৮/২০৭/এডমিন/৮০ এর কন্ডিশন ১ (৫) (XXV) অনুযায়ী উক্ত বার্ষিক প্রতিবেদনের ২৩ নং পৃষ্ঠায় ব্যবস্থাপনা কর্তৃপক্ষের বিস্তৃত আলোচনা এবং বিশ্লেষণ প্রদান করা হয়েছে

#### (xxvi) MD এবং CFO ঘোষনা:

MD এবং CFO এর ঘোষনা প্রতিবেনের মধ্যে সংযুক্তি- vi হিসাবে সংযুক্ত আছে ।

#### (xxivi) প্রতিবেদন এবং কর্পোরেট গর্ভানেন্স এর সম্মতি:

বিএসইসি নোটিফিকেশন নং বিএসইসি/সিএমআরআরসিডি/২০০৬-১৫৮/১৩৪/২০৭/এডমিন/৮০, তারিখ-জুন ০৩,২০১৮ অনুসারে মেসার্স সুরাইয়া পারভিন এন্ড এসোসিয়েটস কে বিএসইসি নিয়ম অনুসারে ২০২০-২০২১ কমপ্রায়েন্স অডিটর হিসেবে নিযুক্ত করা হয়েছে।

উক্ত কমপ্লায়েন্স রিপোট সংযুক্তি- viii হিসাবে সংযুক্ত আছে। উক্ত রিপোটে কোন প্রকার বিচ্যুতি বা প্রতিকুল মঞ্চব্য কোম্পানীর প্রতিকূলে নেই। কমপ্লায়েন্স র্শত সংযুক্তি- ix হিসাবে সংযুক্ত আছে।

#### কৃতজ্ঞতা স্বীকারঃ

সুধীবৃন্দ, বিগত সময়ে আমাদের উপর ন্যান্ত দায়িত্ব পালনের ক্ষেত্রে দেশ ও বিদেশের সকল গ্রাহক এবং শেয়ারহোন্ডারবৃন্দের সহযোগীতা প্রদানের জন্য পরিচালনা পর্যদের পক্ষ থেকে আমি সবাইকে জানাই আন্তরিক অভিনন্দন ও শুভেচ্ছা।

আমি কৃতজ্ঞতা ও ধন্যবাদ জানাই রেজিস্ট্রার অব জয়েন্ট স্টক কোং এবং ফার্মস, বাংলাদেশ সিকিউরিটি এন্ড এক্রচেঞ্জ কমিশন, ঢাকা স্টক এক্রচেঞ্জ লিঃ, চউগ্রাম স্টক এক্সচেঞ্জ লিঃ, সিডিবিএল, ব্যাংকসমূহ এবং সংশ্লিষ্ট সকল সরকারী ও বেসরকারী সংস্থাসমূহের কর্মকর্তা ও কর্মচারীবৃন্দকে তাঁদের অকৃপন সহযোগীতা প্রদান করার জন্য । যাদের সহযোগীতার কারনেই আমাদের এ সাফল্য অর্জন করা সম্ভব হয়েছে ।

আমি কোম্পানীর সকল পরিচালক, কর্মকর্তা, কর্মচারী ও শ্রমিকবৃন্দের নিকট কৃতজ্ঞতা ও ধন্যবাদ জ্ঞাপন করছি। যাদের নিরলস পরিশ্রম ও ত্যাগের কারনে কোম্পানীর এ সাফল্য অর্জন সম্ভব হয়েছে।

পরিশেষে আমি সম্মানীত শেয়ারহোল্ডারবৃন্দকে কোম্পানীর নিরীক্ষিত আর্থিক বিবরনী, নিরীক্ষকের প্রতিবেদন এবং পরিচালকবৃন্দের প্রতিবেদন গ্রহন এবং অনুমোদন করার জন্য বিনীত অনুরোধ জানাচ্ছি।

সবাইকে আন্তরিক ধন্যবাদ ও কৃতজ্ঞতা জানিয়ে শেষ করলাম.

আল্লাহ্ হাফেজ।

পরিচালনা পর্যদের পক্ষে,

(আনিতা হক) চেয়ারম্যান

## DIRECTORS DECLARATION

In pursuance with Corporate Governance code of Bangladesh Securities & Exchange Commission the Directors are declaring following statements in addition to the Directors' report to the best of their knowledge as complied and maintained for the current financial year under review:

- Appropriate accounting policies have been followed in formulating the Financial Statements and Accounting estimates are reasonable and prudent.
- Proper books of accounts as required by law have been maintained.
- The Financial Statements were prepared and presented in accordance with International Accounting Standards (IAS) and International Financial Reporting Standards (IFRS).
- The Financial Statements prepared by the management of the Company present a true and fair view of Company's state of affairs, result of its operations, cash flows and changes in equity.
- The system of internal control is sound in design and has been effectively implemented and monitored.
- The entire business operation is being conducted in accordance with the laws, rules, regulations, agreements, guidelines and standards governing in the country.
- The minority Shareholders have been protected from abusive actions by, or in the interest of, controlling shareholders acting either directly or indirectly and have effective mean of redress.
- All the judgments and decisions taken by management are reasonable and prudent.

Sd/- Sd/-

Anita Haque Shakhawat Hossain
Chairman Managing Director

Sd/- Sd/-

Alock Kumar Das
Director
Director
Director

Sd/- Sd/-

A.H.M Abdur Rahman
Director

A.H.M Habibur Rahman
Director

Sd/Yahya A Z Khondker

Md. Jahangir Yahya

Independent Director Independent Director

## STATEMENT OF CORPORATE GOVERNANCE

Corporate governance is the system by which companies are directed and controlled by the management to the best interest of the stakeholders, thereby ensuring greater transparency, better and timely financial reporting.

As a part of its growth strategy, the Company believes in adopting the best practices that are followed in the area of Corporate Governance to ensure full transparency and accountability in all its activities, in order to protect the interests of its stakeholders. In this task the Board of Directors considers itself as a trustee of its shareholders and acknowledges its responsibilities towards them through creating and building long term value for the shareholders.

During the year under review, the Board continues its pursuit of achieving these objectives through the adoption and monitoring of corporate strategies, prudent business plans monitoring major risks of the Company's business and ensuring that the company pursues policies and procedures to satisfy its legal and ethical responsibilities.

#### **BOARD COMPOSITION:**

The Board comprises eight members, a good blend of executives and non-executives and independent Directors having diverse and professional skills and experiences. The non-executives and independent Directors are from varied businesses and professional backgrounds and their experience enables them to execute independent judgments on the Board where their views carry substantial weight in the decision making. They contribute to the Company's strategy and policy formulation in addition to maintaining its performance as well as its executive management. The profiles of all members of the Board are given on page 38 to 43.

#### **BOARD DIVERSITY:**

The company has ensure and maintain a good blending of equal job opportunities within every lair of the company. To encompasses this principles among total 8 (eight) members into the Board; 2 (two) members came from female representation and two members came from Independent Directors part. There are a good blending of young, energetic, sound education background and expert in business relating with his/her area. A short details of each directors are given Page no. 38 to 43 in the Annual Report.

#### **RESPONSIBILITIES OF THE BOARD**

The Board is collectively responsible to the Company's members as laid down in its Articles of Association and the relevant laws and Regulations. The Board directors are taken decision at its meetings as per the Articles of Association. The Company Secretary calls the meetings of the Board and Board Committee, prepares the agenda in consultation with the Chairman of the Board of Directors, the Chairman of sub-committees and the Managing Director of the Company. The Agenda for the meetings of the Board and its Committees, together with the appropriate supporting documents are circulated well in advance of the Meetings. All Board members are entitled to raise other issues as they think pertinent with the overall business of the Company. The Board's responsibilities are:-

- To review and approve the strategic business Plans for the Company
- To analysis and approve new investment opportunities to diversified company's portfolio.
- To review the adequacy and integrity of the company's internal control systems
- To review and approve the un-audited guarterly financial Statements
- To oversee the code of conduct and overall Performance of the Company
- To approve policy relating to corporate branding, Public relations, investor relations and shareholder communication program.
- To approve changes in the corporate organization structure
- To review succession planning and talent management plans for the Company and approving the appointment and Compensation of senior management staff.

The Board duly complies with the guidelines issued by BSEC and company Act 1994 regarding the responsibility and accountability of the Board, its Chairman and Managing Director.

#### **CHAIRPERSON OF THE BOARD:**

The Chairperson is a non-executive and responsible to lead the Board. The Chairperson ensures his leadership through facilitating productive & constructive contribution to the Board. The Board considers that the Chairperson is independent in all aspects of the Company.

#### **ROLE AND RSPONSIBILITIES OF THE CHAIRMAN:**

The Chairperson leads the Board. He / She shall be responsibility to provide leadership to the Board and ensure that the Board works effectively & efficiently and discharges its responsibilities as directors of the Company. The Board clearly defined the respective roles and responsibilities of the Chairperson and in particular she will:

- Confirm an effective relationship among Directors, act as the principal conduct for communication and issues relating to business strategy, planned acquisitions and corporate governance;
- Set the agenda of the meeting after consulting with the Managing Director and Company Secretary.
- Confirm that Board Committees are properly structured and all Corporate Governance matters are fully addressed;
- Confirm that all Board Committees are properly established. Composed and operated
- Support the Managing Director in strategy formulation and more broadly, provide support and give advice;
- Confirm that effective communication with shareholders, host governments and other relevant constituencies and ensure that the views of these groups are understood by the board.
- Confirm that effective operations of the Board and its committees in conformance with the highest standards of corporate governance;
- The Chairman presides over the meeting of the Board and Company (AGM) and ensure good corporate governance in the conduct of the Board and the Company.

The Nomination and Remuneration Committee (NRC) has laid down the code of conduct of the Chairperson according to condition no 7 of Corporate Governance Code 2018 as per BSEC Notification No. BSEC/CMRRCS/2006-158/207/Admin/80 as well as best practices.

#### **MANAGING DIRECTOR:**

The Managing Director has the overall responsibility for the performance of the Company's business. He is the chief executive of the Board. He is responsible for establishing and executing the Company's overall operating plan that is necessary to achieve the Company's objectives; as a coach. The Board of Directors has been clearly defined the roles & responsibilities of the Managing Director in the Articles of Association of the Company.

The primary roles and Responsibility of the Managing Director are given below;

- Responsible for driving business operations, leading the development and execution of the company's long-term strategies with a view to creating shareholder value.
- His leadership role also entails being ultimately responsibility for all day to day management decisions and for implementing the company's long and short-term plans
- He acts as a direct liaison between the Board and the Management of the Company and communicated to the Board on behalf of the Management.
- He also communicates on behalf of the Company to the employee, Government authorities, other stakeholders and the public at large.
- He also communicate with the shareholders and BSEC, along with stock Exchange, through the company secretary.

Moreover the Nomination and Remuneration Committee (NRC) has laid down the code of conduct of the Managing Director according to condition no 7 of Corporate Governance Code 2018 as per BSEC Notification No. BSEC/CMRRCS/2006-158/207/Admin/80 as well as best practices.

# SEPARATE ROLE OF THE CHAIRPERSON AND THE MANAGING DIRECTOR/CEO:

The position of the Chairman and the Managing Director has filled by different person. The respective roles and responsibilities of the Chairman and the Managing Director are clearly defined by the Board of Directors of the company and the Managing Director serves as Chief Executive Officer of the company.

#### INDEPENDENT DIRECTORS:

As on June 30, 2021 the Company had eight Directors on its Board, two of whom are Independent Directors. The Company has complied with the notification of the Bangladesh Securities and Exchange Commission with regard to composition of the Board. Mr. Yahya A.Z. Khondker & Mr. Md. Jahangir Yahya are the Independent Directors of the Company. They have more than 20 year's professional experience. They have no relationship with the Company which can materially interfere with or affect the exercise of their independent judgment. The Board believes their experience and knowledge enable them to provide both effective and constructive contribution to the Board.

## RETIREMENT AND RE-ELECTION OF DIRECTOR:

As per the Article of Association of the company, at least one-third of the directors will retire in every year and they shall be those who holding the longest period of office. But in case of appointment in the same date, the retirement shall (unless they otherwise agree themselves) be determined by lottery, but the retiring director will remain eligible for re-election.

## CODE OF CONDUCT FOR THE CHAIRPERSON, OTHER BOARD MEMBERS AND CHIEF EXECUTIVE OFFICER:

The Board laid down a code of conduct based on recommendation of the Nomination and Remuneration Committee for the Chairperson, other Board members and Chief Executive Officer/Managing Director of the company and the said code of conduct also posted in the Company's Website which is available at: www.paramountgroupbd.com

#### **BOARD MEETINGS:**

The Board meets regularly to discharge its duties effectively. During the year 12 (Twelve) Board Meetings were held of the Company and the gap between two meetings did not exceed three months. The Board approves the Annual Budget and reviews the business plan of the company and gives guidelines for improvement whenever necessary. The management operates within the guidelines, limits, policies as well as the budgetary control which has adopted by the Board. The Board also ensures strict compliance on the regulatory requirements by timely submission of audited / un-audited Financial Statements & any other related information for protecting shareholder's interest so that the shareholders' will able to assess the overall performance of the Company. The company secretary is also responsible to record the minutes of the meetings as well as keep required books and records in line with the provisions of the Bangladesh Secretarial Statdards (BSS) which is adopted by Institute of Chartered Secretaries of Bangladesh (ICSB).

Attendance in the Board meetings for the year ended 30th June 2021 are shown below:

Name of Directors	Designation	Meeting Held	Attended	percentage
Mrs. Anita Haque	Chairman	12	12/12	100%
Mr. Shakhawat Hossain	Managing Director	12	12/12	100%
Mr. Alock Kumar Das	Director	12	12/12	100%
Mrs. Anita Das	Director	12	12/12	100%
Mr. A.H.M. Abdur Rahman	Director	12	10/12	83%
Mr. A.H. M. Habibur Rahman	Director	12	11/12	92%
Mr. Yahya A Z Khondker	Independent Director	12	12/12	100%
Mr. Md. Jahangir Yahya	Independent Director	12	12/12	100%

#### **BOARD COMMITTEES:**

The Board has established two Sub-committee of the Board; one is (i) Audit Committee and (ii) Nomination & Remuneration Committee, to whom it has delegated some of its responsibilities. The Committee have their own terms of reference through which respective roles and responsibilities are delegated by the Board, which is kept under review and updated regularly to ensure that they remain consistent with the best practice.

#### **AUDIT COMMITTEE:**

The company has formed an Audit Committee consisted by 3 (three) members as a sub-committee of the Board, has been constituted by one of the Independent Director as Chairman and two other members of the Board by non-executive directors for ensuring good governance practices within the Company. Mr. Md. Jahangir Yahya who represent in the Board as Independent Director is the Chairman of the Committee who has twenty seven years practical knowledge and professional experience in the fields of Banking, finance, audit and corporate management. The Company Secretary is the Secretary of the Audit Committee in addition to the three members. The Committee assists the Board in ensure that the financial statements reflect true and fair view of the state of affairs of the Company an ensuring a good monitoring system within the business. Audit Committee is responsible to the Board of Directors for its role and responsibilities that are clearly set forth by the Company and time to time issued notifications by the regulators. The number of the Audit committee meeting held and attendance of each number during the year 2020-2021 are as follows:

Name of Directors	Board Status	Position	Audit Committee Meeting		
Name of Directors	Board Status Position		Meeting held	Attended	Percentage
Mr. Md. Jahangir Yahya	Independent Director	Chairman	4	4/4	100%
Mr. Alock Kumar Das	Director	Member	4	4/4	100%
Mr. A.H. M. Habibur Rahman	Director	Member	4	4/4	100%
Md. Robiul Islam, FCS	Secretary	Secretary	4	4/4	100%

#### RESPONSIBILITIES OF THE AUDIT COMMITTEE INCLUDE THE FOLLOWING:

- To ensure compliance with accounting policies, standards and principles and monitoring the integrity of the financial reporting process
- To mitigate risks and monitor the internal controls and business risk management Process
- To oversee the selection and performance of external auditors which ensures that the statutory auditors are not involved in the company, which is also restricted under regulatory guidelines.
- To monitor and review the effectiveness of the internal audit function
- To engage in other matters as per the terms of reference of the Audit committee

#### **NOMINATION & REMUNERATION COMMITTEE:**

The company has formed a NRC committee as a sub-committee of the Board, has been constituted by one of the Independent Director as Chairman and two other members of the Board in line with the newly issued Corporate Governance Code. Mr. Yahya A.Z. Khondker who represent in the Board as Independent Director is the Chairman of the Committee who has twenty four years practical knowledge and professional experience in the fields of accounting, finance, audit and corporate management. The Company Secretary is the Secretary of this Committee. The NRC assist the board in formulation of the nomination criteria or policy for determining qualifications, positive attributes, experiences and independence of directors and top level executive as well as a policy for formal process of considering remuneration of directors, top level executive. The NRC members nominated and appointed by the Board and also responsible to the Board of Directors for its role and responsibilities that are clearly set forth by the Company and time to time issued notifications by the regulators. During the year 3 (Three) NRC Meeting was held. The number of the NRC committee meeting held and attendance of each number during the year 2020-2021 are as follows:

Name of Directors	Doord Status	Decition	Audit Committee Meeting		
Name of Directors	Board Status Position		Meeting held	Attended	Percentage
Mr. Yahya A Z Khondker	Independent Director	Chairman	3	3/3	100%
Mrs. Anita Haque	Director	Member	3	3/3	100%
Mr. Alock Kumar Das	Director	Member	3	3/3	100%
Md. Robiul Islam, FCS	Secretary	Secretary	3	3/3	100%

#### **EXTERNAL /STATUTORY AUDITORS:**

The members of the Company appointed M/S MABS & J Partners, Chartered Accountants as Statutory auditors for auditing the financial statements of the Company for the year ended 30th June, 2021 until the conclusion of the 14th Annual General Meeting at a remuneration of Tk. 2,50,000/- (Taka two lac fifty thousand) only in the 14th AGM of the Company.

Being eligible; they have expressed their Expression of Interest (EOI) for re-appointing them for the next financial year with reasonable increase of their audit fees. The company has paid Tk. 250,000 (Taka two lac fifty thousand) only for the year 30th June, 2021.

In recommendation of the audit committee, the Board of Directors in their meeting held on 28st October, 2021 proposed to appoint M/S MABS & J Partners, Chartered Accountants as statutory auditors of the Company until the conclusion of the next AGM for auditing the Financial statements for the year ended 30th June, 2022 at a remuneration of Tk. 2, 50,000/= (Taka two lac fifty thousand) only for holding the office upon getting final approval from the Shareholders of the company.

Moreover Statutory Auditors didn't engage with the company to perform any services which are laid down on condition No.-7 on Bangladesh Securities and Exchange Commission Notification No. BSEC/CMRRCD/2006-158/207/Admin/80.

#### APPOINTMENT OF COMPLIANCE AUDITOR:

In recommendation of Audit Committee, the Board of Directors of the Company in its meeting held on 28th October, 2021 has proposed to appoint M/S Suraiya Parveen & Associates Chartered Secretaries as Compliance Auditor of the company for certifying compliance of conditions of Corporate Governance Code for the year ended 30th June, 2022 at a remuneration of Tk. 25,000/- only (Taka twenty five thousand) upon getting final approval from the Shareholders of the company.

#### APPOINTMENT OF INDEPENDENT SCRUTINIZER:

Pursuant to the provisions of BSEC Directive No. BSEC/CMRRD/2009-193/08 dated 10th March, 2021, the Board of Directors in its meeting held on 28th October, 2021decided to appointed Islam Quazi Shafiane & Co., Chartered Accountants as an independent scrutinizer to observe only E-voting result. of 15th annual general meeting of the Company and subsequently reporting to Regulators.

## **UNPAID-UNCLAIMED DIVIDEND:**

Paramount Textile maintain year wise Unpaid-Unclaimed dividend record.

# Summary of Unpaid or Unclaimed dividend of Paramount Textile Limited As on June 30, 2021

Year		Dividend		Unpaid Cash	Unpaid Stock
i eai	Cash	Stock	Total	Dividend	Dividend
2013-2014	-	15%	15%	7,016.31 (Fraction)	330
2014-2015	16%	-	16%	1,201,668.96	0
2015-2016	10%	7%	17%	1,111,611.38	26
2016-2017	5%	10%	15%	274,168.52	38
2017-2018	7%	5%	12%	200,259.16	38
2018-2019	7%	9%	16%	329,161.87	162
2019-2020	15% ( Only for General Shareholders)	5%	20%	832,040.00	62
	Total				656

#### **MANAGEMENT COMMITTEE:**

The Company has formed a Management Committee which is entrusted with the day-to-day operation of the Company. The Managing Director is the head of the Management Committee. Being the Committee, as the Company's management body, is committed to serving the interests of the Company and trying to achieve sustainable growth & focus on value creation within the Company. The members of the Management Committee are jointly accountable for the overall management of the Company and decide on the basic issues of business policy and corporate strategy. The Committee meets in regular intervals or as and when required to review the business performance of the Company and take decisions which they think pertinent in favor of the Company.

#### **CHIEF FINANCIAL OFFICER**

The Company has appointed a Chief Financial Officer (CFO). He is a partly qualified Chartered Accountant from the Institute of Chartered Accountants of Bangladesh (ICAB). He is responsible for accounts and finance activities of the Company. The Board of Directors clearly defined the respective roles, responsibilities and duties of the CFO. In compliance with the corporate governance guidelines of the BSEC, the CFO attends in the meetings of the Board of Directors except where he is interested in any matter which is in practice within the company.

## KEY RESPONSIBILITY OF CHIEF FINANCIAL OFFICER are given below:

- Oversee the overall financial Management of the Company
- Ensure overall accuracy of budgetary and financial control system and to monitor the performance of the Company, its flow of funds and adherence to the budget;
- Ensure proper tax management and compliance systems;
- Ensure national regulatory compliances as well as International Accounting Standards and Bangladesh Accounting Standards and responding to the ever-increasing regulatory developments, including financial reporting, capital requirement
- Act as a steward by protecting vital Company assets, complying with financial regulations, maintaining the books correctly and communicating risk and rewards with Board members and investors;
- CFO acts as a strategist, influencing the Company's future direction and providing financial leadership and alignment of finances with the business to facilitate sustainable business p lanning and corporate growth.
- Trigger and promote timely changes in the financial aspects of the Company with a view to facilitating various business improvement initiatives, like cost reduction, procurement processes, pricing processes and others;
- Preparing Annual/unaudited Financial Statements within the specified timeframe;
- Liaise with the External Auditor and oversee the audit procedure;
- Actively participating in planning and policy-making and fixing business strategies, including long-term business plans;

#### **COMPANY SECRETARY**

As a part of statutory requirement the Board of Directors of Paramount Textile Limited has appointed a qualified Company Secretary. He is a fellow Member of the Institute of Chartered Secretaries of Bangladesh (ICSB). He is responsible for dealing with corporate & various policies matters of PTL, making bridge between the Board and other Stakeholders, custodian of the Shareholders and also conducts the statutory functions pursuant to the applicable laws and regulations. The Board of Directors clearly defined the roles, responsibilities and duties of the Company Secretary. Company Secretary attends in the meetings of the Board of Directors except where he is interested in any matter which is in practice within the company.

## KEY ROLE AND RESPONSIBILITY OF COMPANY SECRETARY

The brief roles and responsibility of the company secretary are given below:

- Ensure that appropriate Board procedures are followed, as per Bangladesh Secretarial Standards (BSS), as adopted by ICSB and other guidelines and best practices and advice to the Board on such matters.
- Engagement with stakeholders for public affairs of the Company;
- Filing statutory returns to regulatory bodies, such as RJSC, Bangladesh Bank, Bangladesh Securities & Exchange Commission (BSEC), Stock Exchanges and Central Depository System, etc.;
- Maintain the necessary liaison with the relevant offices of the Government, regulatory
  authorities and other stakeholders on matters of corporate interest in a transparent manner
  and act as a bridge between the Board, management and shareholders to facilitate good
  governance in the Company;
- Drive policy compliance awareness among Company employees;
- Perform the duties as per the Power of Attorney of the Company and liaison with external regulators, auditors, lawyers and other relevant authorities for court affairs;
- Compliance with acts, rules, regulations, notifications, guidelines, orders/directives, etc., as
  issued by the BSEC or Stock Exchange(s) applicable to the conduct of business activities of the
  Company;
- Disclosure of the Company's Price Sensitive Information (PSI) and other capital market related issues:
- Prepare the Company's Annual Report, holding, managing and administering Board and Committee meetings and annual general meetings of shareholders; Monitor changes in relevant legislations and the regulatory environment, and taking appropriate actions etc.

#### **HEAD OF INTERNAL AUDIT & COMPLIANCE**

Paramount Textile Limited has a Head of Internal Audit & Compliance. He is resource personnel in his assigned arena. He is responsible for internal control, internal audit & compliance of the Company among other tasks. The Board of Directors clearly defined his respective roles, responsibilities and duties of the Head of Internal Audit. The HIAC attends in the meetings of the Board of Directors except where he is interested in any matter.

#### **KEY ROLE OF INTERNAL AUDIT & COMPLIANCE**

- Prepare audit programs and approaches that meet the objectives of audit that complies with internal control design and testing;
- Ensure that a proper internal control system is in place for smooth operations of the Company;
- Check compliance with internal and external regulations;
- Conduct special investigation on any allegation of fraud or forgery noticed by the management;
- Perform other duties and special assignment as assigned by the Managing Director or Audit Committee;
- Establish an internal accountability and assurance framework, including how internal audit works with other providers of assurance;
- Develop annually a risk-based internal audit plan for Audit Committee's review and approval;
- Provide technical assistance with investigations and special audits and provide subject-matter expertise as needed;
- Recommend revisions and/or additions to policies and procedures in order to improve operations as well as internal controls

- Maintain a comprehensive system for recording all audit plans, work papers, findings, reports and follow-up audits;
- Maintain a comprehensive system for recording all audit plans, work papers, findings, reports and follow-up audits.

#### **SUBSIDIARY COMPANY:**

The company has no subsidiary company.

## 1. Investment in Associated Company:

The Board of Directors in its meeting held on 7th September, 2017 has decided to form a Consortium whose name would be PPV Energy Consortium with other partners of the consortium for establishing a 200 MW HSD Fired Engine Based Power Plant on Build, Own and Operate (BOO) basis upon getting permission from the concern authority. In the meantime the consortium members has changed due to their personal reason. Finally Paramount Textile Ltd and Bangla Trac Limited has formed new consortium in the name of "Paramount BTrac Energy Consortium" and the Board of Paramount Textile has took the decision in its –6th January,2018 meeting regard the issue.

Afterward, Paramount BTrac Energy Consortium has received a Letter of Intent (LOI) dated 27th February, 2018 from Bangladesh Power Development Board (BPDB) for developing a High Speed Diesel (HSD) based power generation facility of 200 MW capacity at Baghabari, Sirajgonj Bangladesh under the Private Sector Power Generation Policy of Bangladesh on Build, Own and Operate (BOO) basis for a period of 05 years commencing from the Commercial Operation Date (COD). Being the offer is lucrative one to invest; the management has decided to give their consent to accept the same. In the meantime, the consortium formed a private limited company in the name of Paramount BTrac Energy Limited from Registrar of Joint Stock Companies and Firms in this purpose. The facility will be implemented and operated by Paramount BTrac Energy Limited, a Special Vehicle Company, whose sponsors are Paramount Textile Limited (PTL) with 49% shareholding and Bangla Trac Limited (BTL) with 51% shareholding where Bangla Trac Ltd will act as Lead & Operating member. Moreover, the company has informed & disseminate all related information to regulators officially and it's other stakeholders through newspapers for their cognizance. As per condition of LOI, in the meantime the PPA & IA have been signed and executed between the company & BPDB. As on 30th June, 2020 the company has invested around tk. 1052.833 million and whose profit is around tk. 372.89 million accounted for in the financial statements of the company.

2. As a part of portfolio diversification and option to lucrative return, the Board of Directors of the company in its meeting held on 15 November 2020 has execute an Agreement for purchasing 80% Shares of Intraco Solar Power Limited (ISPL) and signed a Share Purchase Agreement with Intraco CNG Ltd. for purchasing 29% stake i.e. 43,50,000 shares of ISPL from the portion of Intraco CNG Ltd. whose value will be BDT 18,48,75,000/- (Eighteen Crore Forty-eight Lac Seventy Five Thousand) only. For the rest 51% stake of Intraco CNG Ltd. the authority of Intraco CNG Ltd. will be executed a registered Power of Attorney (POA), signed Form- 117 & other required legal documents.

#### FINANCIAL REPORTING AND TRANSPARENCY

The Company has prepared and presented its financial report according to International Accounting Standards (IAS), Bangladesh Accounting Standards (BAS), International Financial Reporting Standards (IFRS), Bangladesh Financial Reporting Standards (BFRS) etc. The Company always very much conscious to disclosure issues so that the financial statements reflects true and fair views and establishes transferency in all aspects within the Company which is also the ultimate motto of the Company.

#### INTERNAL CONTROLS

The Directors are responsible for instituting an internal control system to ensure the effective implementation of all policies and decisions which are taken by the Board in their meeting. The Board ensures that the Company maintains effective control in all significant strategic, financial, organizational and compliance issues.

The Board delegates the responsibility to the Management Committee & the Internal Audit team for establishing and implementing the control system which are appropriate to the business environment in which it operates.

The Company's internal controls highlighted are as follows:

- Clear definition of the organizational structure and delegated authorities to functional management.
- Strategic planning and the related annual planning and quarterly forecasting process.
- Reviewing & establishing control measures within the set frame of the Company's Annual Budget & suggest possible recommendation to solve the variance.
- Procedure for the review and authorization of capital expenditures & investments
- Accounting and financial reporting policies to ensure the consistency, integrity and accuracy of the Company's accounting records.
- Reporting and review of financial results and other operating statistics as well as the Company's published quarterly and annual financial statements which are based on a standard reporting system.

The Company has an internal audit department headed by the Head of Internal Audit. The internal control system is maintained and reviewed by an internal audit team and reports to the Management and the Audit Committee. The work of the internal auditors is focused on the areas of risk to the Company among others which are determined on the basis of a risk management approach to audit.

## Compliance with the Law

Paramount Textile Limited operates its business within the frame of applicable laws and regulation and which are the fundamental aspects of the Company. To this end, the Company has established set procedures to ensure compliance with all applicable statutory and regulatory requirements. Assigned personnel are responsible for ensuring proper compliance with applicable laws and regulations and this is being followed by the Company.

## **Company's Corporate Websites**

The Company has developed its corporate & official website which is linked with also Stock Exchanges. Through which the members, stakeholders, potential investors & others are getting Company's financial, operational, compliance etc information with more vibrant & transparent ways which encourages its stakeholders to communicate their ideas, views etc about the Company in an organized manner.

#### **Investors Relationship Department**

The company has formed an Investors Relationship Department as per instruction of Regulators and the management has clearly defined the roles and responsibilities of the officials of the said department. If anyone has any query they can directly communicate with the officials of this department to redress it. The contract details are given below:

E-mail : share@paramountgroupbd.com

Telephone: +880-2 9898624, 55049833-37, 55049839

Fax : +880-2 55049838

#### **Communication with Stakeholders**

The Company encourages communications with shareholders throughout the year and welcomes their participation at shareholders' meeting. Four times each year, Paramount Textile Limited presented financial reports to its stakeholders regarding its business, financial position and earnings etc. The Company holds its Annual General Meeting normally within the stipulated time frame according to regulatory requirements in each year. Among other things, the members present decided in the Annual General Meeting regarding adoption of financial statements, declaration of dividend and election of the Board members and the appointment of the auditors.

Disclosure on Governance under Secretarial Standards by Institute of Chartered Secretaries of Bangladesh for the year 2020-2021.

BSS-1		
Particulars		Compliance Status
1.0	Convening of Meeting	Complied
2.0	Frequency of Meeting	Complied
3.0	Quorum	Complied
4.0	Attendance in Meeting	Complied
5.0	Chairman	Complied
6.0	Passing of Resolution by Circulation	Complied
7.0	Minutes	Complied
8.0	Attendance in Meetings and their Recording in the Minutes	Complied
9.0	Preservation of Minutes and Supporting Papers	Complied
10.0	Disclosure	Complied
11.0	Effective Date	Complied
BSS-2		
0.1	Convening of Meeting	Complied
2.0	Frequency of Meeting	Complied
3.0	Quorum	Complied
4.0	Presence of Directors and Auditors	Complied
5.0	Chairman	Complied
6.0	Voting	Complied
7.0	Proxies	Complied
8.0	Conduct of Poll	Not Applicable
9.0	Withdrawal of Resolutions	Not Applicable

BSS-1		
Particulars		Compliance Status
10.0	Rescinding of Resolutions	Not Applicable
11.0	Modification to Resolutions	Not Applicable
12.0	Reading of Report / Certificate	Complied
13.0	Distribution of gift	Complied
14.0	Adjournment of Meeting	Not Applicable
15.0	Minutes	Complied
16.0	Recording in the minutes	Complied
17.0	Preservation of Minutes and other Records	Complied
18.0	Disclosure	Complied
BSS-3		Compliance Status
1.0	Maintenance	Complied
2.0	Contents	Complied
3.0	Recording	Complied
4.0	Alteration/ Modification	Not Applicable
5.0	Finalization & Signing	Complied
6.0	Inspection	Complied
7.0	Preservation	Complied
BSS-4		
Particulars		Compliance Status
1.0	Declaration / Recommendation of Dividend	Complied
2.0	Dividend of Profit	Complied
3.0	Dividend Out of Reserve	Not Applicable
4.0	Entitlement to dividend	Complied
5.0	Payment of Dividend	Complied
6.0	Unpaid/ Unclaimed Dividend	Complied

## REPORT OF THE AUDIT COMMITTEE

Paramount Textile Limited established an Audit Committee as a Sub-committee of the Board of Directors and they assist the Board of Directors in fulfilling its oversight responsibilities and ensuring that the Financial Statements reflect true and fair view. There are four members in the Audit Committee including one Independent Director. The Independent Director is the Chairman of the Committee. The members of the Audit Committee possess adequate knowledge on business management and all of them are financially literate as per regulatory requirements and also able to analyze and interpret, corporate laws, financial issues and financial statements.

During the year ended on 30th June, 2021 the Committee held 4 (four) meetings in which the Committee reviewed issues relating to business operation, administrative control, Finance and Accounts ,review the financial reporting among other things. The committee has been empowered to examine the matters related to financial and internal control management and other affairs of the company. Relevant departmental heads and other members of the management also attend the meetings as required. The proceedings of the Committee meetings are regularly reported to the Board of Directors.

#### Activities carried out during the year:

- 1. The financial statements was reviewed by the committee after the closing of each and every quarter before submission to Board and subsequently recommended to the Board for consideration and approval.
- 2. The Committee had overseen, reviewed and approved the procedure and task of the internal audit, financial report preparation and the external audit reports and made suggestions for improvement.
- 3. Holding meeting to review the financial statements with Statutory Auditors & management before submission to the Board
- 4. Reviewed and recommended Board to consider few expenses from financial mode to operating mode.
- 5. The committee found adequate arrangement to present true and fair view of the activities and the financial status of the company and didn't find any material deviation, discrepancies or any adverse findings/observation in the areas of reporting.
- 6. Reviewed the appointment of external and compliance auditors and determination of audit fees and others.
- 7. Reviewed Management's Discussion and Analysis report before disclosing in the annual report
- 8. Review all related party transactions, its nature etc. submitted by the management.
- 9. Review the utilization report of Non-convertible Zero Coupon Bond and proceeds thereon.

## **Review the quarterly Financial Statements**

In beginning of the year under review the company business first quarter (Q-1) revenue and EPS recorded 1,438.21 million and 1.51 per share. After that due to reduce of the second wave of outbreak covid-19 government imposed strict lockdown across the country that directly affected the company supply chain management as well as the business performance. The second quarter (Q-2) revenue was recorded BDT 1,156.97 million, third quarter (Q-3) revenue was recorded BDT 1,157.26 million. However to recover from the unforeseeable crisis, the company has taken various steps to minimize the negative impacts and maximize all possible positive outcomes that shown in the company fourth quarter (Q-4) business performance. The company fourth quarter revenue recorded BDT 1,268.26 million and EPS 0.79 per shares.

The Committee regularly reports on its work to the Board. The report includes a summary of the matters addressed in the meeting by the members present and the measures undertaken by the committee.

Md. Jahangir Yahya

Chairman of Audit Committee & Independent Director

Md. Robiul Islam, FCS

Member Secretary of Audit Commitee & Company Secretary

# REPORT OF THE NOMINATION & REMUNERATION COMMITTEE

The company has formed a NRC committee as a sub-committee of the Board, has been constituted by one of the Independent Director as Chairman and two other members of the Board in line with the newly issued Corporate Governance Code. Mr. Yahya A Z Khondker who represent in the Board as Independent Director is the Chairman of the Committee who has long around 25 year's corporate experience. The Company Secretary is the Secretary of this Committee.

The NRC assist the board in formulation of the nomination criteria or policy for determining qualifications, positive attributes, experiences and independence among others of directors and top level executive as well as a policy for formal process of considering remuneration of directors, top level executive. The NRC members nominated and appointed by the Board and also responsible to the Board of Directors for its role and responsibilities that are clearly set forth by the Company and time to time issued notifications by the regulators. During the year 3 (Three) NRC Meeting was held. The name of the members & their attendance record in the meetings was given in Page no. 000.

#### NOMINATION & REMUNERATION POLICY

This Nomination, Remuneration Policy (the "Policy") applies to the Board of Directors (the "Board") and the Top Level Executive (TLE) of Paramount Textile Limited (the "Company").

The expression "Top Level executive" means executive of the Company who are members of its core management team excluding Board of Directors, comprising all members of management, including the functional heads.

This Policy is in compliance with Clause 6 of the Corporate Governance Code, 2018 read along with the applicable rules and regulation of applicable laws thereto. Sub-clause (b) of Clause 6 of the Corporate Governance Code, 2018 states that the Nomination and Remuneration Committee shall assist the Board in formulation of the Nomination Criteria or policy for determining qualifications, positive attributes, experiences and independence of directors and top level executive as well as a policy for formal process of considering remuneration of directors, top level executive;

#### ROLE OF THE NRC

The roles and responsibilities of the NRC have been clearly mentioned in the Terms and References (ToR) of the Committee as approved by the Board of Directors of Paramount Textile Limited. The committee discharged its responsibility by holding a meeting and provide the Board, management based on its observation considering current situation and suggest what need to be adopt/insert/amend by the company. In the meeting the committee assist/recommended the Board to determine the qualifications, attributes, experiences etc. of directors and top level executives and determine their remuneration and as well.

## EVALUATION CRITERIA OF DIRECTORS/TOP LEVEL EXECUTIVE OF THE **COMPANY:**

The evaluation/assessment of the Directors and the Top Level Executive of the Company is to be conducted as and when required and to satisfy the requirements of the Corporate Governance Code and as well as company's policy.

The following criteria may assist in determining how effective the performances of the Directors/TLE have been:

- i. Leadership & stewardship abilities;
- ii. Contributing to clearly define corporate objectives & plans;
- iii. Communication of expectations & concerns clearly with subordinates;
- iv. Obtain adequate, relevant & timely information from external sources;
- v. Review & approval achievement of strategic and operational plans, objectives, budgets;
- vi. Regular monitoring of corporate results against projections;

- vii. Identify, monitor & mitigate significant corporate risks;
- viii. Assess policies, structures & procedures;
- ix. Direct, monitor & evaluate KMPs, senior officials;
- x. Review management's succession plan;
- xi. Effective meetings;
- xii. Assuring appropriate board size, composition, independence, structure;
- xiii. Clearly defining roles & monitoring activities of committees;
- xiv. Review of corporation's ethical conduct;

#### **ACTIVITIES OF NRC DURING THE YEAR:**

During the year the NRC accomplished the following activities:

- i. Reviews the status of the Board composition along with their qualification, experience, attributes, independence of board members made recommendation thereof;
- ii. Reviewed the top level executives of the company and placed at different levels and deter mine their selection criteria, remuneration based on performance among others etc.
- iii. Putting recommendation on the draft code of conduct of the Chairperson, other Board members & Chief Executive Officer to Board.
- iv. Reviews the company's human resources policy and recommended on it.
- v. Overseen other issues within the Code of Conduct of the NRC.

#### REPORTING BY THE NRC TO THE BOARD:

The NRC Committee regularly reports on its work to the Board and the report includes a summary of the matters addressed in the meeting. The NRC expressing its view to the Board that the nomination, retirement, re-election & remuneration of directors & top level executives are adequate for presetting true and fair view of the Administration & HR department and also expressed that the internal control of the company is quite well.

Yahya A Z Khondker

Chairman, Nomination & Remuneration Committee & Member Secretary of NRC &

Independent Director

Md. Robiul Islam, FCS
Member Secretary of NRC
& Company Secretary

## **DECLARATION BY CEO & CFO**

The Board of Directors. Paramount Textile Limited House # 22 (Level-6), Road # 113/A, Gulshan-2, Dhaka-1212

Subject: Declaration of Financial Statements for the year ended on 30th June, 2021.

#### Dear Sirs.

Pursuant to the condition no. 1(5) (xxvi) imposed vide the commission's Notification No. BSEC/CM-RRD/2006-158/207/Admin/80, Dated: 3rd June, 2018 under section 2CC of the Securities and Exchange Ordinance, 1969, we do hereby declare that:

- The Financial Statements of Paramount Textile Ltd. for the year ended on 30th June, 2021 have (1) been prepared in compliance with International Accounting Standards (IAS) or International Financial Reporting Standards (IFRS), as applicable in the Bangladesh and any departure there from has been adequately disclosed;
- (2) The estimates and judgments related to the financial statements were made on a prudent reasonable basis; in order for the financial statements to reveal a true and fair view;
- (3)The form and substance of transactions and the Company's state of affairs have been reasonably and fairly presented in its financial statements:
- (4) To ensure above, the Company has taken proper and adequate care in installing a system of internal control and maintenance of accounting records;
- (5)Our internal auditors have conducted periodic audits to provide reasonable assurance that the established policies and procedures of the company were consistently followed; and
- The management's use of the going concern basis of accounting in preparing the financial (6)statements is appropriate and there exists no material uncertainty related to events or conditions that may cast significant doubt on the Company's ability to continue as a going concern.

In this regard, we also certify that:

- We have reviewed the financial statements for the year ended on 30th June, 2021 and (i) that to the best of our knowledge and belief;
- these statements do not contain any materially untrue statement or omit any material fact (a) or contain statements that might be misleading;
- these statements collectively present true and fair view of the Company's affairs and are (b) in compliance with existing accounting standards and applicable laws.
- There are, to the best of my knowledge and belief, no transactions entered into by the (ii) Company during the year which are fraudulent, illegal or in violation of the code of conduct for the company's Board of Directors or its members.

Sincerely yours,

(Shakhawat Hossain)

Managing Director

(Mohammad Jahidul Abedin) Chief Financial Officer (CFO)



**Annexure-VII** 

## REPORT OF RISK MANAGEMENT COMMITTEE

Risk is defined as the chance of exposure to the adverse consequences of uncertain future events. This is an integral part of any organization. As a routine work the company's risk management team work intensively to identification, assessment, and prioritization of risks followed by coordinated and economical application of resources to minimize, monitor, and control the probability and/or impact of unfortunate events or to maximize the risk within the set limit. The risk management team always taking into consideration internal and external factors while taking initiatives to control and mitigate risks considering threat to sustainability and negative impact on environment.

The company's risk management policies are established to identify and analyze the risks faced by the company to set appropriate risk limits and controls and to monitor risks and adherence to limits. The company has experience to the following risks from its operation;



The company management has overall responsibility for the establishment and oversight of the company's risk management framework.

## **Operational risk**

Operational risk addresses the risk associated with fraud, forgery, unauthorized activities, error omission, system failure and external events others. Pre-prescribed Checklist, Credit Inspection report, strong surveillance team etc are in place covering all probable risks associated with company's business and operations. Surprise audits and frequent inspections are also made on a regular basis by internal audit team to make sure that all control tools are functioning properly.

#### Credit risk

Credit risk is the risk of a financial loss to the company if a customer or counterparty to a financial instrument fails to meet its contractual obligations and principally from the company's receivables from subscribers; interconnect operators roaming partners and dealers.

Management has a credit policy in place and the exposure to credit risk is monitored on ongoing basis. In monitoring credit risk, debtors are grouped according to whether they are an individual or legal entity, ageing profile, maturity and existence of previous financial difficulties. Accounts and other receivables are mainly related to the company's subscribers. The exposure of the company to credit risk on accounts receivables is mainly influenced by the individual payment characteristics of post–paid subscribers. Interconnection receivables are normally paid within three months from when they are invoiced and credit risk from this receivable is very minimal. The company employs financial clearing houses to minimize credit risk involving collection of roaming receivables. Credit risk does not arise in respect any other receivables.

At the reporting date, there were no significant concentrations of credit risk. The maximum exposure to credit risk is represented by the carrying amount of each financial asset in the statement of financial position.

## Liquidity risk

Liquidity risk is the risk that the company will not be able to meet its financial obligations as they fall due. The company's approach to managing liquidity (cash and cash equivalents) is to ensure, as far as possible, that it will always have sufficient liquidity to meet its liabilities when due, under both normal and stressed conditions, without incurring unacceptable losses or risking damage to the company's reputation.

Due to business expansion, presently the company facing little bit liquidity risk to smooth operation. Typically, the company ensures that it has sufficient cash and cash equivalents to meet expected operational expenses, including financial obligations through preparation of the cash flow forecast, prepared based on time line of payment of the financial obligation and accordingly arrange for sufficient liquidity / fund to make the expected payment within due date.

#### **Market risk**

Market risk is the risk that changes in market conditions, customer behavior, business reputation loss by the country, market prices, such as foreign exchange rates and interest rates will affect the company's income or value of its holding of financial instruments. Due to declining Turkish market business and new factories setting up China, India, Indonesia, Etiophia etc in the coming days it will be difficult to operate business smoothly. The objective of market risk management is to manage and control market risk exposures within acceptable parameters.

#### **Price fluctuation risk**

PTL along with other companies in the industry faces prices fluctuation risk because of volatility of yarn price in the market emanating from fluctuation of raw cotton price in the international market. In recent times the price of yarn has considerably fluctuated in local and global market and the continuance of this will put pressure on the cost of production as well as price of finished goods. PTL procures maximum raw materials (Yarn, Dyes and Chemicals) from abroad and proved the finished goods (fabrics) to some export oriented local garments and buyers. So considering the volatility of raw material price as well finished goods price in the international market, CRISL foresees that the company is exposed to price fluctuation risk.

## **Currency risk**

The company is exposed to currency risk on certain revenues and purchases, resulting receivables and payables, and interest expense and repayments relating to borrowing incurred in foreign currencies. Majority of the company's transactions are denominated in USD. The Company has not entered into any type of derivative instrument in order to hedge currency risk due to stable exchange rate in the country and inflow of USD.

#### Interest rate risk

Interest rate risk is the risk the due to changes in interest rates on borrowing. The risk arises for fluctuation of floating interest rates. The company has not entered into any type of derivative instrument in order to hedge interest rate risk as at 30 June 2018 due to upward movement in LIBOR rate and a stable money market in the country.

## **Sustainability & Environment impact:**

The management is committed to manage and protect environment as an integral part of its business. To reduce environmental footprint, the company has formed an Environmental Management System (EMS) team. Standard environmental policy has been formulated which addresses management of:

- Water use
- Waste Water
- Air Emissions
- Waste management
- Energy an GHG
- Chemical management

The management has efficiently readdress above issues to ensure sustainable business. We are also a very strong advocate of an Eco-friendly and Green environment for ensuring sustainable development and have undertaken multifarious steps like Energy cogeneration in our Factory. To further reduce the carbon footprint, we have a planned afforestation program whereby trees are being planted regularly all over our factory premises.

Our vision has emerged to become one of the leading and most trusted yarn & solid dyed fabric manufacturer attaining sustainable development in business. We focus on environmentally friendly state-of-art machineries and promote safe working conditions for our colleagues.

As discussion above, it may be deemed that the company is trying to manage its risk within its target limit which is within its control but which are depend on macro & world economy situations is trying to control the best that can be achieved is reasonable management of the risk to which the company exposed through a sound management process based on most accurate, timely and intensive manner.

## **Risk Management Framework:**



## **Risk Mitigation Methodology:**

Risk mitigation is a process to taking steps to reduce adverse effects.

## **Operational risk:**

- Effective employee engagement
- Ensuring appropriate segregation of duties
- Remediation activities
- Data backup and recovery processes
- Alternative power resource
- Disaster recovery plan
- **Employee training**
- Internal Audit

## **Credit Risk:**

- Existing and projected cash flow analysis
- Financial ration analysis
- Projection analysis
- Seasonal impact analysis
- Strong group support

## **Liquidity risk:**

- Reviewing liquidity and funding profile
- Adherence to policy to deal with liquidity disruptions
- Activating contingency funding plan for handling liquidity crisis

## **Market Risk:**

- Policy settings with respect to risk appetite
- Prudence in terms of market volatility
- Customer feedback analysis
- Regular market survey
- Exposure management in different market scenario

## **Currency Risk:**

- Effective Foreign exchange policy
- Measuring currency risk time to time
- Continuous monitoring

#### Interest rate risk:

- Operating within the interest rate limit
- Following government policies

## **Sustainability & Environment impact:**

- Following government policies
- Raising awareness and conducting training
- Time to time monitoring

#### ANNEXURE-VIII



## CERTIFICATICATE ON CORPORATE GOVERNANCE CODE

Hasan Holdings, (9th Floor), 52/1, New Eskaton Road, Dhaka-1000

E-mail: info@suraiyaparveenandassociates.com

## REPORT TO THE SHAREHOLDERS OF PARAMOUNT TEXTILE LIMITED ON COMPLIANCE ON THE CORPORATE GOVERNANCE CODE

We have examined the compliance status to the Corporate Governance Code by Paramount Textile Limited for the year ended on 30 June 2021. This Code relates to the Notification No. BSEC/CMRRCD/2006-158/207/Admin/80 dated 3 June, 2018 of the Bangladesh Securities and Exchange Commission.

Such compliance with the Corporate Governance Code is the responsibility of the Company, Our examination was limited to the procedures and implementation thereof as adopted by the Management in ensuring compliance to the conditions of the Corporate Governance Code.

This is a scrutiny and verification and an independent audit on compliance of the conditions of the Corporate Governance Code as well as the provisions of relevant Bangladesh Secretarial Standards (BSS) as adopted by Institute of Chartered Secretaries of Bangladesh (ICSB) in so far as those standards are not inconsistent with any condition of this Corporate Governance Code.

We state that we have obtained all the information and explanations, which we have required, and after due scrutiny and verification thereof, we report that, in our opinion:

We state that we have obtained all the information and explanations, which we have required, and after due scrutiny and verification thereof, we report that, in our opinion:

- (a) The Company has complied with the conditions of the Corporate Governance Code as stipulated in the above mentioned Corporate Governance Code issued by the Commission;
- (b) The Company has complied with the provisions of the relevant Bangladesh Secretarial Standards (BSS) as adopted by the Institute of Chartered Secretaries of Bangladesh (ICSB) as required by this Code;
- (c) Proper books and records have been kept by the company as required under the Companies Act, 1994, the securities laws and other relevant laws; and
- (d) The governance of the company is highly satisfactory.

Dhaka, Dated November 04, 2021

Suraiya Parveen & Associates **Chartered Secretaries** 

Suraiya Parveen, FCS

Chartered Secretary in Practice

# **COMPLIANCE REPORT** ON BSEC'S NOTIFICATION

Status of Compliance with the conditions imposed by the Commission's Notification No. SEC/CM-RRD/2006-158/207/Admin/80 dated 3rd June, 2018 issued under section 2CC of the Securities and Exchange Ordinance, 1969:

# (Report under condition no. 9)

Condition No.	Title	Status	Remarks	
1.0	Board of Directors-			
1(1)	Board's Size: Board members shall not be less than 5 (Five) and more than 20 (Twenty)	Complied	The Board is comprised of 8 (eight) members	
1(2)	Independent Directors: Representation of ID	in Board		
1(2)(a)	Number of Independent Director: At least 1/5th	Complied	There are two ID in the Board	
1(2)(b)	For the purpose of this clause "Independent Director" means a Director-	The ID have o	declared their compliances	
1(2)(b)(i)	Independent Director do not hold any share or less than 1% (one) percent share of total paid-up shares of the company	Complied	Do	
1(2)(b)(ii)	ID is not connected with the company' sponsor or director or shareholder who holds 1% or more share	Complied	Do	
1(2)(b)(iii)	Who has not been an executive of the company in immediately preceding 2 (two) financial years	Complied	Do	
1(2)(b)(iv)	Independent Directors do not have any other relationship, whether pecuniary or otherwise, with the company or its subsidiary/associated company	Complied	Do	
1(2)(b)(v)	Independent Directors are not the member or TREC holder, directors or officers of any stock exchange	Complied	Do	
1(2)(b)(vi)	Who is not the shareholder, directors excepting independent director or officer of any member or TREC holder of stock exchange or an intermediary of the capital market	Complied	Do	
1(2)(b)(vii)	Independent Directors are/were not the partners or executives during preceding three years of any statutory audit firm	Complied	Do	
1(2)(b)(viii)	They are not the Independent directors in more than five listed companies	Complied	Do	
1(2)(b)(ix)	Who is not convicted by a court of competen jurisdiction as a defaulter in payment of any loan to bank or a non-bank financial institution	Complied	Do	

Condition No.	Title	Status	Remarks
1(2)(b)(x)	Who is not been convicted for a criminal offence involving moral turpitude	Complied	Do
1(2)(c)	The independent directors shall be appointed by the board of directors and approved by the shareholders in the Annual General Meeting	Complied	Do
1(2)(d)	The post of independent directors cannot remain vacant for more than 90 days	Complied	Do
1(2)(e)	The tenure of office of an independent directors shall be for a period of three years which may be extended for one term only & Independent director shall not be subject to retirement by rotation as per companies Act, 1994. After completing two term e.g. six (6) years, a time gap of one (1) tenure e.g. three (3) years independent director may be considered for reappointment.	Complied	Both the ID have been continuing position in the first terms
1(3)	Qualification of Independent director (ID)		
1(3)(a)	Independent Director shall be knowledgeable individual with integrity	Complied	The qualification justify their abilities as such
1(3)(b)(i)	Business leader who is or was a promoter or director of an unlisted company having minimum paid up capital of Tk. 100 million or any listed company or a member of any national or international chamber of commerce or business association	Not applicable	
1(3)(b)(ii)	Corporate leader who is or was a top level executive not lower than CEO or MD or DMD or CFO or Head of Finance or Accounts or company secretary or head of internal audit and compliance or head of legal service or a candidate with equivalent position of an unlisted company having minimum paid up capital of 100 million or of a listed company.	Not applicable	
1(3)(b)(iii)	Former official of government or statutory or autonomous or regulatory body in the position not below 5th grade of the national pay scale (at least bachelor degree in economics or commerce or business or law)	Not applicable	
1(3)(b)(iv)	University teacher who has an educational background in economics or commerce or business studies or law.	Not applicable	
1(3)(b)(v)	Professional or who is or was an advocate practicing at least in the high court division of supreme court or a CA or CMA or CFA or CCA or CPA or CMA or CS or equivalent position.	Complied	
1(3)(c)	The Independent Director shall have at least 10 years of experience in any field mentioned in clause (b)	Complied	

Condition No.	Title	Status	Remarks		
1(3)(d)	In special cases, the above qualifications or experiences may be relaxed subject to prior approval of the commission	Not applicable			
1.4	Duality of Chairperson of the Board of Directors and Managing Director or Chief Executive Officer:				
1(4)(a)	The Chairman of the Board and the Managing Director (MD) and /or Chief Executive Officer (CEO) shall be different individuals.	Complied			
1(4)(b)	The MD and/or CEO of a listed company shall not hold the same in another listed company	Complied			
1(4)(c)	The Chairman of the board shall be elected from among the non-executive Directors of the company	Complied			
1(4)(d)	The board shall clearly define respective roles & responsibilities of chairperson and MD and/or CEO	Complied			
1(4)(e)	In the absence of chairperson of the board, remaining members may elect one of themselves from non-executive directors as chairperson & the reason of absence shall be duly recorded in the minutes	Complied			
1.5	The Directors' Report to Shareholders				
1.5 (i)	Industry outlook and possible future developments in the industry	Complied			
1.5 (ii)	Segment-wise or product-wise performance	Complied			
1.5 (iii)	Risk and Concern including external & internal risk factors threat to sustainability & negative impact on environment, if any	Complied			
1.5 (iv)	A discussion on cost of goods sold, gross profit margin and net profit margin	Complied			
1.5 (v)	Discussion on continuity of an Extra-ordinary gain or loss	Complied			
1.5 (vi)	Basis for related party transaction- a statement of all related party transactions should be disclosed in the annual report	Complied			
1.5 (vii)	Utilization of proceeds from public issues, right issues and or through any other instruments	Not applicable			
1.5 (viii)	An explanation if the financial results deteriorate after the company goes for IPO,RPO, rights Offer, Direct Listing etc.	Not applicable			
1.5 (ix)	Explanation on significant variance occurs between quarterly financial performance and Annual Financial Statements	Complied			
1.5 (x)	A statement of Remuneration to directors including independent director	Complied			
1.5 (xi)	The financial statements prepared by the management of the issuer company present fairly state its affairs, the result of its operation, cash flows and changes in equity	Complied			

Condition No.	Title	Status	Remarks
1.5 (xii)	Proper books of account of the issuer company have been maintained	Complied	
1.5 (xiii)	Appropriate accounting policies have been consistently applied in preparation of the financial statements and that the accounting estimates are based on reasonable and prudent judgment	Complied	
1.5 (xiv)	International Accounting Standards (IAS)/Bangladesh Accounting Standards (BAS)/International Financial Reporting Standards (IFRS)/Bangladesh Financial Reporting Standards (BFRS), as applicable in Bangladesh, have been followed in preparation of the financial statements and any departure there-from has been adequately disclosed.	Complied	
1.5 (xv)	The system of internal control is sound in design and has been effectively implemented and monitored	Complied	
1.5 (xvi)	Minority shareholders have been protected	Complied	
1.5 (xvii)	There are no significant doubts upon the issuer company's ability to continue as a going concern. If the issuer company is not considered to be a going concern, the fact along with the reasons thereof should be disclosed	Complied	
1.5 (xviii)	Significant deviations from the last year's operating results of the issuer company shall be highlighted and the reason thereof should be explained	Complied	
1.5 (xix)	Key operating and financial data of at least preceding five years shall be summarized	Complied	
1.5 (xx)	If the issuer company has not declared dividend (cash or stock) for the year, the reasons thereof shall be given	Not applicable	
1.5 (xxi)	No bonus share or stock dividend has been or shall be declared as interim dividend	Not applicable	
1.5 (xxii)	The number of Board meetings held during the year and attendance by each director shall be disclosed.	Complied	
1.5 (xxiii)	Report on the pattern of shareholding disclosing the aggregate number of share held by-		
1.5(xxiii)(a)	Parents/Subsidiary/ Associated companies and other related parties (name wise details)	Complied	
1.5 (xxiii)b	Directors, Chief Executive Officer, Company secretary, Chief Financial Officer, Head of Internal Audit and their spouses and minor children (name wise details)	Complied	
1.5 (xxiii) c	Executives	Complied	
1.5 (xxiii)d	Shareholders holding ten percent or more voting interest in the company (name wise details)	Complied	
1.5 (xxiv)	Disclosure on the appointment / reappointment of directors-		

Condition No.	Title	Status	Remarks
1.5 (xxiv)a	A brief resume of the director	Complied	
1.5 (xxiv)b	Nature of his/her expertise in specific functional areas	Complied	
1.5 (xxiv)c	Names of companies in which the person also holds directorship and the membership of committees of the board	Complied	
1.5 (xxv)	A management discussion and analysis signed by CEO or MD presenting detailed analysis of the company's position and operations along with a brief discussion of changes in the financial statement, among others focusing on:	Complied	
1.5(xxv)(a)	Accounting policies & estimation for preparation of financial statements	Complied	
1.5(xxv)(b)	Changes in accounting policies & estimation, if any clearly describing the effect on financial performance or results and financial position as well as cash flows in the absolute figures	Complied	
1.5(xxv)(c)	Comparative analysis (including effect of inflation) of financial performance or results and financial position as well as cash flows in the absolute figures	Complied	
1.5(xxv)(d)	Compare such financial performance or results and financial position as well as cash flows with the peer industry scenario	Complied	
1.5(xxv)(e)	Briefly explain the financial and economic scenario of the country and the globe	Complied	
1.5(xxv)(f)	Risks & concerns issued related to the financial statements, explaining such risk and concerns mitigation plan of the company	Complied	
1.5(xxv)(g)	Future plan or projection or forecast for company's operation, performance and financial position, with jurisdiction thereof, i.e. actual position shall be explained to the shareholders in the next AGM	Complied	
1.5(xxvi)	Declaration or certification by the CEO and the CFO to the board as required under condition No:.3(3) shall be disclosed as per Annexure-A;	Complied	
1.5(xxvii)	The report as well as certificate regarding compliance of conditions of the code as required under condition No.9 shall be disclosed as per Annexure-B & Annexure-C	Complied	
1(6)	The company shall conduct its Board meetings and record the minutes of the meetings as well as keep required books and records in line with BSS as adopted by the Institute of Chartered Secretaries of Bangladesh	Complied	
1(7)	Code of Conduct for the Chairperson, other Board members and Chief Executive Officer:		
1(7)(a)	The board shall lay down a code of conduct based on the recommendation of the NRC at condition No.6 for the chairperson of the board, other board members & CEO of the company	Complied	

Condition No.	Title	Status	Remarks
1(7)(b)	The code of conduct as determined by the NRC shall be posted in the website of the company among others prudent conduct & behavior; confidentiality; conflict of interest; compliance with laws, rules & regulations; prohibition of insider trading; relationship with environment, employees, customers and suppliers; and independency	Complied	
2.00	Governance of Board of Directors of Subsidiary Company: The Company does not have any Subsidiary company		
2 (a)	Provisions relating to the composition of board of holding company shall be made applicable to the composition of the board of subsidiary company	Not applicable	
2 (b)	At least one (1) independent director of the board of the holding company shall be a director in the board of subsidiary company	Not applicable	
2 (c)	The minutes of the subsidiary company shall be placed for review at the following board meeting of the holding company	Not applicable	
2 (d)	The minutes of the respective board meeting of the holding company shall state that they have reviewed the affairs of the subsidiary company also	Not applicable	
2 (e)	The audit committee of the holding company shall also review the financial statements, in particular the investments made by the subsidiary company	Not applicable	
3.	MD or CEO, CFO, HIAC and CS:		
3 (1)	Appointment		
3(1)(a)	The Board shall appoint MD, CFO, HIAC and CS	Complied	
3(1)(b)	Position of MD, CFO, HIAC and CS shall be filled by different individuals	Complied	
3(1)(c)	The MD or CEO, CFO, HIAC and CS shall not hold any executive position in any other company at the same time	Complied	
3(1)(d)	Board shall clearly define their respective roles, responsibilities and duties of CFO, HIAC & CS	Complied	
3(1)(e)	The MD or CEO, CFO, HIAC and CS shall not be removed from their position without approval of Board as well as immediate dissemination to the commission & stock exchange(s).	Complied Complied	

Condition No.	Title	Status	Remarks
3(2)	Requirements to attend BOD's Meetings-The MD or CEO, CFO, HIAC and CS shall attend Board of Directors meeting	Complied	
3(3)	Duties of MD or CEO and Chief Financial Officer:		
3(3)(a)	The MD or CEO and CFO shall certify to the board that they have reviewed financial statements for the year and that to the best of their knowledge and belief:	Complied	
3(3)(a) (i)	These statements do not contain any materially untrue statement or omit any material fact or contain statements that might be misleading	Complied	
3(3)(b)	These statements together present a true and fair view of the company's affairs and are in compliance with existing accounting standards and applicable laws	Complied	
3(3)(c)	The certification of the MD or CEO and CFO shall be disclosed in the annual report	Complied	
4	Board of Directors' committee	Complied	
4(i)	Audit Committee	Complied	
4 (ii)	Nomination and Remuneration Committee	Complied	
5	Audit Committee		
5(1)	Responsibility to the Board of Directors		
5 (1)(a)	Audit Committee shall be the sub-committee of the Board of Directors	Complied	
5 (1)(b)	The committee shall assist the Board of Directors in ensuring that the financial statements reflect true and fair view of the state of affairs of the company and in ensuring a good monitoring system within the business	Complied	
5 (1)(c)	The Audit Committee shall be responsible to the Board of Directors. The duties of the Audit Committee shall be clearly set forth in writing	Complied	
5 (2)	Constitution of the Audit Committee:		
5 (2)(a)	The Audit Committee shall be composed of at least three members	Complied	
5 (2)(b)	Board shall appoint members of Audit Committee from non-executive directors except chairperson including one independent director	Complied	
5 (2)(c)	All members of the audit committee should be financially literate and at least one member shall have accounting or related financial management experience and ten years of such experience.	Complied	
5 (2)(d)	When the terms of service of any committee member expires or there is any circumstances causing any committee member to	Complied	The Board appointed AC member in due time and no vacancy occurred

Condition No.	Title	Status	Remarks
	be unable to hold before expiration of terms of service where number of Committee members falls short than the prescribed number the board shall fill the vacancy immediately or not later than 1 one month in Committee shall be filled		
5 (2)(e)	The company secretary shall act as the secretary of the committee	Complied	
5 (2)(f)	The quorum of the Audit Committee meeting shall not constitute without at least one independent director	Complied	
5(3)	Chairperson of the Audit Committee		
5 (3)(a)	Chairman of the Audit Committee shall be an Independent Director	Complied	
5 (3)(b)	In the absence of the chairperson of the audit committee remaining members may elect one among themselves as Chairperson	Complied	
5 (3)(c)	Presence of Chairman of the Audit Committee in the Annual General Meeting	Complied	
5 (4)	Meeting of the Audit Committee:		
5 (4) (a)	Frequency of Meeting of the Audit Committee	Complied	
5 (4) (b)	Quorum of the Audit Committee Meeting	Complied	
5 (5)	Role of Audit Committee:		
5 (5) (a)	Oversee the financial reporting process	Complied	
5 (5) (b)	Monitor choice of accounting policies and principles	Complied	
5 (5) (c)	Monitor internal audit and compliance process, approval of internal audit and compliance plan and review of these reports	Complied	
5 (5) (d)	Oversee hiring and performance of external auditors	Complied	
5 (5) (e)	Hold meeting with external auditors for review of annual financial statements before submission to the board	Complied	
5 (5) (f)	Review along with the management, the annual financial statements before submission to the board for approval	Complied	
5 (5) (g)	Review along with the management, the quarterly and half yearly financial statements before submission to the board for approval	Complied	
5 (5) (h)	Review the adequacy of internal audit function	Complied	
5 (5) (i)	Review the Management's discussion and analysis before disclosing in the annual report	Complied	
5 (5) (j)	Review statement of significant related party transactions submitted by the management	Complied	
5 (5) (k)	Review management letters/ letter of internal control weakness issued by statutory auditors and review of these	Not applicable	Such situation didn't occurred

Condition No.	Title	Status	Remarks
5 (5) (I)	Oversee the determination of audit fees and others for effective audit and evaluate performance of external auditors	Complied	
5 (5) (m)	Oversee proceeds raised through initial public offering/ repeat public offering/rights issue the company shall disclose to the audit committee about the uses/applications of funds by major category (capital expenditure, sales and marketing expenses, working capital etc.), on a quarterly basis, as a part of their quarterly declaration of financial results	Complied	
5 (6)	Reporting of the Audit Committee:	Complied	
5 (6) (a)	Reporting to the Board of Directors:	-	
5 (6) (a) (i)	The audit committee shall report on its activities to the board of directors	Complied	
5 (6) )(a) (ii)	Audit committee immediately report to the Board on the following findings-		
5 (6) (a) (ii) (a)	Report on conflict of interest	Complied	The directors have declared their compliance
5 (6) (a) (ii)(b)	Suspected or presumed fraud or irregularity or material defect in the internal audit & compliance process or in the financial statement	Complied	There was no such case during the year
5 (6) (a) (ii)(c)	Suspected infringement of laws, including securities related law, rules and regulations	Complied	Do
5 (6) (a) (ii)(d)	Any other matter which deems necessary shall be disclosed to the board of directors immediately	Complied	Do
5 (6) (b)	Reporting to the authorities: If the Audit Committee has reported to the Board about anything which has material impact on the financial condition and results of operation and discussed accordingly with the Board and management but they unnecessarily ignored, then inform to commission regarding the findings, upon reporting of such matters to the Board for 3 times or completion of 6(six) months from the date of first reporting to Board, whichever is earlier.	Not applicable	Do
5 (7)	Reporting to the shareholders and general investors	Complied	Activities of AC are disclosed in the Annual Report
6	Nomination and Remuneration Committee (NRC)-		
6(1)(a)	Nomination committee is a sub-committee of the Board	Complied	
6(1)(b)	NRC shall assist the board in formulation of the nomination criteria or policy for determin- ing qualifications, positive attributes, experi- ences and independence of directors & top level executives as well as considering remu- neration of directors, top level executive	Complied	
6(1)(c)	TOR of NRC shall be set forth in writing	Complied	
6 (2)	Constitution of the NRC		

Condition No.	Title	Status	Remarks
6(2)(a)	The committee shall comprise of at least 3 members including an independent director	Complied	
6(2)(b)	All members of the committee shall be non-executive directors	Complied	
6(2)(c)	Members of the committee shall be nominated and appointed by the board	Complied	
6(2)(d)	The board shall have authority to remove and appoint any member of the committee	Complied	
6(2)(e)	In case of death, resignation, disqualification, or removal of any member of the committee or any other cases of vacancies, the board shall fill the vacancy within 180 (one hundred eighty) of occurring such vacancy	Not applicable	Such situation didn't occurred during the year
6(2)(f)	The chairperson of the committee may appoint or co-opt any external expert or members of staff to committee who shall be non-voting member	Not applicable	Didn't required during the year
6(2)(g)	Company secretary shall act as the secretary of the committee	Complied	
6(2)(h)	Quorum of the NRC shall not constitute without attendance of at least an independent director	Complied	
6(2) (i)	No member of the NRC shall receive any remuneration other than Directors' fees or honorarium from the company	Complied	
6 (3)	Chairperson of the NRC:		
6(3)(a)	The board shall select one member of the NRC to be chairperson of the committee who shall be an independent director	Complied	
6(3)(b)	In the absence of chairperson of NRC, the remaining members may elect one of themselves as chairman of the meeting.	Complied	
6(3)(c)	The chairperson of NRC shall attend the AGM and in the absence of regular chairperson, any member from the NRC shall be selected to attend in AGM	Complied	
6 (4)	Meeting of the NRC		
6(4)(a)	The NRC shall conduct at least 1 meeting in a financial year	Meeting of the NRC	
6(4)(b)	Chairperson may call emergency meeting upon request by member	Complied	
6(4)(c)	Quorum of the NRC	Complied	
6(4)(d)	Record and confirmation of minutes	Complied	
6 (5)	Role of the NRC		
6(5)(a)	NRC shall be independent and responsible or accountable to the board and shareholders	Complied	
6 (5) (b)	NRC shall oversee among others the following matters and make report with recommendation to the Board-		

Condition No.	Title	Status	Remarks
6(5)(b)(i)	Formulating the criteria for determining qualifications, positive attributes and independence of director and recommend policy to Board relating to remuneration of the directors, top level executive considering the following-	Complied	
6(5)(b)(i)(a)	The level and composition of remuneration is reasonable and sufficient to attract, retain and motivate suitable directors to run the company successfully	Complied	
6(5)(b)(i)(b)	The relationship of remuneration to performance is clear and meets appropriate performance benchmarks	Complied	
6(5)(b)(i)(c)	Remuneration to directors, top level executive involves a balance between fixed and incentive pay reflecting short and long-term performance objectives appropriate to the working of company and its goals	Complied	
6(5)(b)(ii)	A policy on boards diversity considering age, gender, experience, ethnicity, educational background & nationality	Complied	
6(5)(b)(iii)	Identifying persons who are qualified to become directors and top level executive in accordance with the criteria laid down and recommend their appointment and removal to the board	Complied	
6(5)(b)(iv)	Formulating the criteria for evaluation of independent directors and the board	Complied	
6(5)(b)(v)	Identifying the company's needs for employ- ees at different levels and determine their selection, transfer or replacement or promo- tion criteria	Complied	
6(5)(b)(vi)	Developing, recommending and reviewing annually the company's human resources and training policies	Complied	
6(5)(b)(c)	The company shall disclose the nomination and remuneration policy and the evaluation criteria and activities of NRC during the year at a glance in its annual report.	Complied	
7	External or Statutory Auditors-		
7 (1)	The Company shall not engage its external or statutory auditors to perform the following services-		
7 (1) (i)	Non-engagement in appraisal or valuation services or fairness opinions	Complied	
7 (1) (ii)	Non-engagement in Financial information systems design and implementation	Complied	
7 (1) (iii)	Non-engagement in Book-keeping or other services related to the accounting records or financial statements	Complied	
7 (1) (iv)	Non-engagement in Broker-dealer services	Complied	
7 (1) (v)	Non-engagement in Actuarial services	Complied	

Condition No.	Title	Status	Remarks
7 (1) (vi)	Non-engagement in Internal audit or special audit services	Complied	
7 (1) (vii)	Non-engagement in any other service that the audit committee determines	Complied	
7 (1) (viii)	Audit or certification services on compliance of corporate governance as required under condition: 9(1)	Complied	
7 (1) (ix)	Any other service that creates conflict of interest.	Complied	
7 (2)	No partner or employees and family members of the external audit firms shall possess any share of the company they audit at least during the tenure of their audit assignment of that company.	Complied	
7 (3)	Representative of external or statutory auditors shall remain present in the shareholders meeting (AGM or EGM) to answer the queries of the shareholders	Complied	
8	Maintain a Website by the Company-		
8.(1)	The company shall have an official website linked with the websites of the stock exchange	Complied	
8.(2)	The company shall keep the website functional from the date of listing	Complied	
8.(3)	The company shall make available the detailed disclosures on its website as required under the listing regulations of the concerned stock exchange(s)	Complied	
9	Reporting and Compliance of Corporate Governance-		
9.(1)	Obtaining Certificate from a professional accountant/ Secretary regarding compliance of conditions of Corporate Governance Guidelines of the BSEC on a yearly basis and disclose it in the Annual Report	Complied	
9(2)	The professional who will provide the certificate on compliance of the code shall be appointed by the shareholders in AGM	Complied	
9(3)	The directors of the company shall state, in accordance with the annexure attached, in the directors' report whether the company has complied with these conditions	Complied	

## DIVIDEND DISTRIBUTION POLICY

#### 01. Introduction:

The Dividend Disbursement policy is made pursuant to the Securities & Exchange Commission Directive no. BSEC/CMRRCD/2021-386/03 dated 14th January 2021. Herein the board has approved the Dividend Distribution Policy for declaration & distribution of dividend for members of Paramount Textile Limited.

#### 02. **Objectives:**

The objectives of this Policy is to lay down criteria, parameters and a consistent approach to dividend declaration & distribution of Paramount Textile Limited. This policy ensure an optimum balance between sufficient Profits, Dividends & Retain Earnings for the Members.

#### 03. **Purpose:**

The purpose of this policy to maintain optimum dividend for the members of the Paramount Textile Limited.

#### 04. **Effective Date:**

Dividend Distribution policy will be effective from the date of its approval by the board of directors of the Company.

#### 05. **Dividend:**

Dividend means any amount paid by the company out of Profits or Reserves available for that purpose to its members in proportion to the amount paid up on the share held by the members. Paramount Textile Limited shall be paid Dividend as interim or final.

#### 06. **Types of Dividend:**

- Cash Dividend: A cash dividend is the distribution of funds or money paid to members generally as part of the company's current earnings or accumulated profits.
- Stock Dividend: Stock dividend are those paid out in form of additional stock of the company.
- Property/Specie Dividend: Special / Property dividend are those paid out in the form of assets from the issuing company.

#### 07. Form of Dividend:

- Interim dividend
- Final Dividend

#### 08. Interim Dividend:

Interim dividend means dividend declared by the board of directors at any time during a year before the closing of the year.

- Board of directors of the company shall declare interim dividend.
- The interim dividend declared by board of directors of the company. After finalization of audited guarterly/half yearly financial statements of the company.
- Only cash shall be paid in the form of interim dividend.
- Interim dividend shall be declare on the basis of face value of per share.
- Interim dividend shall be paid out of profits.
- Interim dividend shall be part of final dividend. In case no final dividend declared by the company, if nay interim dividend paid during the financial year, shall be considered as final dividend at the annual general meeting of the company.
- No dividend shall bear interest against the company.

#### 09. Final Dividend:

Final dividend means dividend declared in the annual general meeting of the year.

- Final dividend paid in the form of either cash, stock or property/specie Dividend.
- Board of Directors of the company shall recommend final dividend.
- The dividend Recommended by board of directors after finalization of audited financial statement of the company.
- Dividend shall be approved by the members at the Annual General Meeting on the basis of recommendation of the board.
- No dividend shall exceed the amount recommended by the board.
- Dividend should relate to a financial year.
- Dividend shall be paid out of the profit of the company for the financial year or out of the profit of the company previous financial year, free Reserve, Dividend equalization Fund etc.
- When profits are inadequate, the company may declare and pay dividend out of reserves
   & Dividend equalization Fund etc.
- Dividend shall not be declared out of the share premium account or the capital reserve account or revaluation reserve account or out of profit earned prior to the incorporation of the company.
- Stock dividend recommended in view to utilization for business expansion.
- Dividend shall be declare on the basis of face value of per share.
- No dividend shall bear interest against the company.

#### 10. Classes of Shares:

Paramount Textile Limited has only one class of share i.e. equity shares hence parameters for dividend distribution apply to the same.

#### 11. Entitlement of Dividend:

The members Paramount Textile Limited whose name will appeared in the Depository Register on the record date then they will be entitled to receive Dividend.

## 12. Authority:

Authority of recommendation, declaration & approval of dividend in a financial year of Paramount Textile limited as follows:

- Board of Directors of Paramount Textile Limited shall declare & approve interim Dividend for the Members in consideration of interim profit.
- Board of Director of Paramount Textile Limited shall recommended final dividend for the Members in consideration of profit and distributable reserve & surplus.
- Members of Paramount Textile Limited shall approved final dividend on the basis of recommendation by the board in Annual General Meeting.

#### 13. Parameters for Dividend:

The Board of Paramount Textile Limited shall determine the parameters of dividend for distribution to its members time to time as they think fit.

#### 14. Factors considering for Dividend Recommendation:

The Board of the Paramount Textile limited shall consider following factors for recommendation and declare final dividend and interim dividend for the members of the company along with statutory & regulatory factors as follows:

- Net profit after tax for the year.
- Free reserve of the company.
- Operating cash flows.
- Liquidity position of the company.
- Investment opportunity.
- Dividend trend of the company.
- Dividend of peer industry.
- Any other factors as may be deemed fit by the Board.

#### 15. Dividend Disbursement Mode:

- Cash Dividend: Cash dividend shall paid to the members through BEFTN, A/C Cheque, Warrant or any other Electronic form approved by the Bangladesh Bank. Cash dividend of Non-resident Sponsor, Director, Shareholders, unit holder or Foreign Portfolio Investor shall paid trough security custodian.
- Stock Dividend: Stock dividend shall credit directly to the BO accounts of the members.

#### 16. **Settlement of Margin Claim:**

Paramount Textile shall settle margin claim on cash dividend upon receiving claim from Stock broker, Merchant banker or Portfolio Manager as per regulatory instruction.

#### 17. Dividend Disbursement time:

- Interim Dividend: Paramount Textile Limited shall be paid interim dividend within 30 days from the date of record date.
- Final Dividend: Paramount Textile Limited shall be paid Final dividend within 30 days from the date of approval of dividend.

#### 18. Taxes:

Paramount Textile Limited shall deduct taxes on cash & stock dividend of its members as per Finance Act of respective year.

#### 19. Utilization of retained earnings:

Profit retain by the company for the purpose of further investment, business operation, BMRE and as well as dividend declaration of upcoming years.

#### Circumstances under which the members of the company may not expect dividend: 20.

Paramount Textile Limited may not declare dividend for the members for the following circumstances:

- At the event of the company making losses or the profits are inadequate.
- Where the company is having requirement of funds for capital allocation, working capital etc.
- BMRE & new Investment opportunities.
- Expansion of existing Business.
- Inadequate availably of cash.
- Any adverse situation which is beyond control by the company.
- Any other reason as may be deemed fit by the board in accordance with The Articles of the company.

#### 21. Unpaid & Unclaimed Dividend:

- The amount of dividend which remain unpaid or unclaimed after one year Paramount Textile Limited shall maintain those unpaid or unclaimed dividend in accordance with regulatory instruction and also disclose the same in the Yearly/quarterly financial statement, Annual Report as well as Website of the company.
- Unpaid & unclaimed stock dividend shall be created to the suspense BO account directly.

#### 22. Settlement of Unpaid or Unclaimed Dividend:

- Dividend which is remain unpaid or unclaimed less than three year's Paramount Textile Limited shall settle the same as per company's internal policy upon getting claim from the member time to time.
- Dividend which is remain unpaid or unclaimed more than three year's Paramount Textile Limited shall settle the same in accordance with the regulatory instruction upon getting claim from the member time to time.

#### 23. **Dividend Compliance Report:**

Paramount Textile Limited shall submit dividend compliance report to the Commission & Exchange in accordance prescribed format of commission within stipulated time and also disclose the same in the website of the company.

#### 24. General:

This policy would be amendment in accordance with the Statutory & Regulatory Rules and Regulation time to time and Paramount Textile Limited also reserve its right to alter, modify, add, delete or amend any of the provision of this policy by Board of Directors.

#### 25. Discloser:

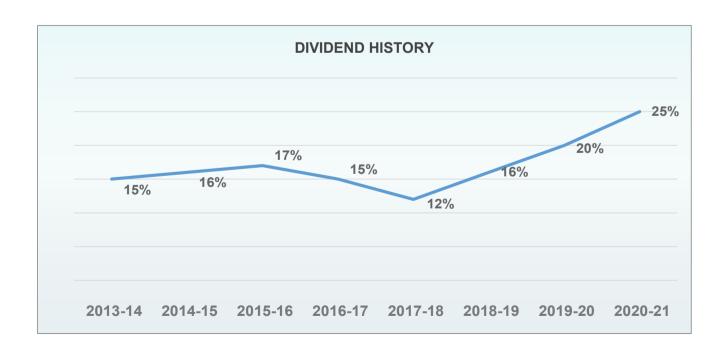
Paramount Textile Limited shall disclose the dividend disbursement policy in its website as well as Annual Report for the all stakeholders.

# **DIVIDEND HISTORY:**

Paramount textile is an investor friendly organization. The board of directors of the company always maintain a consistent rate to declare dividend to the shareholders. In 2020-2021 the board of directors of the company sacrifice their cash dividend to declare a standard dividend to all general shareholders during the worldwide pandemic.

Dividend Declaration history of Paramount Textile Limited as follows:

Vaan	Dividend		7.4.1
Year	Cash	Stock	Total
2013-14	-	15%	15%
2014-15	16%	-	16%
2015-16	10%	7%	17%
2016-17	5%	10%	15%
2017-18	7%	5%	12%
2018-19	7%	9%	16%
2019-20	15% only for General Shareholders	5%	20%
2020-21	20% (Recommended) only for General Shareholders	5% (Recommended)	25%



# **DIVIDEND COMPLIANCE REPORT (2019-2020)**

	Report Distribution Compliance Report			
Under Clause (6) of the Directive No.BSEC/CMRRCD/2021 -386/03,dated:14/01/2021				
1	Name of the Issuer/Securities/Mutual Fund	Paramount Textile Limited		
2	Particulars of Issuer DP	428		
	Type of the Dividend (Annual/ Interim)	a) Americal / h) Interview		
3	(Put tick mark (a) on the recommended option)	a) Annual √ b) Interim		
4	Whether audited or not for Interim Dividend	a) Audited b) Unaudited		
4	(Put tick mark (a) on the recommended option)	2, 7, 13, 103		
5	Date of recommendation of Dividend by the Board of	28.10.2020		
	Directors/Trustee(Enclose Copy of PSI)			
	Whether Dividend recommended other than directors or			
6	sponsors or any other classes	a) Yes √ b) No		
7	(Put tick mark (a) on the recommended option)  Record date for entitlement	18.11.2020		
	Record date for entitlement	a) Cash Dividend: 15% (only for General		
8	Rate of Dividend recommendation by the Board of	Shareholders)		
	Directors/Trustee	b) Bonus/Stock Dividend: 05%		
	Dividend recommended -Type			
9	(Put tick mark (a) on the recommended option)	a) Cash $\sqrt{}$ b) Stock $\sqrt{}$		
10	Securities/mutual fund traded under which categories	,		
	(Put tick mark (a) on the recommended option)	a)A √ b) c) d) e)		
	Date of transfer to a separate bank account (pls. mention bank	A) Date of Cash Dividend Transfer: 10.01.2021,		
11	details) or provisional credit of shares/units by CDBL	Bank: Eastern Bank Ltd, A/C No. 1041220488523, Branch: 100 Gulshan avenue		
'''		B) Date of Credit of Shares/units by CDBL:		
10		05.01.2021		
12	Date of approval of Dividend at AGM	12.12.2020		
13	Rate of Dividend approved at AGM -details at Annexure, (in any	a) Cash Dividend: 15% (only for General		
	change)	Shareholders) b) Bonus/Stock Dividend: 05%		
14	Date of commencement of disbursement of Cash and Stock	,		
	dividend	11.01.2021 & 05.01.2021		
	Mode of disbursement of cash dividend	DESTRUCTION OF THE STATE OF THE		
15	(Put tick mark (a) on the recommended option)	a) BEFTN √ B) Bank Transfer √		
10		C) MFC d) Dividend warrant e) Any other $\sqrt{}$		
		mode — —		
16	Date of completion of disbursement of cash Dividend and Stock	A) Date of Cash Dividend Transfer: 10.01.2021		
16	Dividend [Enclose Bank statements and Corporate Action processing Report (DP70)]	B) Date of Credit of Shares/units by CDBL: 05.01.2021		
17	Paid-up-capital of the issuer-before corporate action/entitlement	1,476,948,140		
18	Numbers of securities/shares outstanding -before corporate action/e			
	Transcriber of coodinates of action and persons action and	a) Cash Dividend Tk. 86594630.20		
40		(Included Tax & Faction Amount)		
19	Total cash in taka or stock (nos. shares) dividend as per	b) Bonus/Stock Dividend: 7,384,741		
	corporate declaration	Shares		
20	Distribution/disbursement details of Cash & Stock Dividend:	Stock		
	(30.06.2020)	Cash (Tk) (nos) Annexures		
	A. Mode of Dividend Payment/credit for the concerned year:			
	a) through BEFTN or directly credited to respective BO	19,082,695.23 7,384,708		
	B) through Bank Transfer other than entitled BO -Margin Loan	53,464,542.900		
	C) through Bank Transfer	1,103,094.02		
	d) through Mobile Financial Service (MFS)			

	e) through any other mode as approved by Bangladesh Bank			
	f) through transfer to Suspense Account for dematerialized			
	Shares (BO wise detailed with reason should be maintained			
	and submitted)		33	
	g) through issuance of Dividend warrant or issue of Shares			
	to Suspense Account for Non -dematerialized securities	1,991,812.84		
21	Total Dividend paid/credited for the concerned year	74,730,104.69	7,384,708	
22	Total unpaid/undistributed Dividend/accrued during the period (19-20)	832,040.30	33	
	Total unpaid/undistributed Dividend/accrued as on 1st day of	002,010.00	00	
23	Accounting year (as per Audited Accounts)	2,787,708.02	594	
	Transfer to suspense Account for Demate Shares or any other	2,707,700.02	001	
24	reasons during concerned year			
	A. Mode of Dividend Receipts/payment/credit for the previous			
	years:			
	a)through BEFTN directly credited to respective BO	27,180,222.77	12,194,955.61	
	b)through Bank Transfer	366,633.94	12,101,000.01	
	C) through Mobile Financial Service (MFS)	000,000.01		
	d) through any other mode as approved by Bangladesh Bank			
	(Dividend warrant)	54,245,650.50		
	e)through transfer to/from Suspense Account for Demate	01,210,000.00		
	Shares or any other reasons		29	
	f)through issuance of Dividend Warrant or issue of shares to		23	
	Suspense Account for non-dematerialized			
	securities/shares/units			
	g)transfer of cash or stocks to the fund as prescribed or directed			
	by commission after 3 years or forfeit of share to Suspense			
	Account for non-dematerialized securities			
25	Total Dividend paid/credited for previous years:	81,463,345.34	12,194,955.61	
	Total Billiagia palaroroatica ist providad years.	01,100,010.01	12,101,000.01	
	Total unpaid/undistributed Dividend for previous years (23+24 -			
26	25) Taka/Nos	3,116,869.89	623	
27	Grand Total of unpaid/undistributed Dividend (22+26)	3,948,909.89	656	
	Aging of grand Total of unpaid/undistributed Dividend for	5,515,555.55	555	
28	previous years:			
	More than 3 years; balance	23,13,280.34	356	
	More than 4 years; balance	12,01,668.96	330	
	More than 5 years & above ; balance	0	280	
	Total of unpaid/undistributed Dividend for previous years	31,16,869.89	656	
	(Supporting bank statement and balances of securities with	01,10,000.09	000	
	the Depository)			
	and Depository)			
Not	Le: Issuer shall maintain BO wise details information for all transfers	/credit to suspend	led	
	e. Issuer shall maintain bo wise details "illioffiation for all transiers ounts	soledit to suspend	lou	

Accounts

With reasons and submit along with bank statements and other supporting documents. The issuer shall fill up all the applicable fields.

Authorize Signature with seal Reporting Date: 31 August 2021 (With name & designation)

# INDEPENDENT AUDITOR'S REPORT

To the Shareholders of Paramount Textile Limited Report on the Audit of the Financial Statements



**Chartered Accountants** 

## **Opinion**

We have audited the financial statements of Paramount Textile Limited (the Company), which comprise the statement of financial position as at 30 June 2021, and the statement of profit or loss and other comprehensive income, statement of changes in equity and statement of cash flows for the year then ended, and notes to the financial statements, including a summary of significant accounting policies.

In our opinion, the accompanying financial statements present fairly, in all material respects, the financial position of the Company as at 30 June 2021, and its financial performance and its cash flows for the year then ended in accordance with International Financial Reporting Standards (IFRSs), the Companies Act 1994 and other applicable laws and regulations.

## **Basis for Opinion**

We conducted our audit in accordance with International Standards on Auditing (ISAs). Our responsibilities under those standards are further described in the Auditor's Responsibilities for the Audit of the Financial Statements section of our report. We are independent of the Company in accordance with the International Ethics Standards Board for Accountants' Code of Ethics for Professional Accountants (IESBA Code) and the Institute of Chartered Accountants of Bangladesh (ICAB) Bye Laws. We believe that the audit evidence we have obtained is sufficient and appropriate to provide a basis for our opinion.

## **Key Audit Matters**

Key audit matters are those matters that in our professional judgment, were of most significance in our audit of the financial statements of the current period. These matters were addressed in the context of our audit of the financial statements as a whole, and in forming our opinion thereon, and we do not provide a separate opinion on these matters.

Risk	Our response to the risk
Revenue R	Recognition
Revenue from sale of goods are measured at fair value of consideration received or receivable net off return and allowance trade discount volume rebates exclusive of VAT. Some of the sales contracts contain various performance obligation and management exercises judgment to determine timing of revenue recognition i.e. over time or a point in time.  See Note No. 25.00 to the financial statements	<ul> <li>Principal audit procedures:</li> <li>Obtained an understanding of the various revenue streams and nature of sales contracts entered into by the Company.</li> <li>Evaluated the design of internal controls relating to identification of performance obligations and determining timing of revenue recognition.</li> <li>Selected a sample of contracts and through inspection of evidence of performance of these controls, tested the operating effectivenes of the internal controls relating to the identification of performance obligations and timing of revenue recognition.</li> <li>Selected a sample of contracts and reassessed contractual terms to determine adherence to the requirements of the accounting standard.</li> </ul>

# Valuation of Property, Plant and Equipment

The carrying value of the Property, Plant and Equipment (PPE) was Tk. 2,918,297,188 as at 30 June, 2021. Expenditures are capitalized if they create new assets or enhance the existing assets and expensed if they relate to repair or maintenance of the Classification of the expenditures involves judgment. The useful lives of PPE items are based on management's estimates regarding the period during which the assets or its significant components will The estimates are based on used. historical experience and market practice take into consideration the physical condition of the assets.

The valuation of PPE was identified as a key audit matter due to the significance of this balance to the financial statements and that there is significant measurement uncertainty involved in this valuation.

See Note No. 5.00 to the financial statements

Our audit included the following procedure:

- We assessed whether the accounting policies in relation to the capitalization of expenditures are in compliance with IAS 16 and found them to be consistent.
- We inspected a sample of invoices and L/C documents to determine whether the classification between capital and revenue expenditure was appropriate.
- We evaluated whether the useful lives determined and applied by the management were in line with historical experience and the market practice.
- We checked whether the depreciation of PPE items was commenced timely, by comparing the date of the reclassification from capital work in progress to ready for use, with the date of the act of completion of the work.

## Valuation of Inventory

The inventory of Tk. 3,258,512,716 as at 30 June, 2021 held in factory. Inventories are carried at the lower of cost and net realizable value.

As a result, the management apply judgment in determining the appropriate values for slow-moving or obsolete items.

Since the value of Inventory is significant to the Financial Statements and there is significant measurement uncertainty involved in this valuation, the valuation of inventory was significant to our audit.

See Note No. 9.00 to the financial statements

We challenged the appropriateness of management's assumptions applied in calculating the value of the inventory provisions by:

- evaluating the design and implementation of key inventory controls operating across the company;
- attending in surprise inventory counts and reconciling the count results to the inventory listings to test the completeness of data;
- comparing the net realizable value obtained through a detailed review of sales subsequent to the year-end, to the cost price of a sample of inventories and comparison to the associated provision to assess whether inventory provisions are complete;
- reviewing the historical accuracy of inventory provisioning, and the level of inventory write-offs during the year.

# Measurement of Deferred Tax Liability

The company reports net deferred tax liability to totaling Tk. 18,377,422 as at 30 June 2021.

We obtained an understanding, evaluated the design and tested the operational effectiveness of the company's key controls over the recognition and measurement of DTLs and the assumptions used in estimating the company's future taxable income.



Significant judgment is required in relation to deferred tax liabilities as it is probable that taxable profit will be reduced against which the taxable temporary differences can be recognized over a number of years.

See Note No. 18.00 to the financial statements

We also assessed the completeness and accuracy of the data used for the estimations of future taxable income.

We involved tax specialists to assess key assumptions, controls, recognition and measurement of DTL's.

Finally assessed the appropriateness and presentation of disclosures against IAS 12 Income Tax.

#### **Other Information**

Management is responsible for the other information. The other information comprises all of the information in the Annual Report other than the financial statements and our auditor's report thereon.

Our opinion on the financial statements does not cover the other information and we do not express any form of assurance conclusion thereon.

In connection with our audit of the financial statements, our responsibility is to read the other information and, in doing so, consider whether the other information is materially inconsistent with the financial statements or our knowledge obtained in the audit or otherwise appears to be materially misstated. If, based on the work we have performed, we conclude that there is a material misstatement of this other information, we are required to report that fact. We have nothing to report in this regard.

# Responsibilities of Management and Those Charged with Governance for the Financial Statements

Management is responsible for the preparation of financial statements in accordance with IFRSs, the Companies Act 1994, the Security and Exchange Rules 1987 and other applicable laws and regulations and for such internal control as management determines is necessary to enable the preparation of financial statements that are free from material misstatement, whether due to fraud or error. In preparing the financial statements, management is responsible for assessing the Company's ability to continue as a going concern, disclosing, as applicable, matters related to going concern and using the going concern basis of accounting unless management either intends to liquidate the Company or to cease operations, or has no realistic alternative but to do so.

Those charged with governance are responsible for overseeing the Company's financial reporting process.

# **Auditor's Responsibilities for the Audit of the Financial Statements**

Our objectives are to obtain reasonable assurance about whether the financial statements as a whole are free from material misstatement, whether due to fraud or error, and to issue an auditor's report that includes our opinion. Reasonable assurance is a high level of assurance, but is not a guarantee that an audit conducted in accordance with ISAs will always detect a material misstatement when it exists. Misstatements can arise from fraud or error and are considered material if, individually or in the aggregate, they could reasonably be expected to influence the economic decisions of users taken on the basis of these financial statements.

As part of an audit in accordance with ISAs, we exercise professional judgment and maintain professional skepticism throughout the audit. We also

\* Identify and assess the risks of material misstatement of the financial statements, whether due to fraud or error, design and perform audit procedures responsive to those risks, and obtain audit evidence that is sufficient and appropriate to provide a basis for our opinion. The risk of not detecting a material misstatement resulting from fraud is higher than for one resulting from error, as fraud may involve collusion, forgery, intentional omissions, misrepresentations, or the override of internal control.



- \* Obtain an understanding of internal control relevant to the audit in order to design audit procedures that are appropriate in the circumstances, but not for the purpose of expressing an opinion on the effectiveness of the Company's internal control.
- \* Evaluate the appropriateness of accounting policies used and the reasonableness of accounting estimates and related disclosures made by management.
- \* Conclude on the appropriateness of management's use of the going concern basis of accounting and, based on the audit evidence obtained, whether a material uncertainty exists related to events or conditions that may cast significant doubt on the Company's ability to continue as a going concern. If we conclude that a material uncertainty exists, we are required to draw attention in our auditor's report to the related disclosures in the financial statements or, if such disclosures are inadequate, to modify our opinion. Our conclusions are based on the audit evidence obtained up to the date of our auditor's report. However, future events or conditions may cause the Company to cease to continue as a going concern.
- \* Evaluate the overall presentation, structure and content of the financial statements, including the disclosures, and whether the financial statements represent the underlying transactions and events in a manner that achieves fair presentation.

We communicate with those charged with governance regarding, among other matters, the planned scope and timing of the audit and significant audit findings, including any significant deficiencies in internal control that we identify during our audit.

We also provide those charged with governance with a statement that we have complied with relevant ethical requirements regarding independence, and to communicate with them all relationships and other matters that may reasonably be thought to bear on our independence, and where applicable, related safeguards.

From the matters communicated with those charged with governance, we determine those matters that were of most significance in the audit of the financial statements of the current period and are therefore the key audit matters. We describe these matters in our auditor's report unless law and regulation precludes public disclosure about the matter or when, in extremely rare circumstances, we determine that a matter should not be communicated in our report because the adverse consequences of doing so would reasonably be expected to outweigh the public interest benefits of such communication.

#### Report on Other Legal and Regulatory Requirements

In accordance with the Companies Act 1994 and the Securities and Exchange Rules 1987, we also report the following:

- a) We have obtained all the information and explanation which to the best of our knowledge and belief were necessary for the purpose of our audit and made due verification thereof;
- b) In our opinion, proper books of account as required by law have been kept by the Company so far as it appeared from our examination of those books;
- The statement of financial position and statement of profit or loss and other comprehensive income with the report are in agreement with the books of account and returns; and
- d) The expenditure incurred was for the purpose of the Company's business.

Signed for and on behalf of **MABS & J Partners**Chartered Accountants

Dated: Dhaka, 28 October 2021



C R Mazumder FCA Managing Partner ICAB Enrollment No.178 DVC No. 2111080178AS453457

# PARAMOUNT TEXTILE LIMITED STATEMENT OF FINANCIAL POSITION

As at June 30, 2021

**Amount in BDT** 

ASSETS A. Non-current assets Property, plant and equipment Capital working progress 6.00 1,066,343,354 1,052,832,90 1,066,343,354 1,052,833,318 1,052,833,318 B. Current assets Investment in Associates  B. Current assets Inventories 9,00 1,066,343,354 490,585,290 495,540,698 495,540,698 490,585,290 495,540,698 495,540,698 490,582,290 495,540,698 490,582,290 495,540,698 490,582,290 495,540,698 490,582,290 495,540,698 4807,221,385 3,833,568,269 1,052,33,318 3,833,568,269 1,052,33,568,269 1,052,33,568,269 1,052,33,568,269 1,052,33,568,269 1,052,33,568,269 1,052,33,568,269 1,052,368,300 1,052,33,568,269 1,052,368,300 1,052,33,568,269 1,052,33,568,269 1,052,368,300 1,052,33,568,269 1,052,368,300 1,052,368,300 1,052,368,300 1,052,368,300 1,052,368,300 1,052,368,300 1,052,368,300 1,052,368,300 1,052,368,300 1,052,368,300 1,052,368,300 1,052,368,300 1,052,368,300 1,052,368,300 1,052,368,300 1,056,34,354 1,056,34,354 1,056,34,354 1,056,34,354 1,056,34,354 1,056,34,354 1,056,34,354 1,056,34,354 1,056,34,354 1,056,34,354 1,056,363 1,052,368,363 1,052,368,369 1,052,368,369 1,052,368,369 1,052,368,369 1,052,368,369 1,052,368,369 1,052,368,369 1,052,368,369 1,052,368,369 1,052,368,369 1,052,368,369 1,052,368,369 1,052,368,369 1,052,368,369 1,052,368,369 1,052,368,369 1,056,368,369 1,056,368,369 1,056,368,369 1,056,368,369 1,056,368,369 1,056,368,369 1,056,368,369 1,056,368,369 1,056,368,369 1,056,368,369 1,056,368,369 1,056,368,369 1,056,368,369 1,056,368,369 1,056,368,369 1,056,368,369 1,056,368,369 1,056,368,369 1,056,368,369 1,056,368,369 1,056,368,369 1,056,368,369 1,056,368,369 1,056,368,369 1,056,368,369 1,056,368,369 1,056,368,369 1,056,368,369 1,056,368,369 1,056,368,369 1,056,368,369 1,056,368,369 1,056,368,369 1,056,368,369 1,056,368,369 1,056,368,369 1,056,368,369 1,056,368,369 1,056,368,369 1,056,368,369 1,056,368,369 1,056,368,369 1,056,368,369 1,056,368,369 1,056,368,369 1,056,368,369 1,056,368,369 1,056,368,369 1,056,368,369 1,056,368,369 1,056,368,369 1,056,368,369 1,056,368,369 1,056,368,369 1,056,368,369 1,0	Particulars	Notes	30.06.2021	30.06.2020
Property, plant and equipment	ASSETS			
Capital working progress         6.00         1,066,343,354         526,119,512           Investment property         7.00         490,585,290         495,540,698           Investment in Associates         8.00         1,066,340,263         1,052,333,318           B. Current assets         4,807,221,385         3,258,512,716         2,703,235,756           Inventories         9.00         3,258,512,716         2,703,235,756         675,893,376           Advance, deposits & prepayments         11.00         643,611,506         675,893,376         341,830,652           Other receivables         12.00         1,568,000         5,617,792         57,361,269           Investments         13.00         175,890,252         57,361,269         69,138,124         49,629,424           TOTAL ASSETS (A+B)         10,967,047,480         8,895,367,938         8,895,367,938           EQUITY AND LIABILITIES         2         4,224,794,130         3,582,631,598           Ordinary share capital         15.00         1,550,795,550         1,476,948,140           Share premium         16.00         1,807,745,699         1,359,207,917           Tax holiday reserve         17.00         9,635,669         1,359,207,917           D. Deferred tax liability         18.00 <td< th=""><th>A. Non-current assets</th><th></th><th>6,159,826,095</th><th>5,061,799,669</th></td<>	A. Non-current assets		6,159,826,095	5,061,799,669
Investment property   7.00	Property, plant and equipment	5.00	2,918,297,188	2,987,306,142
Investment in Associates		6.00		
B. Current assets				
Inventories	Investment in Associates	8.00	1,684,600,263	1,052,833,318
Inventories	B. Current assets		4,807,221,385	3,833,568,269
Trade receivables	Inventories	9.00		
Other receivables Investments         12.00         1,568,000         5,617,792         57,361,269         57,361,269         57,361,269         57,361,269         57,361,269         57,361,269         49,629,424         49,629,424         49,629,424         49,629,424         49,629,424         49,629,424         49,629,424         49,629,424         49,629,424         49,629,424         49,629,424         49,629,424         49,629,424         49,629,424         49,629,424         49,629,424         49,629,424         49,629,424         49,629,424         49,629,424         49,629,424         49,629,424         49,629,424         49,629,424         49,629,424         49,629,424         49,629,424         49,629,424         49,629,424         49,629,424         49,629,424         49,629,424         49,629,424         49,629,424         49,629,424         49,629,424         49,629,424         49,629,424         49,629,424         49,629,424         49,629,424         49,629,424         49,629,424         49,629,424         49,629,424         49,629,424         49,629,424         49,629,424         49,629,424         49,629,424         49,629,424         49,629,424         49,629,424         49,629,424         49,629,424         49,629,424         49,629,424         41,629,629,424         41,60,60,600         41,60,60,600         49,629,424         49,629,424	Trade receivables	10.00		
Total Assets (A+B)	Advance, deposits & prepayments	11.00	643,611,506	341,830,652
Cash & cash equivalents       14.00       69,138,124       49,629,424         TOTAL ASSETS (A+B)       10,967,047,480       8,895,367,938         EQUITY AND LIABILITIES C. Capital and reserves       4,224,794,130       3,582,631,598         Ordinary share capital Share premium Retained earnings       15.00       1,550,795,550       1,476,948,140         Share premium Patholiday reserve       16.00       540,000,000       540,000,000         Retained earnings       1,860,745,769       1,359,207,917         Tax holiday reserve       17.00       69,635,669       1,359,207,917         D. Deferred tax liability       18.00       18,377,422       12,127,087         E. Non-current liabilities       2,518,244,175       1,693,603,203         Long term loan       19.00       2,518,244,175       1,693,603,203         F. Current liabilities       4,205,631,751       3,607,006,050         Trade and other payables       20.00       52,780,514       312,056,363         Liability for expenses       21.00       3,684,479,320       2,686,229,688         Current portion of long term loan       23.00       271,838,182       418,254,704         Income tax provision       24.00       28,503,145       24,479,633	Other receivables	12.00	1,568,000	5,617,792
TOTAL ASSETS (A+B)         10,967,047,480         8,895,367,938           EQUITY AND LIABILITIES C. Capital and reserves         4,224,794,130         3,582,631,598           Ordinary share capital Share premium Retained earnings Tax holiday reserve D. Deferred tax liability         15.00         1,550,795,550         1,476,948,140           Tax holiday reserve D. Deferred tax liability         17.00         69,635,669         1,359,207,917           E. Non-current liabilities         17.00         69,635,669         2,858,399           E. Non-current liabilities         2,518,244,175         1,693,603,203           Long term loan         19.00         2,518,244,175         1,693,603,203           F. Current liabilities         4,205,631,751         3,607,006,050           Trade and other payables         21.00         52,780,514         169,985,662           Liability for expenses         21.00         168,030,591         368,479,320         2,686,229,688           Current portion of long term loan         23.00         271,838,182         418,254,704           Income tax provision         24.00         28,503,145         24,479,633           TOTAL EQUITY AND LIABILITIES (C+D+E+F)	Investments	13.00		57,361,269
EQUITY AND LIABILITIES         C. Capital and reserves       4,224,794,130       3,582,631,598         Ordinary share capital       15.00       1,550,795,550       1,476,948,140         Share premium       16.00       540,000,000       540,000,000         Retained earnings       1,860,745,769       1,359,207,917         Tax holiday reserve       203,617,141       203,617,141       203,617,141         Holding gain reserve       17.00       69,635,669       2,858,399         D. Deferred tax liability       18.00       18,377,422       12,127,087         E. Non-current liabilities       2,518,244,175       1,693,603,203         Long term loan       19.00       52,780,514       1,693,603,203         F. Current liabilities       20.00       52,780,514       312,056,363         Liability for expenses       21.00       168,030,591       369,603,603         Short term loan       22.00       3,684,479,320       2,686,229,688         Current portion of long term loan       23.00       271,838,182       418,254,704         Income tax provision       24.00       28,503,145       24,479,633	Cash & cash equivalents	14.00	69,138,124	49,629,424
C. Capital and reserves       4,224,794,130       3,582,631,598         Ordinary share capital       15.00       1,550,795,550       1,476,948,140         Share premium       16.00       540,000,000       540,000,000         Retained earnings       203,617,141       203,617,141         Tax holiday reserve       17.00       69,635,669       2,858,399         D. Deferred tax liability       18.00       18,377,422       12,127,087         E. Non-current liabilities       2,518,244,175       1,693,603,203         Long term loan       19.00       2,518,244,175       1,693,603,203         F. Current liabilities       4,205,631,751       3,607,006,050         Trade and other payables       20.00       52,780,514       165,985,662         Short term loan       22.00       3,684,479,320       2,686,229,688         Current portion of long term loan       23.00       271,838,182       418,254,704         Income tax provision       24.00       28,503,145       24,479,633         TOTAL EQUITY AND LIABILITIES (C+D+E+F)       10,967,047,480       8,895,367,938	TOTAL ASSETS (A+B)		10,967,047,480	8,895,367,938
C. Capital and reserves       4,224,794,130       3,582,631,598         Ordinary share capital       15.00       1,550,795,550       1,476,948,140         Share premium       16.00       540,000,000       540,000,000         Retained earnings       203,617,141       203,617,141         Tax holiday reserve       17.00       69,635,669       2,858,399         D. Deferred tax liability       18.00       18,377,422       12,127,087         E. Non-current liabilities       2,518,244,175       1,693,603,203         Long term loan       19.00       2,518,244,175       1,693,603,203         F. Current liabilities       4,205,631,751       3,607,006,050         Trade and other payables       20.00       52,780,514       165,985,662         Short term loan       22.00       3,684,479,320       2,686,229,688         Current portion of long term loan       23.00       271,838,182       418,254,704         Income tax provision       24.00       28,503,145       24,479,633         TOTAL EQUITY AND LIABILITIES (C+D+E+F)       10,967,047,480       8,895,367,938	EQUITY AND LIABILITIES			
Share premium       16.00       540,000,000       540,000,000         Retained earnings       1,860,745,769       1,359,207,917         Tax holiday reserve       203,617,141       203,617,141         Holding gain reserve       17.00       69,635,669       2,858,399         D. Deferred tax liability       18.00       18,377,422       12,127,087         E. Non-current liabilities       2,518,244,175       1,693,603,203         Long term loan       19.00       2,518,244,175       1,693,603,203         F. Current liabilities       4,205,631,751       3,607,006,050         Trade and other payables       20.00       52,780,514       312,056,363         Liability for expenses       21.00       168,030,591       368,4479,320         Short term loan       22.00       3,684,479,320       2,686,229,688         Current portion of long term loan       23.00       271,838,182       418,254,704         Income tax provision       24.00       28,503,145       24,479,633    TOTAL EQUITY AND LIABILITIES (C+D+E+F)	· ·		4,224,794,130	3,582,631,598
Share premium       16.00       540,000,000       540,000,000         Retained earnings       1,860,745,769       203,617,141       203,617,141         Holding gain reserve       17.00       69,635,669       2,858,399         D. Deferred tax liability       18.00       18,377,422       12,127,087         E. Non-current liabilities       2,518,244,175       1,693,603,203         Long term loan       19.00       2,518,244,175       1,693,603,203         F. Current liabilities       4,205,631,751       3,607,006,050         Trade and other payables       20.00       52,780,514       312,056,363         Liability for expenses       21.00       168,030,591       368,4479,320         Short term loan       22.00       3,684,479,320       2,686,229,688         Current portion of long term loan       23.00       271,838,182       418,254,704         Income tax provision       24.00       28,503,145       24,479,633     TOTAL EQUITY AND LIABILITIES (C+D+E+F)	Ordinantahara canital	45.00	1 550 705 550	1 476 040 440
Retained earnings       1,860,745,769       1,359,207,917         Tax holiday reserve       17.00       69,635,669       2,858,399         D. Deferred tax liability       18.00       18,377,422       12,127,087         E. Non-current liabilities       2,518,244,175       1,693,603,203         Long term loan       19.00       2,518,244,175       1,693,603,203         F. Current liabilities       4,205,631,751       3,607,006,050         Trade and other payables       20.00       52,780,514       312,056,363         Liability for expenses       21.00       168,030,591       3165,985,662         Short term loan       22.00       3,684,479,320       2,686,229,688         Current portion of long term loan       23.00       271,838,182       418,254,704         Income tax provision       24.00       28,503,145       24,479,633     TOTAL EQUITY AND LIABILITIES (C+D+E+F)  8,895,367,938				
Tax holiday reserve       203,617,141       203,617,141       203,617,141       203,617,141       203,617,141       203,617,141       203,617,141       203,617,141       2,858,399       2,858,399       2,858,399       12,127,087       1,693,603,203       12,127,087       1,693,603,203       1,693,603,203       1,693,603,203       1,693,603,203       1,693,603,203       1,693,603,203       1,693,603,203       1,693,603,203       1,693,603,203       1,693,603,203       1,693,603,203       1,693,603,203       1,693,603,203       1,693,603,203       1,693,603,203       1,693,603,203       1,693,603,203       1,693,603,203       1,693,603,203       1,693,603,203       1,693,603,203       1,693,603,203       1,693,603,203       1,693,603,203       1,693,603,203       1,693,603,203       1,693,603,203       1,693,603,203       1,693,603,203       1,693,603,203       1,693,603,203       1,693,603,203       1,693,603,203       1,693,603,203       1,693,603,203       1,693,603,203       1,693,603,203       1,693,603,203       1,693,603,203       1,693,603,203       1,693,603,203       1,693,603,203       1,693,603,203       1,693,603,203       1,693,603,203       1,693,603,203       1,693,603,203       1,693,603,203       1,693,603,203       1,693,603,203       1,693,603,203       1,693,603,203       1,693,603,203       1,693,603,203       1,693,603,203       1,693,603,203		16.00		
Holding gain reserve   17.00   69,635,669   2,858,399   18.00   18,377,422   12,127,087   16,93,603,203   16,93,603,203   16,93,603,203   16,93,603,203   16,93,603,203   16,93,603,203   16,93,603,203   16,93,603,203   16,93,603,203   16,93,603,203   16,93,603,203   16,93,603,203   16,93,603,203   16,93,603,203   16,93,603,203   16,93,603,203   16,93,603,203   16,93,603,203   16,93,603,203   16,93,603,203   16,93,603,203   16,93,603,203   16,93,603,203   16,93,603,203   16,93,603,203   16,93,603,203   16,93,603,203   16,93,603,203   16,93,603,203   16,93,603,203   16,93,603,203   16,93,603,203   16,93,603,203   16,93,603,203   16,93,603,203   16,93,603,203   16,93,603,203   16,93,603,203   16,93,603,203   16,93,603,203   16,93,603,203   16,93,603,203   16,93,603,203   16,93,603,203   16,93,603,203   16,93,603,203   16,93,603,203   16,93,603,203   16,93,603,203   16,93,603,203   16,93,603,203   16,93,603,203   16,93,603,203   16,93,603,203   16,93,603,203   16,93,603,203   16,93,603,203   16,93,603,203   16,93,603,203   16,93,603,203   16,93,603,203   16,93,603,203   16,93,603,203   16,93,603,203   16,93,603,203   16,93,603,203   16,93,603,203   16,93,603,203   16,93,603,203   16,93,603,203   16,93,603,203   16,93,603,203   16,93,603,203   16,93,603,203   16,93,603,203   16,93,603,203   16,93,603,203   16,93,603,203   16,93,603,203   16,93,603,203   16,93,603,203   16,93,603,203   16,93,603,203   16,93,603,203   16,93,603,203   16,93,603,203   16,93,603,203   16,93,603,203   16,93,603,203   16,93,603,203   16,93,603,203   16,93,603,203   16,93,603,203   16,93,603,203   16,93,603,203   16,93,603,203   16,93,603,203   16,93,603,203   16,93,603,203   16,93,603,203   16,93,603,203   16,93,603,203   16,93,603,203   16,93,603,203   16,93,603,203   16,93,603,203   16,93,603,203   16,93,603,203   16,93,603,203   16,93,603,203   16,93,603,203   16,93,603,203   16,93,603,203   16,93,603,203   16,93,603,203   16,93,603,203   16,93,603,203   16,93,603,203   16,93,603,203   16,93,603,203   16,93,603,203   16,93,603,203   16				
D. Deferred tax liability       18.00       18,377,422       12,127,087         E. Non-current liabilities       2,518,244,175       1,693,603,203         Long term loan       19.00       2,518,244,175       1,693,603,203         F. Current liabilities       4,205,631,751       3,607,006,050         Trade and other payables       20.00       52,780,514       312,056,363         Liability for expenses       21.00       168,030,591       165,985,662         Short term loan       22.00       3,684,479,320       2,686,229,688         Current portion of long term loan       23.00       271,838,182       418,254,704         Income tax provision       24.00       28,503,145       8,895,367,938		17 00		
Long term loan       19.00       2,518,244,175       1,693,603,203         F. Current liabilities       4,205,631,751       3,607,006,050         Trade and other payables       20.00       52,780,514       312,056,363         Liability for expenses       21.00       168,030,591       165,985,662         Short term loan       22.00       3,684,479,320       2,686,229,688         Current portion of long term loan       23.00       271,838,182       418,254,704         Income tax provision       24.00       28,503,145       24,479,633				
F. Current liabilities  Trade and other payables Liability for expenses Short term loan Current portion of long term loan Income tax provision  TOTAL EQUITY AND LIABILITIES (C+D+E+F)  4,205,631,751 3,607,006,050  52,780,514 168,030,591 165,985,662 22.00 3,684,479,320 271,838,182 271,838,182 28,503,145  10,967,047,480  8,895,367,938	E. Non-current liabilities		2,518,244,175	1,693,603,203
Trade and other payables       20.00       52,780,514       312,056,363         Liability for expenses       21.00       168,030,591       165,985,662         Short term loan       22.00       3,684,479,320       2,686,229,688         Current portion of long term loan       23.00       271,838,182       418,254,704         Income tax provision       24.00       28,503,145       24,479,633             TOTAL EQUITY AND LIABILITIES (C+D+E+F)       10,967,047,480       8,895,367,938	Long term loan	19.00	2,518,244,175	1,693,603,203
Liability for expenses       21.00       168,030,591       165,985,662         Short term loan       22.00       3,684,479,320       2,686,229,688         Current portion of long term loan       23.00       271,838,182       418,254,704         Income tax provision       24.00       28,503,145       24,479,633             TOTAL EQUITY AND LIABILITIES (C+D+E+F)       10,967,047,480       8,895,367,938	F. Current liabilities		4,205,631,751	3,607,006,050
Liability for expenses       21.00       168,030,591       165,985,662         Short term loan       22.00       3,684,479,320       2,686,229,688         Current portion of long term loan       23.00       271,838,182       418,254,704         Income tax provision       24.00       28,503,145       24,479,633             TOTAL EQUITY AND LIABILITIES (C+D+E+F)       10,967,047,480       8,895,367,938	Trade and other payables	20.00	52,780.514	312,056,363
Short term loan       22.00       3,684,479,320       2,686,229,688         Current portion of long term loan       23.00       271,838,182       418,254,704         Income tax provision       24.00       28,503,145       24,479,633             TOTAL EQUITY AND LIABILITIES (C+D+E+F)       10,967,047,480       8,895,367,938				
Current portion of long term loan       23.00       271,838,182       418,254,704         Income tax provision       24.00       28,503,145       24,479,633             TOTAL EQUITY AND LIABILITIES (C+D+E+F)       10,967,047,480       8,895,367,938		22.00		
TOTAL EQUITY AND LIABILITIES (C+D+E+F) 10,967,047,480 8,895,367,938		23.00	271,838,182	418,254,704
	Income tax provision	24.00	28,503,145	24,479,633
Net asset value (NAV) per share ( Restated 2020) 38.00 27.24 23.10	TOTAL EQUITY AND LIABILITIES (C+D+E+F)		10,967,047,480	8,895,367,938
	Net asset value (NAV) per share ( Restated 2020)	38.00	27.24	23.10

The annexed notes form an integral part of these financial statements.

Chairman

**Managing Director** 

**Company Secretary** 

Signed as per our annexed report of even date

Signed for and on behalf of MABS & J Partners
Chartered Accountants

Dated: 28 October 2021, Dhaka



C R Mazumder FCA
Managing Partner
ICAB Enrollment No.178
DVC No. 2111080178AS453457

# PARAMOUNT TEXTILE LIMITED

# STATEMENT OF COMPREHENSIVE INCOME For the year ended June 30, 2021

#### **Amount in BDT**

Particulars	Notes	For the year	For the year
		30.06.2021	30.06.2020
Revenue	25.00	5,020,706,859	5,153,734,276
Cost of sales	26.00	(4,246,967,015)	(4,357,656,974)
Gross profit		773,739,844	796,077,302
Operating Expenses		(239,156,063)	(244,446,896)
Distribution costs Administrative expenses	27.00 28.00	(38,484,182) (200,671,881)	(38,402,269) (206,044,627)
Administrative expenses	20.00	(200,071,001)	(200,044,027)
Profit from operations		534,583,782	551,630,406
Finance costs	29.00	(214,427,912)	(219,179,645)
Income from House Rent	30.00	14,134,876	14,457,420
Other income/(loss)	31.00	46,076,220	(3,013,672)
Exchange gain	32.00	2,331,941 (151,884,875)	2,420,310 (205,315,587)
		(131,004,073)	(203,313,301)
Profit before WPPF & WF		382,698,907	346,314,819
Contribution to WPPF & WF		(1,511,430)	(1,459,844)
Share of profit of associates	8.001	372,891,945	367,730,561
Profit before tax		754,079,422	712,585,536
Tax expenses		(92,191,984)	(53,770,664)
Income tax	33.00	(85,941,649)	(42,127,460)
Deferred tax expense	34.00	(6,250,335)	(11,643,204)
Net profit after tax Other comprehensive income		661,887,438	658,814,872
Unrealized gain on investment in shares	35.00	66,777,270	14,809,318
Total comprehensive income		728,664,708	673,624,191
•			
Basic earnings per share( Restated 2020)	36.00	4.27	4.25

The annexed notes form an integral part of these financial statements.

Chairman **Managing Director** 

**Company Secretary** 

Signed as per our annexed report of even date

Signed for and on behalf of MABS & J Partners
Chartered Accountants

C R Mazumder FCA

Managing Partner ICAB Enrollment No.178
DVC No. 2111080178AS453457

nternational

Dated: 28 October 2021, Dhaka

# PARAMOUNT TEXTILE LIMITED

# STATEMENT OF CASH FLOWS As at June 30, 2021

#### **Amount in BDT**

A) Cash flows from operating activities Cash received from operating activities Cash received from customer Cash received from House rent Cash received from other income  Cash paid for operating activities Cash paid to suppliers Wages, salaries & other benefits Factory overhead Administrative overhead Distribution costs Financial charges Advance, deposits & pre-payments Advance, security deposit receipt Exchange loss/(gain) Income tax  B) Cash flows from investing activities Payment of investment in Associates Dividend Receipt from Associates Payment against property, plant, euipment and CWIP  30.06.2021  5,038,099,448 24,242,472 3,097,833  5,065,439,753  2,524,038,971 663,236,272 2555,612,589 183,953,027 38,484,182 214,427,912 6,675,802 2,227,462 2,227,462 2,227,462 2,231,941) 81,918,137 4,268,242,413	30.06.2020  4,866,146,593 18,035,664 2,887,219  4,887,069,476  2,707,288,327 619,142,911 473,792,468 172,101,485 38,402,269 219,179,645 (13,448,677) (6,876,261) (2,420,310) 46,676,732 4,253,838,589  633,230,887
Cash received from operating activities Cash received from customer Cash received from House rent Cash received from Other income  5,038,099,448 24,242,472 3,097,833   5,065,439,753  Cash paid for operating activities Cash paid to suppliers Wages, salaries & other benefits Factory overhead Administrative overhead Distribution costs Financial charges Advance, deposits & pre-payments Advance, deposits & pre-payments Advance, security deposit receipt Exchange loss/(gain) Income tax  Net cash flows from operating activities Payment of investment in Associates Dividend Receipt from Associates Dividend Receipt from Associates Payment against property, plant, euipment and CWIP  5,038,099,448 24,242,472 3,097,833  5,065,439,753  2,524,038,971 663,236,272 555,612,589 183,953,027 38,484,182 214,427,912 6,675,802 2,227,462 (2,331,941) 81,918,137 4,268,242,413	18,035,664 2,887,219 4,887,069,476 2,707,288,327 619,142,911 473,792,468 172,101,485 38,402,269 219,179,645 (13,448,677) (6,876,261) (2,420,310) 46,676,732 4,253,838,589
Cash received from other income  24,242,472 3,097,833  5,065,439,753  Cash paid for operating activities Cash paid to suppliers Wages, salaries & other benefits Factory overhead Administrative overhead Distribution costs Financial charges Advance, deposits & pre-payments Advance, security deposit receipt Exchange loss/(gain) Income tax  8) Cash flows from operating activities Payment of investment in Associates Dividend Receipt from Associates Payment against property, plant, euipment and CWIP  24,242,472 3,097,833  5,065,439,753  2,524,038,971 663,236,272 555,612,589 183,953,027 38,484,182 214,427,912 6,675,802 2,227,462 (2,331,941) 81,918,137 4,268,242,413  (405,875,000) 147,000,000 (8773,326) (828,638,845)	18,035,664 2,887,219 4,887,069,476 2,707,288,327 619,142,911 473,792,468 172,101,485 38,402,269 219,179,645 (13,448,677) (6,876,261) (2,420,310) 46,676,732 4,253,838,589
Cash received from other income  5,065,439,753  Cash paid for operating activities Cash paid to suppliers Wages, salaries & other benefits Factory overhead Administrative overhead Distribution costs Financial charges Advance, deposits & pre-payments Advance, security deposit receipt Exchange loss/(gain) Income tax  Ret cash flows from operating activities Payment of investment in Associates Dividend Receipt from Associates Payment against property, plant, euipment and CWIP  5,065,439,753  2,524,038,971 663,236,272 555,612,589 183,953,027 38,484,182 214,427,912 6,675,802 2,227,462 2,227,462 2,227,462 (2,331,941) 81,918,137 4,268,242,413  (405,875,000) 147,000,000 147,000,000 (828,638,845)	2,887,219  4,887,069,476  2,707,288,327 619,142,911 473,792,468 172,101,485 38,402,269 219,179,645 (13,448,677) (6,876,261) (2,420,310) 46,676,732 4,253,838,589
Cash paid for operating activities Cash paid to suppliers Wages, salaries & other benefits Factory overhead Administrative overhead Distribution costs Financial charges Advance, deposits & pre-payments Advance, security deposit receipt Exchange loss/(gain) Income tax   Net cash flows from operating activities Payment of investment in Associates Dividend Receipt from Associates Payment against property, plant, euipment and CWIP  5,065,439,753  2,524,038,971 663,236,272 555,612,589 183,953,027 38,484,182 214,427,912 6,675,802 2,227,462 (2,331,941) 81,918,137 4,268,242,413  (405,875,000) 147,000,000 (8,773,326) (828,638,845)	4,887,069,476  2,707,288,327 619,142,911 473,792,468 172,101,485 38,402,269 219,179,645 (13,448,677) (6,876,261) (2,420,310) 46,676,732 4,253,838,589
Cash paid for operating activities Cash paid to suppliers Wages, salaries & other benefits Factory overhead Administrative overhead Distribution costs Financial charges Advance, deposits & pre-payments Advance, security deposit receipt Exchange loss/(gain) Income tax  Net cash flows from operating activities Payment of investment in Associates Dividend Receipt from Associates Payment against property, plant, euipment and CWIP  2,524,038,971 663,236,272 555,612,589 183,953,027 38,484,182 214,427,912 6,675,802 2,227,462 (2,331,941) 81,918,137 4,268,242,413  (405,875,000) 147,000,000 147,000,000 (828,638,845)	2,707,288,327 619,142,911 473,792,468 172,101,485 38,402,269 219,179,645 (13,448,677) (6,876,261) (2,420,310) 46,676,732 4,253,838,589
Cash paid to suppliers Wages, salaries & other benefits Factory overhead Administrative overhead Distribution costs Financial charges Advance, deposits & pre-payments Advance, security deposit receipt Exchange loss/(gain) Income tax  B) Cash flows from operating activities Payment of investment in Associates Dividend Receipt from Associates Payment against property, plant, euipment and CWIP  2,524,038,971 663,236,272 555,612,589 183,953,027 284,482 214,427,912 6,675,802 2,227,462 2,227,462 2,227,462 2,227,462 2,2331,941) 81,918,137 4,268,242,413  (405,875,000) 147,000,000 147,000,000 (8,773,326) (828,638,845)	619,142,911 473,792,468 172,101,485 38,402,269 219,179,645 (13,448,677) (6,876,261) (2,420,310) 46,676,732 4,253,838,589
Wages, salaries & other benefits Factory overhead Administrative overhead Distribution costs Financial charges Advance, deposits & pre-payments Advance, security deposit receipt Exchange loss/(gain) Income tax  B) Cash flows from operating activities Payment of investment in Associates Dividend Receipt from Associates Payment against property, plant, euipment and CWIP  663,236,272 555,612,589 183,953,027 284,484,182 214,427,912 6,675,802 2,227,462 2,227,462 2,227,462 2,227,462 2,227,462 2,227,462 2,227,462 2,227,462 2,227,462 2,227,462 2,227,462 2,227,462 2,227,462 2,227,462 2,227,462 2,227,462 2,227,462 2,227,462 2,227,462 2,227,462 2,227,462 2,227,462 2,227,462 2,227,462 2,227,462 2,227,462 2,227,462 2,227,462 2,227,462 2,227,462 2,227,462 2,227,462 2,227,462 2,227,462 2,227,462 2,227,462 2,227,462 2,227,462 2,227,462 2,227,462 2,227,462 2,227,462 2,227,462 2,227,462 2,227,462 2,227,462 2,227,462 2,227,462 2,227,462 2,227,462 2,227,462 2,227,462 2,227,462 2,227,462 2,227,462 2,227,462 2,227,462 2,227,462 2,227,462 2,227,462 2,227,462 2,227,462 2,227,462 2,227,462 2,227,462 2,227,462 2,227,462 2,227,462 2,227,462 2,227,462 2,227,462 2,227,462 2,227,462 2,227,462 2,227,462 2,227,462 2,227,462 2,227,462 2,227,462 2,227,462 2,227,462 2,227,462 2,227,462 2,227,462 2,227,462 2,227,462 2,227,462 2,227,462 2,227,462 2,227,462 2,227,462 2,227,462 2,227,462 2,227,462 2,227,462 2,227,462 2,227,462 2,227,462 2,227,462 2,227,462 2,227,462 2,227,462 2,227,462 2,227,462 2,227,462 2,227,462 2,227,462 2,227,462 2,227,462 2,227,462 2,227,462 2,227,462 2,227,462 2,227,462 2,227,462 2,227,462 2,227,462 2,227,462 2,227,462 2,227,462 2,227,462 2,227,462 2,227,462 2,227,462 2,227,462 2,227,462 2,227,462 2,227,462 2,227,462 2,227,462 2,227,462 2,227,462 2,227,462 2,227,462 2,227,462 2,227,462 2,227,462 2,227,462 2,227,462 2,227,462 2,227,462 2,227,462 2,227,462 2,227,462 2,227,462 2,227,462 2,227,462 2,227,462 2,227,462 2,227,462 2,227,462 2,227,462 2,227,462 2,227,462 2,227,462 2,227,462 2,227,462 2,227,462 2,227,462 2,227,462 2,22	619,142,911 473,792,468 172,101,485 38,402,269 219,179,645 (13,448,677) (6,876,261) (2,420,310) 46,676,732 4,253,838,589
Factory overhead Administrative overhead Distribution costs Financial charges Advance, deposits & pre-payments Advance, security deposit receipt Exchange loss/(gain) Income tax   Ref Cash flows from investing activities Payment of investment in Associates Dividend Receipt from Associates Payment against property, plant, euipment and CWIP  555,612,589 183,953,027 38,484,182 214,427,912 6,675,802 2,227,462 (2,331,941) 81,918,137 4,268,242,413  (405,875,000) 147,000,000 (8,773,326) (828,638,845)	473,792,468 172,101,485 38,402,269 219,179,645 (13,448,677) (6,876,261) (2,420,310) 46,676,732 4,253,838,589
Administrative overhead Distribution costs Financial charges Advance, deposits & pre-payments Advance, security deposit receipt Exchange loss/(gain) Income tax  Net cash flows from operating activities (Note-39.00)  B) Cash flows from investing activities Payment of investment in Associates Dividend Receipt from Associates Investment in share Payment against property, plant, euipment and CWIP  183,953,027 38,484,182 214,427,912 6,675,802 2,227,462 (2,331,941) 81,918,137 4,268,242,413  (405,875,000) 147,000,000 (8773,326) (828,638,845)	172,101,485 38,402,269 219,179,645 (13,448,677) (6,876,261) (2,420,310) 46,676,732 <b>4,253,838,589</b>
Distribution costs Financial charges Advance, deposits & pre-payments Advance, security deposit receipt Exchange loss/(gain) Income tax  Net cash flows from operating activities (Note-39.00)  B) Cash flows from investing activities Payment of investment in Associates Dividend Receipt from Associates Investment in share Payment against property, plant, euipment and CWIP  38,484,182 214,427,912 6,675,802 2,227,462 (2,331,941) 81,918,137 4,268,242,413  (405,875,000) 147,000,000 (827,3326) (828,638,845)	38,402,269 219,179,645 (13,448,677) (6,876,261) (2,420,310) 46,676,732 <b>4,253,838,589</b>
Financial charges Advance, deposits & pre-payments Advance, security deposit receipt Exchange loss/(gain) Income tax  Net cash flows from operating activities (Note-39.00)  B) Cash flows from investing activities Payment of investment in Associates Dividend Receipt from Associates Investment in share Payment against property, plant, euipment and CWIP  214,427,912 6,675,802 2,227,462 (2,331,941) 81,918,137 4,268,242,413  797,197,340  (405,875,000) 147,000,000 (827,73,326) (828,638,845)	219,179,645 (13,448,677) (6,876,261) (2,420,310) 46,676,732 <b>4,253,838,589</b>
Advance, deposits & pre-payments Advance, security deposit receipt Exchange loss/(gain) Income tax  Net cash flows from operating activities (Note-39.00)  B) Cash flows from investing activities Payment of investment in Associates Dividend Receipt from Associates Investment in share Payment against property, plant, euipment and CWIP  6,675,802 2,227,462 (2,331,941) 81,918,137 4,268,242,413  (405,875,000) 147,000,000 (8,773,326) (828,638,845)	(13,448,677) (6,876,261) (2,420,310) 46,676,732 <b>4,253,838,589</b>
Advance, security deposit receipt  Exchange loss/(gain) Income tax  Net cash flows from operating activities (Note-39.00)  B) Cash flows from investing activities Payment of investment in Associates Dividend Receipt from Associates Investment in share Payment against property, plant, euipment and CWIP  2,227,462 (2,331,941) 81,918,137 4,268,242,413  (405,875,000) 147,000,000 (8,773,326) (828,638,845)	(6,876,261) (2,420,310) 46,676,732 <b>4,253,838,589</b>
Exchange loss/(gain) Income tax  (2,331,941) 81,918,137 4,268,242,413  Net cash flows from operating activities (Note-39.00)  B) Cash flows from investing activities Payment of investment in Associates Dividend Receipt from Associates Investment in share Payment against property, plant, euipment and CWIP  (2,331,941) 81,918,137 4,268,242,413  (405,875,000) 147,000,000 (8,773,326) (828,638,845)	(2,420,310) 46,676,732 <b>4,253,838,589</b>
Income tax  81,918,137 4,268,242,413  Net cash flows from operating activities (Note-39.00)  797,197,340  B) Cash flows from investing activities Payment of investment in Associates Dividend Receipt from Associates Investment in share Payment against property,plant,euipment and CWIP  81,918,137 4,268,242,413  (405,875,000) 147,000,000 (8,773,326) (828,638,845)	46,676,732 <b>4,253,838,589</b>
Net cash flows from operating activities (Note-39.00)  B) Cash flows from investing activities Payment of investment in Associates Dividend Receipt from Associates Investment in share Payment against property, plant, euipment and CWIP  (405,875,000) 147,000,000 (8,773,326) (828,638,845)	
B) Cash flows from investing activities Payment of investment in Associates Dividend Receipt from Associates Investment in share Payment against property, plant, euipment and CWIP  (405,875,000) 147,000,000 (8,773,326) (828,638,845)	633 230 887
Payment of investment in Associates  Dividend Receipt from Associates Investment in share Payment against property, plant, euipment and CWIP  (405,875,000) 147,000,000 (8,773,326) (828,638,845)	033,230,007
Payment of investment in Associates  Dividend Receipt from Associates Investment in share Payment against property, plant, euipment and CWIP  (405,875,000) 147,000,000 (8,773,326) (828,638,845)	
Dividend Receipt from Associates Investment in share Payment against property, plant, euipment and CWIP  147,000,000 (8,773,326) (828,638,845)	38,550,000
Payment against property, plant, euipment and CWIP (828,638,845)	-
	-
	(470,878,042)
Net cash increase from investing activities (1,096,287,171)	(432,328,042)
C) Cash flows from financing activities	
Proceeds for bank overdraft (231,205,679)	246,620,563
Proceeds from loan against trust receipts (LATR) (42,285,449)	42,285,449
Dividend payment (86,134,789)	(94,378,896)
Proceeds from term loan 678,224,450	(370,356,671)
Net cash flows used in financing activities  318,598,533	(175,829,555)
Net increase in cash and cash equivalents  19,508,701	25,073,287
Cash and cash equivalents at the beginning of year 49,629,424	24,556,137
Cash and cash equivalents at the end of year 69,138,124	49,629,424
Net operating cash flows per share (NOCFPS) ( Restated 2020)-Note-38	

The annexed notes form an integral part of these financial statements

Chairman

Dated: 28 October 2021, Dhaka

**Managing Director** 

**Company Secretary** 

Signed as per our annexed report of even date



# PARAMOUNT TEXTILE LIMITED STATEMENT OF CHANGES IN EQUITY For the year ended 30 June, 2021

			Amount in taka	taka taka		
Particulars	Share Capital	Share Capital Share Premium Retained Earnings	Retained Earnings	Tax Holiday Reserve	Holding Gain Reserve	Total
Balance as at 1 July, 2020	1,476,948,140 540,000,000	540,000,000	1,359,207,917 203,617,141	203,617,141	2,858,399	3,582,631,598
Cash dividend paid to shareholders for the year ended June 30, 2020	1	1	(86,502,176)	1	ı	(86,502,176)
Stock dividend paid to shareholders for the year ended June 30,2020	73,847,410	1	(73,847,410)	1	ı	1
Net Profit for the year	ı	ı	661,887,438		66,777,270	728,664,708
Total equity	1,550,795,550	540,000,000	1,860,745,769	203,617,141	69,635,669	4,224,794,130

For the year ended 30 June, 2020

Particulars	Share Capital	Share Capital Share Premium Retained Earnings	4	Tax Holiday Reserve	Holding Gain Reserve	Total
Balance as at 1 July, 2020	1,354,998,290	540,000,000	917,192,775	203,617,141	(11,950,919)	3,003,857,287
Cash dividend paid to shareholders for the year	ı	ı	(94,849,880)	ı	ı	(94,849,880)
elided dalle ou, zozo						
Stock dividend paid to shareholders for the year	121,949,850	(121,949,850)	1	1	1	
ended June 30,2020						
Net Profit for the year		1	658,814,872		14,809,318	673,624,190
Total equity	1,476,948,140 540,000,000	540,000,000	1,359,207,917 203,617,141	203,617,141	2,858,399	3,582,631,598

The annexed notes form an integral part of these financial statements

Chairmán

Managing Director

Company Secretary

A member of Nexia nternational

Dated: Dhaka, October 28, 2021

# PARAMOUNT TEXTILE LIMITED

Notes to the financial statements
As at and for the year ended June 30, 2021

## 1. Introduction

## 1.1 Industry outlook

The Readymade Garment (RMG) industry of Bangladesh has emerged as a competent garment producer in the world. For nearly last three decades, the export oriented readymade garment (RMG) industry has been one of the major successes of Bangladesh. In this period, not only a world class export-oriented apparel sector has been built in the country but this sector is showing all the potentials of burgeoning into a far more dynamic one to the great benefit of the economy. There are more than 5000 garments industries in the country that employs about 4.2 million workers. But the industry is far from reaching a saturation point. Greater volumes are being imported to traditional importing countries like USA and Canada and, significantly, major new markets in Japan. EU countries Australia, New Zealand, South Africa and others are being explored. From the current trends, it appears that Bangladesh could go on to doubling its production capacity RMG easily and fairly soon with beneficial effects of the same in the form of the substantially increased foreign currency earnings, job creation and reduction of poverty.

The contributory factors of the RMG industry in Bangladesh are global trading agreements, cheap labor cost, government's supportive policy and dynamic private entrepreneurship. This industry has successfully transformed Bangladesh into an export-oriented economy. The RMG industry also becomes the major foreign-currency earning sector with highest rates of absorption of industrial employment. The country entered into the export market apparels in 1978 with only 9 units and earned only \$0.069 million. During the last three decades, this sector has been achieving a phenomenal growth and the export earnings have reached to around \$34.14 billion (\$17.24 billion for woven garments and \$16.90 billion for knit garments) during fiscal year 2016-17. The growth of woven garments has been 12.81% and the growth of knit garments has been 7.47% in FY 2016-17. At an average around 80% of the country's total exports and also provided job for about 4.2 million people, which accounted for more than 18% of country's GDP.

The RMG industry has a great potential to earn more foreign currency from Latin America, South Africa, Russia, South Korea, Malaysia and Japan. It can earn up to US\$400 million by exporting apparels to three Latin American. The country can secure a slice of \$4.0 billion apparels market of China, Brazil and Mexico. It can also grab about 14% of South Africans US\$1.20 billion clothing market if the local exporters make an aggressive foray.

The recent financial crises especially in Europe have reduced export to the European Countries. The economic slow-down of Europe has resulted in a fall of purchasing capacity, which has brought forth a downward tendency in importing apparels from Bangladesh. In order to offset the export reduction in EU and USA, Bangladesh exporters are going to dispatch trade missions to South Africa, Malaysia, Australia and Latin American countries. Following the recent agreement between governments of Bangladesh and India, India will be one of the major export destinations. Moreover, the minimum wages of the workers in Bangladesh is one of the lowest in Asia.

## 1.2 Corporate history of reporting entity

Paramount Textile Limited (PTL) was incorporated in Bangladesh on June 12, 2006 under the Companies Act, 1994 as private limited company. Later, it converted to a public limited company on September 19, 2010. It commenced its manufacturing operation on September 1, 2008.

#### 1.3 Corporation & other offices

The registered office of the company is located at Navana Tower (Level#7), Gulshan C/A, Dhaka-1212, Bangladesh. The industrial units are located at Vill-Gilarchala, P.S. - Sreepur, Dist-Gazipur, Bangladesh.

#### 1.04 Nature of business activities

Paramount Textile Ltd. is engaged in manufacturing high quality woven fabric that are consumed by the export oriented garments industries in Bangladesh. PTL produces high quality woven fabrics which include 100% cotton yarn dyed fabrics, cotton solid white fabrics, striped and check shirts, stretch fabric etc. The finished products are sold to different units to produce readymade garment for final export. Normally the products are designed based on specification and guidelines or ultimate buyers. The company produces the fabrics against the back to back L/C of RMG units. The company also has yarn dyeing and fabrics processing facilities to support the core activity. Since the company sells its products to 100% export oriented readymade garments industries it is considered as deemed export. As per Export policy 2009-2019 of Ministry of Commerce, deemed exporters, will enjoy all export facilities including duty—draw—back. Local raw materials used for producing exports and local raw materials used in industries/projects funded by foreign investments will be considered as 'deemed export.'

#### 1.5 Investment in Associates:

An entity in which an investor has significant influence but which is neither a subsidiary nor an interest in a joint venture is classified as Investment in Associates.

Paramount Textile Ltd owned 49.00% shares of Paramount BTrac Energy Ltd. (PBEL) which was incorporated 25th February,2018 and commencing COD from 16th February,2019 as a Private Limited company for establishing a 200 MW HSD Fired Engine Based Power Plant on Build, own and operate (BOO) basis at Baghabari, Sirajgonj, Bangladesh under Bangladesh Power Development Board (BPDB).

Paramount Textile Ltd. has acquired 29% of equity interest of Intraco Solar Power Ltd. during the year which was incorporated on 8th May 2016 as a Private Limited Company as per the Companies Act 1994 and operation of the company yet to be commenced.

# 1.6 Capital structure of the company

Name of shareholders	No. of holding shares	Percentage%
Mr. Shakhawat Hossain	13,636,066	8.79
Mr. Alock Das	13,636,066	8.79
Mrs. Samsun Nahar	11,158,439	7.20
Mrs. Aparna Ghosh	11,158,439	7.20
Mrs. Anita Haque	3,101,588	2.00
Mrs. Anita Rani Das	3,101,588	2.00
Paramount Spinning Ltd	20,567,339	13.26
Paramount Holdings Ltd	18,168,503	11.51
General Public & Others	60,551,527	39.25%
Total	155,079,555	100%

#### 1.7 MIS and internal control mechanism

The IT system of the company has been found at a developing stage. Currently IT related aspects of the company are being taken care of by 10 IT professionals. The company uses Tally software for accounting and most of the cases use packaged software for daily activities of the management supported by STM vision. The company has a total of 303 PCS desktop & laptop in the head office and factory for daily operation. Moreover, the company also has separate 15 members internal audit team to ensure structured internal control procedure and to safe guard the assets, promote operating efficiency and ensure compliance with applicable policies and regulations of the units. The team directly reports to the Chairman and Managing Director.

# 2. Basis of preparation

# 2.1 Statement of compliance

The financial statements have been prepared and the disclosures of information made in accordance with the requirements of the companies Act 1994, the Bangladesh Securities and Exchange Rules 1987 as application and International Accounting Standards (IAS) & International Financial Reporting Standard (IFRS), adopted by the Institute of Chartered Accountants of Bangladesh (ICAB) and other applicable laws in Bangladesh.

#### 2.2 **Basis of measurement**

The elements of financial statements have been measured on Historical Cost basis, which is one of the most commonly adopted basses provided in the Framework for the preparation and presentation of Financial Statements issued by the International Accounting Standard Committee (IASC) as adopted by the institute of Chartered Accountant of Bangladesh except for non-derivative financial instrument at fair value through profit or loss or available for sale, which are measured at fair value.

#### 2.3 Functional and reporting currency

These financial statements are prepared in Bangladesh taka (BDT) which has been rounded-off to the nearest taka, though the major sales and procurement activities were carried out in US Dollar, EURO, BDT & GBP.

#### 2.4 **Use of Estimates and Judgments**

The preparation of financial statement requires management to make judgment, estimates and assumptions that affect the application of accounting policies and the reported amounts of assets, liabilities, income and expense. The estimates and underlying assumptions are based on past experience and various other factors that are believed to be reasonable under the circumstances, the result of which form that basis of making judgments about the carrying values of assets and liabilities that are not readily apparent from other sources. Actual results may differ from these estimates.

Estimates and underlying assumptions are reviewed on an ongoing basis. Revision to accounting estimates are recognized in the period in which the estimates is revised if the revision affects only that period or in the period of revision and future periods if the revision affects both current and future periods.

In particulars, information about significant areas of estimations and judgments in applying accounting policies that have the most significant effect on the amount recognized in the financial statements are described in the following notes,

- Note 5 Property, Plant and Equipment
- Note 24 Provision for Tax

#### 2.5 Going concern

The financial statements are prepared on a going concern basis. As per management assessment, there is no material uncertainty relating to events or condition which may cause doubt upon the company's ability to continue as a going concern.

#### 2.6 Reporting period

These financial year of the company covers one year from 1st July to 30th June and is followed consistently.

# 3. Significant accounting policies

The accounting policies set out below have been applied in preparation of these financial statements.

#### Application of Bangladesh Reporting Standards (IFRS)/ 3.1 **Financial Bangladesh Accounting Standards (IAS)**

The following IFRS/ IAS are applicable for the financial statements for the period under review:

IAS-1	Presentation of financial statements
IAS-2	Inventories
IAS-7	Statement of Cash Flows
IAS-8	Accounting policies, Changes in Accounting Estimates and Errors
IAS-10	Events after the reporting period.
IAS-12	Income Taxes
IAS-16	Property, Plant and Equipment
IAS- 19	Employee Benefits
IAS-21	The Effect of Changes in Foreign Exchange rates
IAS-23	Borrowing costs
IAS-24	Related Party Disclosures
IAS-28	Investments in Associates and Joint Ventures
IAS-32	Financial Instrument: Presentation
IAS-33	Earnings per Share
IAS-34	Interim Financial Reporting
IAS-37	Provisions, Contingent Liabilities and Contingent Assets
IAS-39	Financial Instrument: Recognition and Measurement
IAS-40	Investment Property
IFRS-15	Revenue from Contracts with Customers

# 3.2 Property, plant and equipment

# 3.2.1 Recognition and measurement

According to IAS 16 "property plant and equipment" items of property, plant and equipment excluding freehold land, freehold building and leasehold building are measured at cost less accumulated depreciation and accumulated impairment losses, if any. Freehold land is measured at cost. Freehold buildings and leasehold buildings are measured at cost less accumulated depreciation. The cost of an item of property, plant and equipment comprises its purchase price, import duties and refundable taxes (after deducting trade discount and rebates) and any costs directly attributable to bringing the assets to the location and condition necessary for it to be capable of operating in the intended manner.

Part of an item of property plant and equipment having different useful lives, are accounted for as separate items (major components) of property, plant and equipment.

Cost also includes transfer from equity of any gain or loss on qualifying cash flow hedges of foreign currency purchase of property, plant and equipment. Purchased software that is integral to the functionally of the related equipment is capitalized as part of that equipment.

## 3.2.2 Subsequent costs

The cost of replacing or upgrading part of an item of property plant and equipment is recognized in the carrying amount of the item if it is probable that the future economic benefits embodied within the part will flow to the company and its cost can be measured reliably. The costs of the day—to-day servicing of property, plant and equipment are recognized in the statement of comprehensive income as incurred.

#### 3.2.3 Depreciation

No depreciation is charged on freehold land and capital work in progress (CWIP) as the land has unlimited useful life and CWIP is not yet available for use. Depreciation on other items of property plant and equipment is recognized on reducing balance method basis over the estimated useful lives of each item of property, plant and equipment. Depreciation method, useful lives and residual balance are reviewed each reporting date and adjusted if appropriate.

The annual depreciation rates applicable to the principal categories are:

Building & Other Construction	10%	Industrial Rack	10%
Effluent Treatment Plant (ETP) &		Air Conditioner	10%
Water Treatment Plant (WTP)	10%	Swimming Pool	10%
Plant & Machinery ` '	20%	Motor Vehicles	15%
Loose Tools	10%	Furniture Fixtures & Fittings	10%
Reed Air (Jet)	20%	Factory & Office Equipment	10%
Electric Installation	15%	Telephone Equipment	12%
Fire Equipment	15%	Decoration in Office	10%
GAS Installation	20%	Transformer	10%
Generator & Boiler	15%	Commercial Space	01%

## 3.2.4 Major maintenance activities

The company incurs maintenance costs for all of its major items of property, plant and equipment. Repair and maintenance costs are charged as expenses when incurred.

## 3.2.5 Gain or losses on disposal

An item of property plant and equipment is derecognized upon disposal or when no future economic benefits are expected to arise from the continued use of the asset. Any gain or loss on disposal or retirement of an item of property, plant and equipment is determined as the difference between sales proceeds and the carrying amount of the asset and is recognized with other income or general and administrative expense

## 3.2.6 Borrowing costs

As per requirement of IAS 23: borrowing costs, directly attributable borrowing costs are capitalized during constructing period for all qualifying assets. A qualifying asset is an asset that necessarily takes a substantial period of time to get ready for its intended use or sale. The borrowing costs that are directly attributable to the acquisition construction or production of a qualifying asset are those borrowing cost that would have been avoided if the expenditure or the qualifying asset had not been made. All other borrowing costs are recognized in statement of comprehensive income in the period in which they are incurred.

## 3.2.7 Capital work in progress

Capital work in progress consists of acquisition cost of capital components and related installation until the date placed in service. In case of import of components capital work in progress is recognized when risk and rewards are associated with such assets are transferred.

#### 3.3 Inventories

Inventories are valued at lower of cost and net realizable value. Costs of inventories include expenditure incurred in acquiring the inventories production or conversion costs and other costs incurred in bringing them to their existing location and condition. Cost of inventories is determined by using the weighted average cost formula. Where necessary allowance is provided for damaged obsolete and slow moving items to adjust the carrying value of inventories to the lower of cost and net realizable value. Net realizable value is based on estimated selling price in the ordinary course of business less the estimated costs of completion and the estimated costs necessary to make the sale.

#### 3.4 **Financial instruments**

#### 3.4.1 Non-derivatives financial assets

The company initially recognizes receivables and deposits on the date that they are originated. All other financial assets are recognized initially on the date at which the company becomes a party to the contractual provisions of the transaction.

Financial assets and liabilities are offset and the net amount presented in the statement of financial position when, and only when, the company has legal right to offset the amounts intends either to settle on a net basis or to realize the assets and the liability simultaneously.

Financial assets include cash and cash equivalents short term investments, accounts receivable, other receivables and deposits.

#### 3.4.1.1 Accounts receivable

Accounts receivable represents the amounts due from institutional customer export customers etc. Accounts receivable stated at original invoice amount without making any provision for doubtful debts because of the fact that exports are being based on 100% confirmed letter of credit basis with fixed maturity dates.

## 3.4.1.2. Advance, deposits & prepayments

Advances are initially measured at cost. After initial recognition advances are carried at cost less deductions, adjustment or any other changes.

Deposits are measured at payment value.

Prepayments are initially measured at cost. After initial recognition prepayments are carried at cost less charges to statements of comprehensive income.

## 3.4.1.3. Cash and cash equivalents

Cash and cash equivalents comprise cash in hand, cash in transit and cash at bank including fixed deposit having maturity of three months or less which are available for use by the company without any restrictions. Temporary negative balance in any bank account that are adjustable and/or repayable on demand form an integral part of the company's cash management are include as a component of cash and cash equivalent. There is insignificant risk of change in value of the sale.

#### 3.4.1.4 Available-for-sale financial assets

Available—for—sale financial assets are recognized initially at value plus any directly attributable transaction costs. Subsequent to initial recognition they are measured at fair value and changes therein other than impairment losses and foreign currency differences or available-for-sale debt instruments are recognized in other comprehensive income and presented in the fair value reserved in equity. When an investment is derecognized the gain or loss accumulated in equity is reclassified to statement of comprehensive income. Available-for-sale financial assets comprise investment in stock market.

#### 3.4.2 Non-derivative financial liabilities

The company recognizes all financial liabilities on the transaction date which is the date the company becomes a party to the contractual provision of instrument. The company derecognizes a financial liability when its contractual obligations are discharged cancelled or expired. Financial liabilities include trade and other payables liability for expense.

# 3.4.2.1 Trade and other payables

Trade and other payables are recognized when its contractual obligations from past events are certain and settlement of which is expected to result in an outflow from the company of resources embodying economic benefits.

The company recognizes a financial liability at fair value less any directly attributable transaction costs. Subsequent to initial recognition these financial liabilities are measured at amortized cost using the effective interest method.

# 3.5 Impairment

#### 3.5.1 Non- derivative financial assets

A financial asset not classified at fair value through profit or loss is assessed at each reporting date to determine whether there is objective evidence that it is impaired. A financial asset is impaired if objective evidence indicates that a loss event has occurred after initial recognition of the asset and that the loss event had a negative effect on the estimated future cash flows of that asset that can be estimated reliably.

# Loans and receivables and held-to-maturity investment securities

The company considers evidence of impairment for loans and receivables and held –to-maturity investment securities at both a specific asset and collective levels. All individually significant receivables and held–to-maturity investment securities are assessed for specific impairment. Those found not to be specifically impaired are then collectively assessed for any impairment that has been incurred but not yet identified. Assets that are not individually significant are collectively assessed for impairment by grouping together assets with similar risk characteristics.

#### Available-for-sale financial assets

Impairment losses on available–for–sale financial assets are recognized by reclassifying the losses accumulated in the fair value reserve in equity, to profit or loss. The cumulative loss that is reclassified from equity to profit or loss is the difference between the acquisition cost, net of any principal repayment and amortization, and the current fair value, less any impairment loss recognized

previously in profit or loss. Changes in impairment provisions attributable to application of the effective interest method are reflected as a component of interest income. If, in a subsequent period, the fair value of an impaired available-for-sale debt security increases and the increase can be related objectively to an event occurring after the impairment loss was recognized in profit or loss, than the impairment loss is reversed, with the amount of the reversal recognized in profit or loss. However, any subsequent recovery in the fair value of an impaired available-for-sale equity security is recognized in comprehensive income.

#### 3.5.2 Non-derivative non-financial assets

In compliance with IAS 36 "impairment of assets" the carrying amounts of the company's non-financial assets, other than biological assets, investment property, inventories and deferred tax assets are reviewed at each reporting date to determine whether there is any indication of impairment. If any such indication exists, then the assets recoverable amount is estimated. For goodwill, and intangible assets that have indefinite useful lives or that are not yet available for use, the recoverable amount is estimated each year at the same time. An impairment loss is recognized if the carrying amount of an asset or its related cash generated unit (CGU) exceeds its estimated recoverable amount.

The recoverable amount of an asset or CGU is the greater of its value in use and its fair value less cost to sell. In assessing value in use, the estimated future cash flows are discounted to their present value using a pre tax discount rate that reflects current market assessments of the time value of money and the risks specific to the assets or CGU.

For the purpose of impairment testing, assets that cannot be tested individually are grouped together into the smallest group of assets that generates cash inflows from continuing use that are largely independent of the cash inflows of other assets or CGU.

Impairment losses are recognized in profit or loss. Impairment losses recognized in respect of CGUs are allocated first to reduce the carrying amount of any goodwill allocated to the CGU (group of CGUs), and then to reduce the carrying amounts of the other assets in the CGU (group of CGUs) on a pro rata basis.

An impairment loss in respect of goodwill is not reversed. For other assets, an impairment loss is reversed only to the extent that the assets carrying amount does not exceed the carrying amount that would have been determined, net of depreciation or amortization, if no impairment loss had been recognized.

#### 3.6. Taxation

The company is a public limited company, as per the income tax ordinance, 1984 the rate of income tax is 15% on business income, 20% on dividend income and 22.5% on other income since the company is 100% export oriented Textile industry.

According to IAS 12 "income taxes" deferred tax is recognized in respect of temporary differences between the carrying amounts of assets and liabilities for financial reporting purposes and the amounts used for taxation purposes. Deferred tax is measured at the tax rates that are expected to be applied to temporary difference when they reverse, using tax rates enacted or substantively enacted by the reporting date.

Deferred tax assets and liabilities are offset if there is a legally enforceable right to offset current tax liabilities and assets, and they relate to taxes levied by the same tax authority on the same taxable entity, or on different tax entities, but they intend to settle current tax liabilities and assets on a net basis or their tax assets and liabilities will be realized simultaneously.

A deferred tax asset is recognized for unused tax loses, tax credits and deductible temporary differences, to the extent that it is probable that future taxable profits will be available against which they can be utilized. Deferred tax assets are reviewed at each reporting date and are reduced to the extant that it is no longer probable that the related tax benefit will be realized.

#### 3.7 Employee benefits

The company maintains a defined contribution plan and short term employee benefits and post-employment benefits for its eligible permanent employees. The eligibility is determined according to the terms and conditions set forth in the respective deeds as well as rules enforceable as per IAS 19 "Employee Benefits".

## 3.7.1 Defined contribution plan

A defined contribution plan is a post employment benefit under which an entity pays fixed contribution into a separate entity and has no legal or constructive obligations to pay fixed contribution into a separate entity and has no legal or constructive obligations to pay further amounts. Obligations for contributions to defined contribution plan are recognized as an employee benefit expense in statement of comprehensive income in period during which related services are rendered by employees. Prepaid contributes are recognized as an asset to the extent that a cash flow refunds or a reduction in future payment is available. Contribution to a defined contribution plan is due for more than twelve months after the end of the period in which the employee render is discounted to the present value.

The company contributions to be a recognized provident fund for its permanent employees eligible to be member of the fund in accordance with the rules of the provident fund constituted under an irrevocable trust. All permanent employees contribute 10% of their basic salary to the provident fund and the company also made equal contribution. The Company recognizes contribution to a defined contribution plan as an expense when an employee has rendered services in exchange for such contribution. The legal and constructive obligation is limited to the amount it agrees to contribute to the fund.

## 3.7.2 Short term employee benefits

Short term employee benefits include bonus, leave encashment etc. Such obligations are measured on an undiscounted basis and are expensed as the related service is provided. A liability is recognized for the amount expected to be paid under short cash bonus or profit sharing plans. If the company has a present, legal or constructive obligation to pay this amount as a result of past service provided by the employee and the obligation can be estimated reliably.

# 3.7.3. Contribution to worker's profit participation fund & welfare funds (WPPF & WF)

The company has made provision during the period against WPPF & WF in accordance with the Bangladesh Labour Act, 2006 (Amendment 2013) & rule 214 of the Bangladesh Labour Rule, 2015.

#### 3.8. Provisions

A provision is recognized in the statement of financial position when the group has a legal or constructive obligation as result of a past event, it is probable that an outflow of economic benefits will be required to settle the obligation and a reliable estimate can be made of the amount of the obligation. Provision is ordinarily measured at the best estimate of the expenditure required to settle the present obligation at the date of statement of financial position. Where the group expects some or all of a provision to be reimbursed the reimbursement is recognized as a separate asset but only when the reimbursement is virtually certain. The expense relating to any provision is presented in the income statement net of any reimbursement. If the effect of the time value of money is material, provisions are discounted using a current pre-tax rate that reflects, where appropriate, the risks specific to the liability. Where discounting is used, the increase in the provision due to the passage of time is recognized as a finance cost.

#### 3.9. Contingencies

A contingent liability is a possible obligation that arises from past events and whose existence will be confirmed only by the occurrence or non occurrence of one or more uncertain future events not wholly within the control that arises from past events but is not recognized because it is not probable that an outflow of resources embodying economic benefits will be required to settle the obligation or the amount of the obligation cannot be measured with sufficient reliability. A contingent asset is a possible asset that arises from past events and whose existence will be confirmed only by the occurrence or non-occurrence of one or more uncertain future events not wholly within the control of the entity.

Contingent liabilities and assets are not recognized in the statement of financial position of the company.

#### 3.10 Revenue

Revenue has been recognized as per IFRS 15: Revenue from contracts with customers with customers under 05 (Five) step approach of recognizing revenue. According to the core principal

of IFRS 15, the entity has recognized revenue to depict the transfer of promise goods or service to customer in an amount that reflects the consideration (Payment) to which the entity expects to be entitled in exchanging for those goods or services. 05 (Five) step approach applied are as follows:

- i. Identify the contract;
- ii. Identify the separate performance obligation;
- iii. Determine the transaction price
- iv. Allocate the price to the performance obligation; and
- v. Recognize revenue

## 3.11 Earnings per share

In complying with IAS 33 "Earnings per Share" The Company presents basic and diluted earnings per share data for its ordinary shares. Basic earnings per share is calculated by dividing the profit or loss attributable to ordinary shareholders of the company by the weighted average number of ordinary shares outstanding during the period, adjusted for own shares held. Diluted earnings per share are determined by adjusting the profit or loss attributable to ordinary shareholders and the weighted average number of ordinary shares.

## 3.12 Foreign currencies

The major activities of the company were carried out in USD, EURO and GBP but record and reported in Bangladesh taka as this is the reporting currency.

The import activities were not subject to any exchange fluctuation. Only the unencumbered portion of export bills was subject to exchange fluctuation which was dealt through statement of comprehensive income of the entity. Foreign currency transactions are recorded at the applicable rates of exchange ruling at the transaction date.

Among the monetary assets and liabilities denominated in foreign currencies the balance sheet date, only the export retention quota account was translated the applicable rates of exchange ruling at that date. Exchange difference on such translation was also dealt through the statement of comprehensive income.

#### 3.13 Financial risk management

The company has exposure to the following risks from its use of financial instruments:

- Credit risks
- Liquidity risks
- Market risk
- Price fluctuation risk
- Currency risk
- · Interest rate risk

This note presents information about the company's exposure to each of the above risks, the company's objectives, policies and processes for measuring and managing risk, and the company's management of capital.

The company management has overall responsibility for the establishment and oversight of the company's risk management framework. The company's risk management policies are established to identify and analyze the risks faced by the company to set appropriate risk limits and controls and to monitor risks and adherence to limits. Risk management policies and systems are reviewed regularly to reflect changes in market conditions and the company's activities.

#### 3.13.1 Credit risk

Credit risk is the risk of a financial loss to the company if a customer or counterparty to a financial instrument fails to meet its contractual obligations, and rises principally from the company's receivables from subscribers: interconnect operators roaming partners and dealers.

Management has a credit policy in place and the exposure to credit risk is monitored on ongoing basis. In monitoring credit risk, debtors are grouped according to whether they are an individual or legal entity, ageing profile, maturity and existence of previous financial difficulties. Accounts and other receivables are mainly related to the company's subscribers. The exposure of the company to credit risk on accounts receivables is mainly influenced by the individual payment

characteristics of post–paid subscribers. Interconnection receivables are normally paid within three months from when they are invoiced and credit risk from this receivable is very minimal. The company employs financial clearing houses to minimize credit risk involving collection of roaming receivables. Credit risk does not arise in respect any other receivables.

At the reporting date, there were no significant concentrations of credit risk. The maximum exposure to credit risk is represented by the carrying amount of each financial asset in the statement of financial position

## 3.13.2 Liquidity risk

Liquidity risk is the risk that the company will not be able to meet its financial obligations as they fall due. The company's approach to managing liquidity (cash and cash equivalents) is to ensure, as far as possible, that it will always have sufficient liquidity to meet its liabilities when due, under both normal and stressed conditions, without incurring unacceptable losses or risking damage to the company's reputation. Typically, the company ensures that it has sufficient cash and cash equivalents to meet expected operational expenses, including financial obligations through preparation of the cash flow forecast, prepared based on time line of payment of the financial obligation and accordingly arrange for sufficient liquidity / fund to make the expected payment within due date.

## 3.13.3 Market risk

Market risk is the risk that changes in market prices, such as foreign exchange rates and interest rates will affect the company's income or value of its holding of financial instruments. The objective of market risk management is to manage and control market risk exposures within acceptable parameters. However, the company does not hold any financial instrument for which market risk arises due to market price movement and thus affect company's income or the value of its holdings of financial instruments.

#### 3.13.4 Price fluctuation risk

PTL along with other companies in the industry faces prices fluctuation risk because of volatility of yarn price in the market emanating from fluctuation of raw cotton price in the international market. In recent times the price of yarn has considerably fluctuated in local and global market and the continuance of this will put pressure on the cost of production as well as price of finished goods. PTL procures maximum raw materials (Yarn, Dyes and Chemicals) from abroad and proved the finished goods (fabrics) to some export oriented local garments and buyers. So considering the volatility of raw material price as well finished goods price in the international market, CRISL foresees that the company is exposed to price fluctuation risk.

#### 3.13.5 Currency risk

The company is exposed to currency risk on certain revenues and purchases, resulting receivables and payables, and interest expense and repayments relating to borrowing incurred in foreign currencies. Majority of the company's transactions are denominated in USD. The Company has not entered into any type of derivative instrument in order to hedge currency risk due to stable exchange rate in the country and inflow of USD.

#### 3.13.6 Interest rate risk

Interest rate risk is the risk due to changes in interest rates on borrowing. The risk arises for fluctuation of floating interest rates. The company has not entered into any type of derivative instrument in order to hedge interest rate risk as at June 30, 2021 due to having a stable money market in the country.

#### 3.14 Financial cost

Financial costs comprise interest expense on borrowings, unwinding of the discount on provisions and contingent consideration, losses on disposal of available–for–sale financial assets, dividends on preference shares classified as liabilities, fair value losses. On financial assets, dividends on preference shares classified as liabilities, fair value losses on financial assets at fair value through profit or loss, impairment losses recognized on financial assets (other than trade receivable). Borrowing costs that is not directly attributable to the acquisition, construction or production of a qualifying asset are recognized in profit or loss using the effective interest.

#### 3.15 Statement of Cash flows

The statement of cash flows has been prepared in accordance with requirements of IAS 7 statement of cash flows. The cash generating from operating activities has been reported using the direct method as prescribed by the securities & exchange rules 1987 and as the benchmark treatment of IAS 7 whereby major classes of gross cash receipts and gross cash payment from operating activities are disclosed

## 3.16 Events after the reporting period

Events after the reporting period that provide additional information about the company's position at the date of statement of financial position or those that indicate the going concern assumption is not appropriate are reflected in the financial statements. Events after the reporting period that are not adjusting events are disclosed in the notes when it is found to be material.

#### 3.17 Transaction with related parties

The company carried out a number of transactions with related parties in the course of business and on arm's length basis. Transactions with related parties have been recognized and disclosed in the relevant notes to the accounts according to IAS 24" Related Party Disclosures".

3.18 Risk and uncertainties for use of estimates in preparation of financial statements.

Preparation of financial statement in conformity with the International Accounting Standards requires management to make estimates and assumption that affect the reported amounts of assets and liabilities and disclosures of contingent assets and liabilities at the date of the financial statement and revenues and expenses during the period reported. Actual result could differ from those estimates. Estimates are used for accounting of certain items such as depreciation and amortization and taxes.

## 3.18 Risk and uncertainties for use of estimates in preparation of financial statements.

Preparation of financial statement in conformity with the International Accounting Standards requires management to make estimates and assumption that affect the reported amounts of assets and liabilities and disclosures of contingent assets and liabilities at the date of the financial statement and revenues and expenses during the period reported. Actual result could differ from those estimates. Estimates are used for accounting of certain items such as depreciation and amortization and taxes.

#### 3.19 Responsibility for preparation and presentation of financial statements

The board of directors is responsible for the preparation and presentation of financial statements under section 183 of the Companies Act 1994 and as per the provision of "the framework for the preparation and presentation of financial statements" issued by the International Accounting Standard Committee (IASC) as adopted by the Institute of Chartered Accountants of Bangladesh (ICAB)

#### 3.20 Comparative information

Comparative information has been disclosed in respect to the year 2019-2020 for all numerical information of the financial statements and also the narrative and descriptive information when it is relevant for understanding of the current period financial statements.

Last year figures have been rearranged where considered necessary to conform to current year's presentation.

#### 3.21 Consistency of presentation

The presentation and classification of all items in the financial statements has been retained from one period to another period unless where it is apparent that another presentation or classification would be more appropriate having regard to the criteria for the selection and application of accounting policies or changes is required by another IFRS.

## 3.22 Level of precision

The figures in the financial statement have been rounded-off to nearest Taka.

#### 4. Components of financial statements

The financial statement includes the following components as per IAS 1 "presentation of financial statements"

- Statement of financial position as at June 30, 2021.
- Statement of profit or loss and other comprehensive income for the year ended June 30, 2021.
- Statement of cash flows for the year ended June 30, 2021.
- Statement of changes in equity for the year ended June 30, 2021.
- Notes, comprising significant accounting policies and other explanatory information;
- Comparative information in respect of the preceding period as specified in Paragraphs 38 and 38A of IAS 1

#### **Amount in BDT**

			Amount in but
Notes	Particulars	For the year	For the year
5.00	Property, Plant & Equipment (PPE)	30.06.2021	30.06.2020
	Written Down Value of PPE are as follows:		
	Land & land development	16,533,949	14,772,811
	Building construction	974,069,332	968,076,642
	Effluent treatment plant (ETP) & water treatment plant (WTP)	36,652,678	40,698,198
	Electrical installation	82,734,934	91,113,988
	Gas line installation	18,479,364	22,759,205
	Transformer	1,719,442	1,365,491
	Plant & machinery	1,431,745,895	1,526,577,933
	Loose tools	203,545	120,587
	Reed air (jet)	898,098	1,122,622
	Fire equipment	21,659,841	19,710,077
	Factory equipment	10,747,695	4,964,564
	Generator & boiler	124,283,157	96,539,124
	Industrial rack	8,698,198	9,664,664
	Furniture & fixture	15,651,871	14,875,415
	Air conditioner	13,848,788	12,110,902
	Swimming pool	201,389	223,766
	Office decoration	12,616,258	13,459,958
	Office equipment	76,868,523	70,295,279
	Telephone equipment	293,477	333,497
	Motor vehicles	70,390,754	78,521,418
		2,918,297,188	2,987,306,142
	For further details please refer to Annexure-A		
6.00	Capital work in progress		
	Building Construction	671,064,939	313,447,450
	ETP & water treatment	12,300,602	12,240,313
	Plant & machinery	382,977,813	200,431,749
		1,066,343,354	526,119,512

Capital work in progress represents the assets acquired during the year but yet to be installed.

6.01	Movement of capital work in progress		
	Opening balance	526,119,512	310,450,312
	Addition during the year	726,317,320	254,636,648
		1,252,436,832	565,086,960
	Transferred to property, plant & equipment	(186,093,478)	(38,967,448)
	Closing balance	1,066,343,354	526,119,512
7.00	Investment property		
	Commercial Space	507,717,671	507,717,671
	Less: Accumulated Depreciation up to 30.06.2020	(12,176,974)	(7,171,512)
	Less : Depreciation during the year	(4,955,407)	(5,005,462)
		490,585,290	495,540,698

Investment property represent purchase of commercial Space 9,956 sft consist of three floor at Shikhara Jolchhobi, 408 Gulshan North Avenue, Dhaka-1212,which cost price Tk. 507,717,671 and charges depreciation @1%

#### Amount in BDT

Notes	Particulars	For the year	For the year
		30.06.2021	30.06.2020
8.00	Investment in Associates		
	Paramount BTrac Energy Ltd (Note-8.01)	1,278,725,263	1,052,833,318
	Intraco Solar Power Ltd. (Note-8.02)	405,875,000	-
	, ,	1,684,600,263	1,052,833,318
8.01	Paramount BTrac Energy Ltd. Opening Investment in Share ess: Adjustment against share money deposit Less: Adjustment against dividend received Add: Share of Profit of associate (Note -8.001)	1,052,833,318 - (147,000,000) 372,891,945 <b>1,278,725,263</b>	723,652,757 (38,550,000) - 367,730,561 <b>1,052,833,318</b>
8.001	Share of Profit of Associate	704 000 070	750 470 500
	Net profit attributable to the Shareholders of associate Percentage of holding	761,003,970 49.00%	750,470,532 49.00%
	Share of net profit	372,891,945	367,730,561

The company's investment in associates as 49.00% equity interest at Paramount BTrac Energy Ltd (PBEL). PBEL is a Join venture company between Paramount Textile Limited and Bangla Trac Limited having formed at 25th February, 2018 and commencing COD at 16th February, 2019. In financial statements 49.00% equity interest is accounted using equity method in accordance with IAS 28. Investment in an associate is initially recognized at cost and the carrying amount is increased or decreased to recognize the investor's share of the profit or loss of the investee. The investor's share of investee's profit or loss is recognized in the investor's profit or loss.

#### 8.02 Intraco Solar power Ltd

Investment in shares

405,875,000	-
405,875,000	-

The company's investment in associates as 29% equity interest at Intraco solar power Ltd (ISPL). ISPL is a join venture company between Paramount Textile Ltd, Intraco CNG Ltd. and new Energy co. Ltd. In Financial statements 29% equity interest in accounted for by using equity method

#### 9.00 **Inventories**

Chemicals Finished goods Packing & sub material Work in process

365,542,268	370,890,710
777,148,395	855,200,593
1,460,071,904	968,326,182
3,233,571	6,004,769
, ,	, ,
652,516,578	502,813,502
3,258,512,716	2,703,235,756

Existence, valuation ,completeness and appropriateness of quality and weight of above inventories have been confirmed after carrying out physical verification as on June 30,2021

For further details please refere to annexure B

Notes	Particulars	For the year	For the year
		30.06.2021	30.06.2020
10.00	Trade receivables Amount due from trade receivables Foreign exchange (loss) (fair value adjustment)	659,998,200 (1,497,413) <b>658,500,787</b>	676,677,141 (783,765) <b>675,893,376</b>

- i) Amount due from trade receivables have been disclosed in presentation currency and foreign currency exchange fluctuation has been recognized accordingly.
- ii) There are no such trade receivables due from any directors or any other officers of the company.
- iii) No receivables are outstanding for a period exceeding six months. All the receivables are considered good and secured by letter of credit.
- iv) As per management perception the above trade receivables are collectable thus no provision has been made for any doubtful debts.

#### 10.01 Movement of trade receivables

Opening balance Addition during the year

Realized during the yea Closing balance

675,893,376 5,020,706,859	388,305,693 5,153,734,276
5,696,600,235	5,542,039,969
5,038,099,448	(4,866,146,593)
658,500,787	675,893,376

#### 10.02 Ageing analysis of trade receivables

In compliance with the requirement of paragraph 60 and 61 of IAS 1

"Presentation of Financial Statement

" trade receivables have been analyzed as follows: Less than 06 months

More than 06 but less than 12 months

More than 12 months

6

#### 11.00 Advance, deposits & prepayments

Advance against salary
Advance against suppliers and others
Advance house/office rent
Bank guarantee
Security deposit - CDBL
Imprest fund
L/C margin deposit
Prepaid expenses

Discount on Zero Coupon Bond Security deposit -others

Security deposits for internet

Security deposits for Titas Gas

Telephone line deposit

6,166,959	6,453,355
541,927,655	246,822,603
1,189,735	1,609,735
4,799,879	1,490,952
500,000	500,000
2,300,719	2,162,763
1,666,352	3,834,783
14,727,274	8,845,822
21,218,039	40,620,879
4,456,734	-
7,000	7,000
44,638,160	29,469,760
13,000	13,000
643,611,506	341,830,652

- i) All advance, deposits and prepayments are considered good and recoverable.
- ii) There are no such amount due from any directors or officers of the company other than advance against salary.
- iii) Advance against salaries are regularly being realized from respective employees' salary.
- iv) Debts considered good in respect of which the company is fully secured.

#### For further details please refer to Annexure-C

#### **Amount in BDT**

			Amount in BDT	
Notes	Particulars	For the year	For the year	
		30.06.2021	30.06.2020	
12.00	Other receivable			
.2.00	House Rent Receivable	1,568,000	5,617,792	
		1,568,000	5,617,792	
40.00				
13.00	Investment Investment in non-listed companies			
	(Meghna Bank Limited)	20,000,000	20,000,000	
	Investment in listed companies (Market price)	155,890,252	37,361,269	
		175,890,252	57,361,269	
	The above investment in share has been recognized	as "Available for Sale"	financial instrument	
	thus measured in market value as on June 30, 2021	ao 7 (valiable lei Gale		
40.04	Investment in Betada annualis			
13.01	Investment in listed companies Investments	34,502,870	42,941,418	
	Add : Addition/Adjustment	8,773,326	(2,537,657)	
	Realized loss/gain	42,978,387	(5,900,891)	
	Investment in cost price	86,254,583	34,502,870	
44.00	Oach O arch ambalanta			
14.00	Cash & cash equivalents Cash in hand (Note-14.01)	5,685,139	5,332,270	
	Cash at banks (Note-14.02)	15,167,863	11,673,553	
	Cash at banks (foreign currency) (Note-14.03)	18,977,122	10,123,601	
	Cash at Bank (FDR)	29,308,000	22,500,000	
		69,138,124	49,629,424	
44.04	Cook in bond			
14.01	Cash in hand Cash (Factory)	1,515,950	1,564,191	
	Cash (office)	1,906,389	3,547,121	
	Cash (salary)	2,262,800	220,958	
		5,685,139	5,332,270	
14.02	Cash at banks Brac bank-1501202249220001	1 001 569	1 070 004	
	Brac bank-1501202249220001 Brac bank-1501202249220002	1,901,568 55,675	1,879,984 55,675	
	City Bank -1403178246001	7,801,780	33,073	
	Dutch Bangla Bank Ltd - 1031100041078	113,902	116,240	
	Dutch Bangla Bank Ltd -1161100021942	8,980	13,120	
	Dutch Bangla bank-2131107690	2,207,663	1,777,991	
	Eastern Bank Ltd-1041360385960	523,835	933,350	
	Eastern Bank Ltd-1041220488523	845,138		
	Eastern Bank Ltd-1041060306140	77,373	189.00	
	Jamuna bank-003202100095179517	66,295	66,295	
	Mercantile bank-012911100006544	595,104	596,928	
	NRB Bank-93625	344,918	346,253	
	Pubali Bank-056591028506	152,808	106,368	
	Standard chartered bank-0114667301 Standard bank-01833001939	57,109 347,574	77,828	
	Uttara Bank-15941220021545	347,574 65,350	5,621,744	
	Woori bank-CDA 923927289	2,791	81,588	
		15,167,863	11,673,553	
		, , , , , , , , , , , ,	, = , = , = =	

Notes	Particulars	2020-2021	2020-2021	2019-2020
		USD	Taka	Taka
14.03	Cash at banks (Foreign Currency)			
	ERQA-EBL-1043100329458	423.20	35,363	35,363
	ERQA -PBL-3555162000626	103,086.10	8,634,446	1,219,028
	Margin account (foreign)-EBL-343	113,940.00	9,559,798	43,218
	Margin account (foreign)-PBL-139	1,083.99	90,841	42,441
	HSBC-050003896-005	5,101.33	428,256	1,257,537
	HSBC-001012269047	56.04	4,704	5,621,239
	HSBC-001012269091	2,657.24	223,075	323,409
	Woori bank-CDA 923927581	7.71	639	1,581,366
		226,355.61	18,977,122	10,123,601

Among the above bank accounts, account maintained in foreign currency have been disclosed in local currency; thus foreign exchange fluctuation gain/(loss) has been recognized.

#### 15.00 Authorized capital

200,000,000 ordinary shares of Tk. 10/-Issued, subscribed & paid up capital Opening balance Stock dividend

1,550,795,550	1,476,948,140
1,476,948,140 73,847,410	1,354,998,290 121,949,850
2,000,000,000	2,000,000,000

The balance represents 155,079,555 ordinary shares of Tk. 10 each

#### 15.01 Composition of Share Holding:

Particulars	30 June, 2021 No. of Share	%	30 June, 2020 No. of Share	%
Director and Sponsors	94,528,028	60.75%	90,026,697	60.75%
Institution	17,304,70	11.44%	18,989,020	11.44%
General Public	36,596,642	24.13%	32,528,897	24.13%
Foreign Investor	6,650,184	3.67%	6,150,200	3.67%
Total	155,079,555	100%	147,694,814	100%

The distribution Schedule Showing the number of shareholders and thier shareholders in percentage has been disclosed below as a requirement of Listing Regulation of Dhaka and chittagong Stock Exchange.

#### 15.02 Range of Holding:

Particulars	No. of Shareholders	No. of share	Holding (%)
1 to 500 shares	3,734	864,023	0.557
501 to 5000 Shares	1,819	3,796,456	2.448
5001 to 10000 Shares	475	3,664,472	2.363
10001 to 20000 Shares	309	4,567,178	2.945
20001 to 50000 Shares	237	7,872,405	5.076
50001 to 100000 Shares	95	7,034,615	4.536
100001 to 1000000 Shares	88	19,416,242	12.520
Over 1000000 Shares	13	107,864,164	69.554
Total	6,770	155,079,555	100

Shares of the company are listed with Dhaka and Chittagong Stock Exchange and quoted at Tk. 48.90 per share 2020 and Tk. 54.20 Per share 2021 in the Dhaka and Chittagong Stock Exchange respectively on 30 June.

179 ANNUAL REPORT 2020-21

				Amount in BDT
Notes	Particulars		For the year	For the year
			30.06.2021	30.06.2020
16.00	Share premium			
	Share premium received on	30,000,000	E40,000,000	F40,000,000
	shares at Tk.18/- each		540,000,000 <b>540,000,000</b>	540,000,000 <b>540,000,000</b>
			040,000,000	040,000,000
17.00	Holding gain reserve			
	Investment in market price		247,108,600	
	Investment in cost price		(177,472,93 <b>69,635,669</b>	, , , , , , , , , , , , , , , , , , , ,
	For further details please	refer to annexure l		2,030,399
18.00	Deferred tax (assets) / liabilization	_	ws	
	Particulars	Carrying value as at June30,2021	Tax base value as at June 30,2021	Taxable/ (Deductible) temporary difference
	For the year ended June 30	, 2021		
	Property, plant and equipme		1 2,797,385,990	120,911,201
	Provident fund	(2,816,537)	-	(2,816,537)
	WPPF & WF Post employment benefit	(37,236,376) (4,765,918)	-	(37,236,376) (4,765,918)
	r det empleyment benefit	(1,700,010)		,
	Effective tax rate			<b>76,092,370</b> 15%
	Deferred tax liability/ (assets	s) excluding holding	gain reserve (A)	1,413,855
	,	,	· · · · · ·	
	Holding gain reserve	69,635,669		69,635,669
	Effective tax rate Deferred tax liabilities/ (asse	ets) on holding gain	reserve (R)	10% 6,963,566.94
	Deferred tax habilities, (asset	oto) on notaling gain	reserve (B)	0,000,000.01
	Deferred tax liability / (ass	sets) (A+B)		18,377,422
	For the year ended June	30, 2020		
	Property, plant and equipme		3 2,855,535,827	131,770,317
	Provident fund WPPF & WF	(12,699,448)		(12,699,448)
	Post employment benefit	(35,770,928) (4,358,292)		(35,770,928) (4,358,292)
	r oot employment benefit	(1,000,202)		78,941,649
	Effective tax rate		15%	
	Deferred tax liability/ (assets	s) excluding holding	gain reserve (A)	11,841,247
	Holding gain reserve	2,858,399		2,858,399
	Effective tax rate	, ,		10%
	Deferred tax liabilities/ (asse	ets) on holding gain	reserve (B)	285,840
	Deferred tax liability / (ass	sets) (A+B)		12,127,087

Notes	Particulars	For the year	For the year
		30.06.2021	30.06.2020
19.00	Long term loan		
	HSBC	169,385,254	237,255,266
	Zero Coupon Bond	20,000,000	113,750,000
	IDLC Finance Ltd	9,239,581	120,187,774
	Pubali Bank Ltd.	1,150,629,977	1,029,292,222
	Lanka Bangla Finance Ltd	121,730,280	193,117,941
	IPDC Finance Ltd	500,000,000	-
	United Finance Ltd	45,644,083	-
	Uttara Bank Ltd	501,615,000	-
		2,518,244,175	1,693,603,203
20.00	Trade and other payables		
	Trade payables ( Note-20.01)	52,780,514	312,056,363
		52,780,514	312,056,363
20.01	Trade payables		
	Deferred liabilities (import)	22,898,902	273,777,730
	Deferred liabilities (local))	30,013,622	38,600,233
	Foreign exchange gain/(loss) (fair value adjustment)	(132,010)	(321,600)
		52,780,514	312,056,363

- i) Amount due to trade payables in foreign currency has been disclosed in presentation local currency and foreign currency exchange fluctuation has been recognized accordingly.
- ii) This amount represents balance due to suppliers.
- iii) All trade payables have been paid as per terms and regular basis.

#### 20.01.01 Ageing analysis of trade payables

In compliance with the requirement of paragraph 60 and 61 of BAS 1 "presentation of financial statements" trade payables has been analyzed as follows:

Less than 06 months	52,780,514	312,056,363
More than 06 but less than 12 months More than 12 months	-	-
	52,780,514	312,056,363

### 21.00 Liability for expenses Gas hill payable

Gas bili payable
Security Deposit
Security deposit against investment property
Advance receive from investment property
Other expenses
Provident fund payable
Post employment benefit
VAT payable
Telephone bill payable
Electricity bill payable
Unallocated application fees
Dividend & fraction shareholder
Provision for WPPF & WF (Note-21.01)
Audit & professional fees payable

88,067,003	72,456,770
12,048,778	11,412,101
5,593,501	7,604,160
852,000	1,705,480
7,699,353	12,291,612
2,816,537	12,699,448
4,765,918	4,358,292
157,259	6,623
13,975	13,975
3,599,818	2,853,587
1,645,375	1,645,375
3,134,698	2,767,311
37,236,376	35,770,928
400,000	400,000
168,030,591	165,985,662

				Amount in BD1
Notes	Particulars		For the year	For the year
			30.06.2021	30.06.2020
24.04	During the period Tk 44 (	202/ bas been deducted by		
21.01		982/- has been deducted by account of worker profit partic	ipation.	
22.00	Short term loan			
22.00	LATR	PBL & HSBC	_	42,285,449
	UPAS	PBL & HSBC	244,257,111	404,820,793
	EDF	PBL,EBL & HSBC	2,490,821,724	1,058,517,282
	Bank overdraft /ST	PBL	629,980,573	504,342,049
	Bank overarant /or	HSBC	148,469,262	261,328,298
		EBL	120,921,446	102,111,817
		Community Bank	50,029,204	-
		Woori Bank & IPDC	-	12,824,000
		Woon Bank a ii Bo	3,684,479,320	2,686,229,688
23.00	Current portion of long	term loan		
	HSBC		56,509,178	64,393,587
	Zero Coupon Bond		93,750,000	107,500,000
	IDLC Finance Ltd		45,314,364	45,314,364
	Pubali Bank Ltd.		25,716,160	150,498,273
	Lanka Bangla Finance Ltd	d	50,548,480	50,548,480
			271,838,182	418,254,704
24.00	Provision for Tax			
24.00	Opening balance		24,479,633	29,028,906
	Less: Paid during the yea	r	(22,421,901)	(14,508,834)
	2000. I aid dailing the year		,	,
	Add : Provision for the year	ar ( Note 33 00)	<b>2,057,732</b> 85,941,649	<b>14,520,072</b> 42,127,459
	Add . Flovision for the year	ai (110te-33.00)		
			87,999,381	56,647,531
	Less: Advance income ta	X	(59,496,236)	(32,167,898)
	_		28,503,145	24,479,633
25.00	Revenue		1 00= 01= 010	
	Yarn dyed fabrics		4,297,815,249	4,471,339,502
	Knit yarn dyeing		348,949,272	327,635,165
	Printing		373,942,338	354,759,609
			5,020,706,859	5,153,734,276
26.00	Cost of sales			
	Opening stock		4 0 4 5 0 0 4 0 0 4	4 500 054 070
	Raw materials		1,345,221,661	1,566,951,976
	Work-in-process		502,813,502	432,530,300
	Durchase during the year	r (Note 26 01)	1,848,035,163	<b>1,999,482,276</b> 2,803,388,621
	Purchase during the yea  Goods available for us	,	3,055,305,352 4,903,340,515	4,802,870,897
	Less: Closing stock	е	4,903,340,515	4,002,070,097
	Raw materials		1,828,847,743	1,345,221,661
	Work-in-process		652,516,578	502,813,502
	Materials consumed		2,421,976,194	2,954,835,734
	Add: conversion cost		2,721,070,104	2,004,000,704
	Wages, salaries & other	benefits (Note-26.02)	663,236,272	619,142,911
	Factory overhead ( Note	. ,	1,083,702,350	1,043,933,687
	Cost of production	/	4,168,914,817	4,617,912,332
	Add: Opening stock of fir	nished goods	855,200,593	594,945,235
		3	5,024,115,410	5,212,857,567
	Less: Closing stock of fir	nished goods	777,148,395	855,200,593
	<b>5</b>	3	4,246,967,015	4,357,656,974
			,,,	, ,

		Amount in BDT	
Notes	Particulars	For the year	For the year
		30.06.2021	30.06.2020
26.01	Purchase		
	Raw materials	500 450 050	745 000 007
	Purchase of dyeing ,finishing & printing chemicals	592,456,850	715,980,037
	Purchase of yarn	2,245,642,554	1,859,569,907
	Insurance premium (marine)	12,956,060	10,046,449 32,955,219
	Carriage inwards	22,883,835 48,136,088	28,085,261
	C & F expenses Acceptance commission	2,391,348	2,771,450
	Charges on UPAS (Discounting & Confirmation)	39,844,267	59,748,598
	Charges on EDF (Discounting & Confirmation)	27,791,185	23,966,964
	L/C Opening commission	6,521,050	3,247,543
	Packing materials	0,321,030	3,247,343
	Purchase of poly bag	9,731,785	13,479,428
	Purchase of plastic bag	5,058,000	5,151,150
	Sub- materials	0,000,000	0,101,100
	Purchase of plastic bobin	4,097,860	3,305,913
	Purchase of sizing chemicals	14,576,927	19,766,621
	Purchase of textile wax	573,630	830,170
	Purchase of paper tube	3,086,786	4,474,616
		3,055,305,352	2,803,388,621
26.02	Wages, salaries & other benefits		
	Wages, salaries & festival bonus	586,357,755	539,410,368
	Overtime, holiday & other allowance	44,930,907	40,707,148
	House rent to factory workers	15,279,500	12,788,200
	Provident Fund (Note-26.04)	6,277,620	9,123,295
	Insurance premium (factory workers)	1,663,399	1,827,551
	Earn leave expenses	8,727,091	15,286,349
		663,236,272	619,142,911
26.03	Factory overhead		
	Conveyance	2,581,904	1,874,918
	Commission on bank guarantee	4,113,506	1,027,367
	Depreciation-manufacturing	517,812,534	538,085,127
	Electricity Bill Entertainment	26,196,253 2,421,272	26,714,593 2,358,540
	ETP & WTP maintenance	1,755,336	1,464,004
	Food allowance	6,192,101	6,210,363
	Fuel & lubricants	7,922,827	8,549,284
	Gas bill	363,857,532	322,046,823
	Insurance premium (fire)	20,733,445	14,949,263
	Lab test expenses Medicare exp	13,394,469 1,222,934	10,427,776 1,271,187
	Miscellaneous exp	256,000	153,600
	Mobile bill	672,119	587,736
	Municipal tax	2,361,691	-
	Night allowance	13,035	25,300
	Purchase of ETP chemicals	2,830,149	3,406,446
	Purchase of generator & boiler chemicals	2,637,179	2,650,982
	Purchase of machine oil	1,544,589	1,144,340
	Repair & maintenance Repair & maintenance-car	51,970,654 9,186,987	52,448,905 7,842,984
	Spare parts	21,288,360	16,283,618
	Stationery	5,740,232	5,631,400
	Tour & travel (Note-26.05)	12,159,189	13,537,561
	Allocation of post employment benefit (Note-26.06)	366,863	712,562
	Compliance and safety	3,429,100	3,871,320
	Uniform & Liveries	1,042,090	657,688
		1,083,702,350	1,043,933,687

			Amount in BDT
Notes	Particulars	For the year	For the year
00.01	All 41 6 11 16 1	30.06.2021	30.06.2020
26.04	Allocation of provident fund	6 077 600	0.402.205
	Wages, salaries & other benefits @ 70% Administrative overhead @ 30%	6,277,620 2,690,409	9,123,295 3,909,983
	Administrative overnead @ 50%	8,968,029	13,033,278
		0,900,029	13,033,276
26.05	Allocation of tour & travel expenses		
	Factory overhead @ 48%	12,159,189	13,537,561
	Administrative overhead @ 52%	13,172,454	14,665,691
		25,331,643	28,203,252
26.06	Allocation of post employment benefit		
20.00	Factory overhead @ 90%	366,863	712,562
	Administrative overhead @ 10%	40,763	79,174
		407,626	791,736
27.00	Distribution costs	,	
	BTMA certificate fees	129,750	220,500
	Courier charges	2,854,653	2,921,802
	Cost of free sample	5,267,091	5,718,659
	C & F expenses (export)	371,051	443,084
	Entertainment (buyer)	1,391,374	2,557,849
	Fuel, running, maintenance & carriage outwards	22,202,280	20,023,389
	Insurance premium (fire)	931,597	671,701
	Loading & unloading	926,180	3,881,687
	Miscellaneous expense	2,727,468	1,407,700
	Repair and maintenance of vehicles	1,682,738	555,898
28.00	Administrative expenses	38,484,182	38,402,269
20.00	Administrative expenses		1
	Advertisement exp.	767,190	696,912
	AGM expenses	316,971	490,433
	Audit & professional fees	549,783	583,600
	Books & periodicals	165,104	560,583
	CDBBL charge	454,631	106,000
	Conveyance	1,286,905	1,119,317
	Credit rating fees	1,164,488	502,036
	Cookeries	329,936	102,905
	Depreciation-administrative	25,704,898	26,231,678
	Donation & subscription	2,715,450	2,469,833
	Electricity bill	1,706,115	1,509,757
	Entertainment	165,179	194,040
	Fees for certificates	583,705	586,966
	Food allowance	2,521,981	2,421,819
	Forms, fees & renewal fees	816,966	565,138
	Fuel & lubricants	3,551,927	3,608,414
	Internet exp	1,717,050	1,670,453
	Insurance Premium-Car	825,720	1,134,193
	Listing fees	1,569,238	882,925
	Medicare exp	1,539,485	558,565
	Membership fees	179,755	220,043
	Miscellaneous exp	2,706,786	721,671
	Mobile bill	3,245,409	3,227,647
		20,766	
	Newspaper	20,700	27,824

Notes	Particulars	For the year	For the year
		30.06.2021	30.06.2020
	Office maintenance	2,777,911	2,799,956
	Office rent	7,065,600	6,184,200
	Postage	20,505	71,940
	Promotional expenses	842,000	1,017,592
	Provident fund (Note-26.04)	2,690,409	3,909,983
	RJSC Fees	280,051	-
	Remuneration	24,000,000	24,000,000
	Repair & maintenances-Car	1,965,586	2,409,632
	Software development	503,000	541,500
	Salary, allowance & festival bonus	89,601,390	97,002,582
	Sports equipment	15,950	93,743
	Water & Sewerage	120,000	110,000
	Annual report printing	158,000	186,000
	Stationery	1,924,111	1,867,840
	Telephone exp	164,178	33,492
	Tours & travels (Note-26.05)	13,172,454	14,665,691
	Allocation of post employment benefit (Note-26.06)	40,763	79,174
	Training & development	724,535	878,550
		200,671,881	206,044,627
29.00	Finance Cost		
20.00	Bank charge	2,614,268	1,753,065
	Finance arrangement expenses	17,460,166	9,688,207
	Interest on bank overdraft	49,169,423	52,927,031
	Interest on loan (LATR)	860,368	813,933
	Interest on loan (IBP)	30,256,276	52,318,029
	Interest on term loan	79,787,763	71,904,817
	Interest on Zero Coupon Bond	17,785,936	12,935,224
	L/C charge	938,420	1,119,943
	Remittance collection charge	14,199,262	14,052,216
	Stamp charges	151,810	226,470
	Swift charges	1,204,220	1,440,710
		214,427,912	219,179,645
30.00	Income from House Rent		
	Income from house rent (investment property)	20,192,680	20,653,456
	Less: Maintenance cost including depreciation	(6,057,804)	(6,196,036)
	<del>-</del> -	14,134,876	14,457,420
31.00	Other income/(loss)		
J.199	Dividend income	441,843	307
	Interest income	2,194,035	364,718
	Wastage sales	461,955	2,522,194
	Profit/(loss) on sale of shares	42,978,387	(5,900,891)
		46,076,220	(3,013,672)
32.00	Exchange gain		
	Foreign currency fluctuation gain	2,331,941	2,420,310
	-	2,331,941	2,420,310

Add/(less): exchange loss/gain       (2,331,941)       (2,420,310)         Add/(less): other income       (46,076,220)       3,013,672         Add/(less): House rent income       (14,134,876)       (14,457,420)			I	
10	Notes	Particulars	•	
Income tax from operational income (Note-33.01)   Income tax on other income (Note-33.02)   Income tax on Dividend income-Associate company (Note-33.04)   S,503,492   3,614,355   3,614,355   1,326,806   3,180,347   3,614,355   2,940,000   3,940,000   3,940,000   3,940,000   3,941,649   42,127,460   42,127,460   42,127,460   42,127,460   42,127,460   42,127,460   42,127,460   42,127,460   42,127,460   42,127,460   42,127,460   42,127,460   42,127,460   42,127,460   42,127,460   42,127,460   42,127,460   42,127,460   42,127,460   42,127,460   42,127,460   42,127,460   42,127,460   42,127,460   42,127,460   42,127,460   42,127,460   42,127,460   42,127,460   42,127,460   42,127,460   42,127,460   42,127,460   42,127,460   42,127,460   42,127,460   42,127,460   42,127,460   42,127,460   42,127,460   42,127,460   42,127,460   42,127,460   42,127,460   42,127,460   42,127,460   42,127,460   42,127,460   42,127,460   42,127,460   42,127,460   42,127,460   42,127,460   42,127,460   42,127,460   42,127,460   42,127,460   42,127,460   42,127,460   42,127,460   42,127,460   42,127,460   42,127,460   42,127,460   42,127,460   42,127,460   42,127,460   42,127,460   42,127,460   42,127,460   42,127,460   42,127,460   42,127,460   42,127,460   42,127,460   42,127,460   42,127,460   42,127,460   42,127,460   42,127,460   42,127,460   42,127,460   42,127,460   42,127,460   42,127,460   42,127,460   42,127,460   42,127,460   42,127,460   42,127,460   42,127,460   42,127,460   42,127,460   42,127,460   42,127,460   42,127,460   42,127,460   42,127,460   42,127,460   42,127,460   42,127,460   42,127,460   42,127,460   42,127,460   42,127,460   42,127,460   42,127,460   42,127,460   42,127,460   42,127,460   42,127,460   42,127,460   42,127,460   42,127,460   42,127,460   42,127,460   42,127,460   42,127,460   42,127,460   42,127,460   42,127,460   42,127,460   42,127,460   42,127,460   42,127,460   42,127,460   42,127,460   42,127,460   42,127,460   42,127,460   42,127,460   42,127,460   42,127,460   42,127,460   42,127,460   42			30.06.2021	30.06.2020
Income tax from operational income (Note-33.01)   Income tax on other income (Note-33.02)   Income tax on Dividend income-Associate company (Note-33.04)   S,503,492   3,614,355   3,614,355   1,326,806   3,180,347   3,614,355   2,940,000   3,940,000   3,940,000   3,940,000   3,941,649   42,127,460   42,127,460   42,127,460   42,127,460   42,127,460   42,127,460   42,127,460   42,127,460   42,127,460   42,127,460   42,127,460   42,127,460   42,127,460   42,127,460   42,127,460   42,127,460   42,127,460   42,127,460   42,127,460   42,127,460   42,127,460   42,127,460   42,127,460   42,127,460   42,127,460   42,127,460   42,127,460   42,127,460   42,127,460   42,127,460   42,127,460   42,127,460   42,127,460   42,127,460   42,127,460   42,127,460   42,127,460   42,127,460   42,127,460   42,127,460   42,127,460   42,127,460   42,127,460   42,127,460   42,127,460   42,127,460   42,127,460   42,127,460   42,127,460   42,127,460   42,127,460   42,127,460   42,127,460   42,127,460   42,127,460   42,127,460   42,127,460   42,127,460   42,127,460   42,127,460   42,127,460   42,127,460   42,127,460   42,127,460   42,127,460   42,127,460   42,127,460   42,127,460   42,127,460   42,127,460   42,127,460   42,127,460   42,127,460   42,127,460   42,127,460   42,127,460   42,127,460   42,127,460   42,127,460   42,127,460   42,127,460   42,127,460   42,127,460   42,127,460   42,127,460   42,127,460   42,127,460   42,127,460   42,127,460   42,127,460   42,127,460   42,127,460   42,127,460   42,127,460   42,127,460   42,127,460   42,127,460   42,127,460   42,127,460   42,127,460   42,127,460   42,127,460   42,127,460   42,127,460   42,127,460   42,127,460   42,127,460   42,127,460   42,127,460   42,127,460   42,127,460   42,127,460   42,127,460   42,127,460   42,127,460   42,127,460   42,127,460   42,127,460   42,127,460   42,127,460   42,127,460   42,127,460   42,127,460   42,127,460   42,127,460   42,127,460   42,127,460   42,127,460   42,127,460   42,127,460   42,127,460   42,127,460   42,127,460   42,127,460   42,127,460   42	22.00	Income tou		
Income tax on other income (Note-33.02)   Income tax on house rent income(Note-33.03)   Income tax on Dividend income-Associate company (Note-33.04)   Add/(less): Income tax refund/ adjustment (I/Y 2016-17)   Add/(less): Income tax refund/ adjustment (I/Y 2016-17)   Add/(less): Income tax from operational income   Profit before tax   Add/(less): exchange loss/gain   Add/(less): other income   Add/(less): Share of profit of associates   Add/(less): Post employment benefit   Taxable income   Add/(less): Post employment benefit   Taxable income   Add/(less): Post employment benefit   Income tax on other income   Add/(less): Add/(less): Post employment benefit   Income tax on other income   Add/(less): Post employment benefit   Income tax on other income   Add/(less): Post employment benefit   Income tax on other income   Add/(less): Post employment benefit   Income tax on other income   Add/(less): Post employment benefit   Income tax on other income   Add/(less): Post employment benefit   Income tax on other income   Add/(less): Post employment benefit   Income tax on other income   Add/(less): Post employment benefit   Income tax on other income   Add/(less): Post employment benefit   Income tax on other income   Income tax on other income   Income tax on house rent income   Income tax on house rent income   Income from House Rent (201,92,680-60,57,804)*22.50%   Income tax on house rent income   Income from House Rent (201,92,680-60,57,804)*22.50%   Income tax on house rent income   Income from House Rent (201,92,680-60,57,804)*22.50%   Income tax on house rent income   Income from House Rent (201,92,680-60,57,804)*22.50%   Income tax on house rent income   Income from House Rent (201,92,680-60,57,804)*22.50%   Income tax on house rent income   Income from House Rent (201,92,680-60,57,804)*22.50%   Income tax on house rent income   Income from House Rent (201,92,680-60,57,804)*22.50%   Income tax on house rent income   Income from House Rent (201,92,680-60,57,804)*22.50%   Income tax on house rent income   Inc	33.00		47 057 010	40.767.209
Income tax on house rent income(Note-33.03)   Income tax on Dividend income-Associate company (Note-33.04)   Add/(less): Income tax refund/ adjustment (I/Y 2016-17)   3,814,355   54,708,559   (12,581,099)   85,941,649   42,127,460   42,127,460   42,127,460   42,127,460   42,127,460   42,127,460   42,127,460   42,127,460   42,127,460   42,127,460   42,127,460   42,127,460   42,127,460   42,127,460   42,127,460   42,127,460   42,127,460   42,127,460   42,127,460   42,127,460   42,127,460   42,127,460   42,127,460   42,127,460   42,127,460   42,127,460   42,127,460   42,127,460   42,127,460   42,127,460   42,127,460   42,127,460   42,127,460   42,127,460   42,127,460   42,127,460   42,127,460   42,127,460   42,127,460   42,127,460   42,127,460   42,127,460   42,127,460   42,127,460   42,127,460   42,127,460   42,127,460   42,127,460   42,127,460   42,127,460   42,127,460   42,127,460   42,127,460   42,127,460   42,127,460   42,127,460   42,127,460   42,127,460   42,127,460   42,127,460   42,127,460   42,127,460   42,127,460   42,127,460   42,127,460   42,127,460   42,127,460   42,127,460   42,127,460   42,127,460   42,127,460   42,127,460   42,127,460   42,127,460   42,127,460   42,127,460   42,127,460   42,127,460   42,127,460   42,127,460   42,127,460   42,127,460   42,127,460   42,127,460   42,127,460   42,127,460   42,127,460   42,127,460   42,127,460   42,127,460   42,127,460   42,127,460   42,127,460   42,127,460   42,127,460   42,127,460   42,127,460   42,127,460   42,127,460   42,127,460   42,127,460   42,127,460   42,127,460   42,127,460   42,127,460   42,127,460   42,127,460   42,127,460   42,127,460   42,127,460   42,127,460   42,127,460   42,127,460   42,127,460   42,127,460   42,127,460   42,127,460   42,127,460   42,127,460   42,127,460   42,127,460   42,127,460   42,127,460   42,127,460   42,127,460   42,127,460   42,127,460   42,127,460   42,127,460   42,127,460   42,127,460   42,127,460   42,127,460   42,127,460   42,127,460   42,127,460   42,127,460   42,127,460   42,127,460   42,127,460   42,1		. , , , , , , , , , , , , , , , , , , ,	, ,	
Income tax on Dividend income-Associate company (Note-33.04)   29,400,000   54,708,559   54,708,559   (12,581,099)   85,941,649   (12,581,099)   42,127,460   (12,581,099)   42,127,460   (12,581,099)   42,127,460   (12,581,099)   42,127,460   (12,581,099)   42,127,460   (12,581,099)   42,127,460   (12,581,099)   42,127,460   (12,581,099)   42,127,460   (12,581,099)   42,127,460   (12,581,099)   42,127,460   (12,581,099)   42,127,460   (12,581,099)   42,127,460   (12,581,099)   42,127,460   (12,581,099)   42,127,460   (12,581,099)   42,127,460   (12,581,099)   42,127,460   (12,581,099)   42,127,460   (12,581,099)   42,127,460   (12,581,099)   42,127,460   (12,581,099)   42,127,460   (12,581,099)   42,127,460   (12,581,099)   42,127,460   (12,581,099)   42,127,460   (12,581,099)   42,127,460   (12,581,099)   42,127,460   (12,581,099)   42,127,460   (12,581,099)   42,127,460   (12,581,099)   42,127,460   (12,581,099)   42,127,460   (12,581,099)   42,127,460   (12,581,099)   42,127,460   (12,581,099)   42,127,460   (12,581,099)   42,127,460   (12,581,099)   42,127,460   (12,581,099)   42,127,460   (12,581,099)   42,127,460   (12,581,099)   42,127,460   (12,581,099)   42,127,460   (12,581,099)   42,127,460   (12,581,099)   42,127,460   (12,581,099)   42,127,460   (12,581,099)   42,127,460   (12,581,099)   42,127,460   (12,581,099)   42,127,460   (12,581,099)   42,127,460   (12,581,099)   42,127,460   (12,581,099)   42,127,460   (12,581,099)   42,127,460   (12,581,099)   42,127,460   (12,581,099)   42,127,460   (12,581,099)   42,127,460   (12,581,099)   42,127,460   (12,581,099)   42,127,460   42,127,460   42,127,460   42,127,460   42,127,460   42,127,460   42,127,460   42,127,460   42,127,460   42,127,480   42,127,480   42,127,480   42,127,480   42,127,480   42,127,480   42,127,480   42,127,480   42,127,480   42,127,480   42,127,480   42,127,480   42,127,480   42,127,480   42,127,480   42,127,480   42,127,480   42,127,480   42,127,480   42,127,480   42,127,480   42,127,480   42,127,480   42,127,480   42,127,480   4		,	· · · · · · · · · · · · · · · · · · ·	
Add/(less): Income tax refund/ adjustment (I/Y 2016-17)    33.01   Income tax from operational income		,		3,014,333
33.01 Income tax from operational income Profit before tax Add/(less): exchange loss/gain Add/(less): other income Add/(less): House rent income Add/(less): Post employment benefit Taxable income Income tax on other income Other income (219,4035+461,955+2,331,941)*22.5% Dividend income (241,843 -25,000)*20% Profit on sale of share (realized profit)  33.01 Income tax on house rent income Income tax on house rent income Income from House Rent (201,92,680-60,57,804)*22.50%  33.02 Income tax on house rent income Income tax on house rent income Income from House Rent (201,92,680-60,57,804)*22.50%  33.03 Income tax on house rent income Income from House Rent (201,92,680-60,57,804)*22.50%  33.04 Income tax on house rent income Income from House Rent (201,92,680-60,57,804)*22.50%  33.05 Income tax on house rent income Income from House Rent (201,92,680-60,57,804)*22.50%  33.06 Income tax on house rent income Income from House Rent (201,92,680-60,57,804)*22.50%  33.07 Income tax on house rent income Income from House Rent (201,92,680-60,57,804)*22.50%  33.08 Income tax on house rent income Income from House Rent (201,92,680-60,57,804)*22.50%  33.09 Income tax on house rent income Income from House Rent (201,92,680-60,57,804)*22.50%  33.09 Income tax on house rent income Income from House Rent (201,92,680-60,57,804)*22.50%  33.09 Income tax on house rent income Income from House Rent (201,92,680-60,57,804)*22.50%		income tax on Dividend income-Associate company (Note-33.04)	, ,	54 708 559
33.01 Income tax from operational income Profit before tax Add/(less): exchange loss/gain Add/(less): other income Add/(less): House rent income Add/(less): Post employment benefit Taxable income Income tax on other income Other income (219,4035+461,955+2,331,941)*22.5% Dividend income (241,843 -25,000)*20% Profit on sale of share (realized profit)  33.02 Income tax on house rent income Income tax on house rent income Income tax on house rent income Income from House Rent (201,92,680-60,57,804)*22.50%  33.03 Income tax from operational income  754,079,422 (2,331,941) (2,420,310) 3,013,672 (14,457,420) (367,730,561 791,736 331,782,653 15% 15% 49,767,398  1,122,284 83,369 4,297,839 5,503,492 1,326,806 33.03 Income tax on house rent income Income from House Rent (201,92,680-60,57,804)*22.50% 3,180,347 3,614,355		Add/(less): Income tax refund/ adjustment (I/Y 2016-17)	-	
33.01 Income tax from operational income Profit before tax Add/(less): exchange loss/gain Add/(less): other income Add/(less): other income Add/(less): Share of profit of associates Add/(less): Post employment benefit Taxable income Tax rate Income tax on other income Other income (219,4035+461,955+2,331,941)*22.5% Dividend income (441,843 -25,000)*20% Profit on sale of share (realized profit)  33.03 Income tax on house rent income Income from House Rent (201,92,680-60,57,804)*22.50%  33.04 Income tax on house rent income Income from House Rent (201,92,680-60,57,804)*22.50%  33.05 Income tax on house rent income Income from House Rent (201,92,680-60,57,804)*22.50%  33.06 Income tax on house rent income Income from House Rent (201,92,680-60,57,804)*22.50%  33.07 Income tax on house rent income Income from House Rent (201,92,680-60,57,804)*22.50%  33.08 Income tax on house rent income Income from House Rent (201,92,680-60,57,804)*22.50%  33.09 Income tax on house rent income Income from House Rent (201,92,680-60,57,804)*22.50%  33.09 Income tax on house rent income Income from House Rent (201,92,680-60,57,804)*22.50%  33.09 Income tax on house rent income Income from House Rent (201,92,680-60,57,804)*22.50%  33.09 Income tax on house rent income Income from House Rent (201,92,680-60,57,804)*22.50%  33.09 Income tax on house rent income Income from House Rent (201,92,680-60,57,804)*22.50%  33.09 Income tax on house rent income Income from House Rent (201,92,680-60,57,804)*22.50%  33.09 Income tax on house rent income Income from House Rent (201,92,680-60,57,804)*22.50%  33.00 Income tax on house rent income Income from House Rent (201,92,680-60,57,804)*22.50%  33.00 Income tax on house rent income Income from House Rent (201,92,680-60,57,804)*22.50%  33.00 Income tax on house rent income Income from House Rent (201,92,680-60,57,804)*22.50%  33.00 Income tax on house rent income Income from House Rent (201,92,680-60,57,804)*22.50%  33.00 Income tax on house rent income Income from House Rent (201,92,680-60,57,804)*		ridar(1888). Inserio tax relatia, adjustinent (ir i 2018 11)	85.941.649	
Profit before tax Add/(less): exchange loss/gain Add/(less): other income Add/(less): House rent income Add/(less): Share of profit of associates Add/(less): Post employment benefit Taxable income Tax rate Income tax on operational income Other income (219,4035+461,955+2,331,941)*22.5% Dividend income (441,843 -25,000)*20% Profit on sale of share (realized profit)  13.03 Income tax on house rent income Income from House Rent (201,92,680-60,57,804)*22.50%  15.4079,422 (2,331,941) (46,076,220) (14,134,876) (372,891,945) (367,730,561) (367,730,561) (367,730,561) (367,730,561) (367,730,561) (367,730,561) (367,730,561) (367,730,561) (367,730,561) (367,730,561) (367,730,561) (367,730,561) (367,730,561) (367,730,561) (367,730,561) (367,730,561) (367,730,561) (367,730,561) (367,730,561) (367,730,561) (367,730,561) (367,730,561) (367,730,561) (367,730,561) (367,730,561) (367,730,561) (367,730,561) (367,730,561) (367,730,561) (367,730,561) (367,730,561) (367,730,561) (367,730,561) (367,730,561) (367,730,561) (367,730,561) (367,730,561) (367,730,561) (367,730,561) (367,730,561) (367,730,561) (367,730,561) (367,730,561) (367,730,561) (367,730,561) (367,730,561) (367,730,561) (367,730,561) (367,730,561) (367,730,561) (367,730,561) (367,730,561) (367,730,561) (367,730,561) (367,730,561) (367,730,561) (367,730,561) (367,730,561) (367,730,561) (367,730,561) (367,730,561) (367,730,561) (367,730,561) (367,730,561) (367,730,561) (367,730,561) (367,730,561) (367,730,561) (367,730,561) (367,730,561) (367,730,561) (367,730,561) (367,730,561) (367,730,561) (367,730,561) (367,730,561) (367,730,561) (367,730,561) (367,730,561) (367,730,561) (367,730,561) (367,730,561) (367,730,561) (367,730,561) (367,730,561) (367,730,561) (367,730,561) (367,730,561) (367,730,561) (367,730,561) (367,730,561) (367,730,561) (367,730,561) (367,730,561) (367,730,561) (367,730,561) (367,730,561) (367,730,561) (367,730,561) (367,730,561) (367,730,561) (367,730,561) (367,730,561) (367,730,561) (367,730,561) (367,730,561) (367,730,561) (367,730,561) (367,730,5				,,
Profit before tax Add/(less): exchange loss/gain Add/(less): other income Add/(less): House rent income Add/(less): Share of profit of associates Add/(less): Post employment benefit Taxable income Tax rate Income tax on operational income Other income (219,4035+461,955+2,331,941)*22.5% Dividend income (441,843 -25,000)*20% Profit on sale of share (realized profit)  13.03 Income tax on house rent income Income from House Rent (201,92,680-60,57,804)*22.50%  15.4079,422 (2,331,941) (46,076,220) (14,134,876) (372,891,945) (367,730,561) (367,730,561) (367,730,561) (367,730,561) (367,730,561) (367,730,561) (367,730,561) (367,730,561) (367,730,561) (367,730,561) (367,730,561) (367,730,561) (367,730,561) (367,730,561) (367,730,561) (367,730,561) (367,730,561) (367,730,561) (367,730,561) (367,730,561) (367,730,561) (367,730,561) (367,730,561) (367,730,561) (367,730,561) (367,730,561) (367,730,561) (367,730,561) (367,730,561) (367,730,561) (367,730,561) (367,730,561) (367,730,561) (367,730,561) (367,730,561) (367,730,561) (367,730,561) (367,730,561) (367,730,561) (367,730,561) (367,730,561) (367,730,561) (367,730,561) (367,730,561) (367,730,561) (367,730,561) (367,730,561) (367,730,561) (367,730,561) (367,730,561) (367,730,561) (367,730,561) (367,730,561) (367,730,561) (367,730,561) (367,730,561) (367,730,561) (367,730,561) (367,730,561) (367,730,561) (367,730,561) (367,730,561) (367,730,561) (367,730,561) (367,730,561) (367,730,561) (367,730,561) (367,730,561) (367,730,561) (367,730,561) (367,730,561) (367,730,561) (367,730,561) (367,730,561) (367,730,561) (367,730,561) (367,730,561) (367,730,561) (367,730,561) (367,730,561) (367,730,561) (367,730,561) (367,730,561) (367,730,561) (367,730,561) (367,730,561) (367,730,561) (367,730,561) (367,730,561) (367,730,561) (367,730,561) (367,730,561) (367,730,561) (367,730,561) (367,730,561) (367,730,561) (367,730,561) (367,730,561) (367,730,561) (367,730,561) (367,730,561) (367,730,561) (367,730,561) (367,730,561) (367,730,561) (367,730,561) (367,730,561) (367,730,561) (367,730,5				
Add/(less): exchange loss/gain     Add/(less): other income     Add/(less): House rent income     Add/(less): Share of profit of associates     Add/(less): Post employment benefit     Taxable income     Tax rate     Income tax on other income     Other income (219,4035+461,955+2,331,941)*22.5%     Dividend income (441,843 -25,000)*20%     Profit on sale of share (realized profit)  33.03 Income tax on house rent income     Income from House Rent (201,92,680-60,57,804)*22.50%  33.180,347  (2,420,310) 3,013,672 (14,134,876) (372,891,945) 407,626 791,736 791,736 791,736 15% 15% 15% 15% 1,122,284 83,369 - 4,297,839 - 5,503,492  1,326,806	33.01	•		
Add/(less): other income     Add/(less): House rent income     Add/(less): Share of profit of associates     Add/(less): Post employment benefit     Taxable income     Tax rate     Income tax on operational income  Other income (219,4035+461,955+2,331,941)*22.5% Dividend income (441,843 -25,000)*20% Profit on sale of share (realized profit)  13.03 Income tax on house rent income Income from House Rent (201,92,680-60,57,804)*22.50%  Add/(less): House rent income (446,076,220) (14,134,876) (372,891,945) (367,730,561) 407,626 791,736 319,052,066 319,052,066 319,052,066 319,052,066 319,052,066 319,052,066 319,052,066 319,052,066 319,052,066 319,052,066 319,052,066 319,052,066 319,052,066 319,052,066 319,052,066 319,052,066 319,052,066 319,052,066 319,052,066 319,052,066 319,052,066 319,052,066 319,052,066 319,052,066 319,052,066 319,052,066 319,052,066 319,052,066 319,052,066 319,052,066 319,052,066 319,052,066 319,052,066 319,052,066 319,052,066 319,052,066 319,052,066 319,052,066 319,052,066 319,052,066 319,052,066 319,052,066 319,052,066 319,052,066 319,052,066 319,052,066 319,052,066 319,052,066 319,052,066 319,052,066 319,052,066 319,052,066 319,052,066 319,052,066 319,052,066 319,052,066 319,052,066 319,052,066 319,052,066 319,052,066 319,052,066 319,052,066 319,052,066 319,052,066 319,052,066 319,052,066 319,052,066 319,052,066 319,052,066 319,052,066 319,052,066 319,052,066 319,052,066 319,052,066 319,052,066 319,052,066 319,052,066 319,052,066 319,052,066 319,052,066 319,052,066 319,052,066 319,052,066 319,052,066 319,052,066 319,052,066 319,052,066 319,052,066 319,052,066 319,052,066 319,052,066 319,052,066 319,052,066 319,052,066 319,052,066 319,052,066 319,052,066 319,052,066 319,052,066 319,052,066 319,052,066 319,052,066 319,052,066 319,052,066 319,052,066 319,052,066 319,052,066 319,052,066 319,052,066 319,052,066 319,052,066 319,052,066 319,052,066 319,052,066 319,052,066 319,052,066 319,052,066 319,052,066 319,052,066 319,052,066 319,052,066 319,052,066 319,052,066 319,052,066 319,052,066 319,060 3				712,585,536
Add/(less): House rent income     Add/(less): Share of profit of associates     Add/(less): Post employment benefit     Taxable income     Tax rate     Income tax on operational income  Other income (219,4035+461,955+2,331,941)*22.5% Dividend income (441,843 -25,000)*20% Profit on sale of share (realized profit)  13.03 Income tax on house rent income Income from House Rent (201,92,680-60,57,804)*22.50% Income from House Rent (201,92,680-60,57,804)*22.50%  Add/(less): House from fit (14,457,420) (367,730,561 407,626 791,736 331,782,653 15% 15% 1,122,284 83,369 4,297,839 5,503,492 1,326,806 33.03 Income tax on house rent income Income from House Rent (201,92,680-60,57,804)*22.50% Income from House Rent (201,92,680				,
Add/(less):Share of profit of associates     Add/(less): Post employment benefit     Taxable income     Tax rate     Income tax on operational income  319,052,066  Tost income tax on other income Other income (219,4035+461,955+2,331,941)*22.5% Dividend income (441,843 -25,000)*20% Profit on sale of share (realized profit)  1,122,284 83,369 4,297,839 - 1,326,806 1,326,806 1,326,806 1,326,806 1,326,806 1,326,806 1,326,806 1,326,806 1,326,806 1,326,806 1,326,806 1,326,806 1,326,806 1,326,806 1,326,806		,	, , ,	1
Add/(less): Post employment benefit  Taxable income Tax rate Income tax on operational income  319,052,066 15% 15% 47,857,810 49,767,398  33.02 Income tax on other income Other income (219,4035+461,955+2,331,941)*22.5% Dividend income (441,843 -25,000)*20% Profit on sale of share (realized profit)  1,122,284 83,369 4,297,839 - 5,503,492 1,326,806  331,782,653 15% 49,767,398		,	, , ,	, , ,
Taxable income Tax rate Income tax on operational income  319,052,066 15% 15% 47,857,810  49,767,398  33.02 Income tax on other income Other income (219,4035+461,955+2,331,941)*22.5% Dividend income (441,843 -25,000)*20% Profit on sale of share (realized profit)  1,122,284 83,369 4,297,839 - 4,297,839 5,503,492  1,326,806  331,782,653 15% 15% 1,122,284 1,326,806 - 1,326,806 - 33.03 Income tax on house rent income Income from House Rent (201,92,680-60,57,804)*22.50% 3,180,347 3,614,355			` '	(367,730,561)
Tax rate Income tax on operational income  33.02 Income tax on other income Other income (219,4035+461,955+2,331,941)*22.5% Dividend income (441,843 -25,000)*20% Profit on sale of share (realized profit)  33.03 Income tax on house rent income Income from House Rent (201,92,680-60,57,804)*22.50%  3,180,347  3,614,355		· / / / / / / / / / / / / / / / / / / /		
Income tax on operational income				
33.02 Income tax on other income Other income (219,4035+461,955+2,331,941)*22.5% Dividend income (441,843 -25,000)*20% Profit on sale of share (realized profit)  1,122,284 83,369 4,297,839 5,503,492 1,326,806  33.03 Income tax on house rent income Income from House Rent (201,92,680-60,57,804)*22.50% 3,180,347 3,614,355		Tax rate	15%	15%
Other income (219,4035+461,955+2,331,941)*22.5% Dividend income (441,843 -25,000)*20% Profit on sale of share (realized profit)  1,122,284 83,369 4,297,839 5,503,492  1,326,806  33.03 Income tax on house rent income Income from House Rent (201,92,680-60,57,804)*22.50%  3,180,347  3,614,355		Income tax on operational income	47,857,810	49,767,398
Income from House Rent (201,92,680-60,57,804)*22.50% 3,180,347 3,614,355	33.02	Other income (219,4035+461,955+2,331,941)*22.5% Dividend income (441,843 -25,000)*20%	83,369 4,297,839	-
Income from House Rent (201,92,680-60,57,804)*22.50% 3,180,347 3,614,355				
	33.03		0.400.047	0.044.055
3,180,347 3,614,355		Income from House Rent (201,92,680-60,57,804)^22.50%		
			3,180,347	3,614,355
22.04 Income toy on Dividend (Descipt from accepiates company)	22.04	Income toy on Dividend (Descint from esseciates company)		
33.04 Income tax on Dividend (Receipt from associates company)  Tax on dividend received from associate (14.70.00.000)*200/	33.04	` .	20,400,000	
Tax on dividend received from associate (14,70,00,000)*20% 29,400,000 -		Tax on dividend received from associate (14,70,00,000)*20%		-
29,400,000 -			29,400,000	-
24.00 Defermed to a company fine comp	24.00	Defermed to a company of the company		
34.00 Deferred tax expenses/income	34.00	-	40 407 007	400.000
Deferred tax liability as on previous year 12,127,087 483,883				·
Deferred tax liability as on current year 18,377,422 12,127,087			18,377,422	12,127,087
Deferred tax benefit/expenses during the year (6,250,335) (11,643,204)		Deferred tax benefit/expenses during the year	(6,250,335)	(11,643,204)
35.00 Unrealized gain on investment in shares	35.00	Unrealized gain on investment in shares		
Cost price 86,254,583 34,502,870		•	86,254.583	34,502.870
·		•		(37,361,269)
Unrealized gain 69,635,669 2,858,399		·		
		•	, , ,	, ,
			·	(11,950,919)
Gain on marketable securities during the year 66,777,270 14,809,318		Gain on marketable securities during the year	66,777,270	14,809,318

			Amount in BD i
Notes	Particulars	For the year	For the year
		30.06.2021	30.06.2020
36.00	Basic earnings per share- EPS (Restated 2020)		
	Net profit after tax	661,887,438	658,814,872
	Weighted average number of shares (Note-36.02)	155,079,555	155,079,555
	Earnings per share	4.27	4.25
36.01	Basic earnings per share (EPS)		
	Net profit after tax	661,887,438	658,814,872
	Number of share	155,079,555	147,694,814
		4.27	4.46
	1) Earnings per share has been calculated in		
	accordance with IAS - 33: Earnings Per Share (EPS).		
36.02	Number of shares		
	Number of shares at the beginning of the year	147,694,814	135,499,829
	Add: bonus shares issued during the year	7,384,741	12,194,985
	Closing number of shares	155,079,555	147,694,814
	Face value of share Tk. 10/- per share		
37.00	Net operating cash flows per share- NOCFPS		
	(Restated 2020) Net cash flows from operating activities Number of share	797,197,340	633,230,887
		155,079,555	155,079,555
		5.14	4.08
20.00	Not accept value you show NAV (Postated 2020)		
38.00	Net assets value per share- NAV (Restated 2020)		
	Net Assets	4,224,794,130	3,582,631,598
	Number of share	155,079,555	155,079,555
	Transor or original	27.24	23.10
39.00	Reconciliation of net income with cash flows		
	from operating activities		
	Net Profit during the Year	661,887,438	658,814,872
	Adjustments to Reconciled with non cash iteams		
	non-operating iteams and net changes of th		
	operating accruals :		
	N 0 1 1	444 007 700	040.040.077
	Non-Cash Items :	144,387,789	216,046,377
	Depreciation	548,472,844	569,322,272
	Income Tax provision	10,273,847	7,093,932
	WPPF & WF Provision	1,511,430	1,459,844
	Share of profit of associates	(372,891,945)	(367,730,561)
	Profit on sale of share	(42,978,387)	5,900,891
	Observed in several	(0.033.003)	(0.44.000.000)
	Changes in operating accruals:	(9,077,887)	(241,630,362)
	Increase/ Decrease in Trade receivables	21,442,381	(290,205,475)
	Increase/ Decrease in Inventory	(555,276,960)	(108,808,245)
	Increase/ Decrease trade payables and others	531,266,382	96,100,294
	Increase/ Decrease in Liability for Expenses	2,393,574	40,958,126
	Increase/Decrease in Advance & Prepayment	(6,675,802)	13,448,677
	Increase/ Decrease in Security deposit	(2,227,462)	6,876,261
	Not Cook flows from anarcting activities	707 407 040	622 020 007
	Net Cash flows from operating activities	797,197,340	633,230,887

#### 40.00 Related party disclosers

During the year ended June 30, 2021 the company entered into a number of transactions with related parties in the normal course of business. All these transaction takes place in an arm length basis. Name of the related parties, nature of these transactions and amount thereof been set out below in accordance with the provisions of IAS 24: Related party disclosure.

Name of related parties	Nature of transaction	Transaction during the year	Balance/ outstanding as on June 30 2021	Balance/ outstanding as on June 30 2020
Paramount Insurance Co. Ltd.	Insurance	43,765,966	4,666,630	3,106,174
Paramount Insurance Co. Ltd.	Investment	-	16,212,909	16,212,908
Paramount BTrac Energy Ltd.	House Rent	60,00,000	1,500,000	3,000,000

#### 41.00 **Capital expenditure commitment**

Name of related parties	Contract value	Paid during the period	Balance
KSRM Steel Plant Ltd	26,658,259	22,647,050	4,011,209
BSRM Steels Limited	9,170,431	7,160,720	2,009,711
BBS Cables Ltd	18,037,532	8,630,015	9,407,517
Shah Cement Industries Ltd	5,845,095	3,837,585	2,007,510

#### 42.00 **Number of employees**

In compliance with the requirement of Schedule XI, Part II, Para 3 of Company Act 1994 following has been disclosed.

Notes	Particulars	For the year	For the year
		30.06.2021	30.06.2020
	Factory:		
	Number of full time employees (officers & staff)	920	603
	Number of full time employees (workers)	2,852	2,747
		3,772	3,350
	Head office		
	Number of full time employees (officers & staff)	116	108
	Number of full time employees (Workers)	98	97
		214	205
		3,986	3,555

All employees received more than tk. 7,000 per month

#### 43.00 Key management personnel compensation

In compliance with the requirement of Schedule XI, Para 4 of company Act 1994 and Para 17 of IAS 24 following has been disclosed.

- No remuneration, board meeting attendance fees is provided to any of the directors of the company except managing director.
- As per management decision, the following amount has been paid for the year ended June 30, 2021

		Short term benefits		Doct omployment	Other		
Name	Designation	Remuneration/ salary (Taka)	Bonus	Post employment benefit (provident fund	long term benefit	Termination benefit	Share based benefit
Mr. Shakhawat Hossain	Managing Director	24,000,000	N/A	N/A	N/A	N/A	N/A
Mr. A.B.M Delwar Hossain	Executive Director	3,642,672	487,834	10% of basic salary	N/A	N/A	N/A
Mr. Jahidul Abedin	Chief Financial Officer	1,932,000	200,000	10% of basic salary	N/A	N/A	N/A
Mr. Shah Aziz, ACMA	Deputy General Manager	1,855,000	200,000	10% of basic salary	N/A	N/A	N/A
Mr. Robiul Islam, FCS	Company Secretary	1,581,000	135,000	10% of basic salary	N/A	N/A	N/A

#### Amount in BDT

Notes	Particulars	For the year	For the year
		30.06.2021	30.06.2020

#### 44.00 Capacity and usage

In compliance with the requirement of Schedule XI, Part II, Para 7 of Company Act 1994 following has been disclosed.

	_		
Yarn	dvoc	√ fal	aria
I alli	uvec	ı ıaı	ULIC

Installed capacity	110,000 yds per day	110,000 yds per day
Actual production	100,639 yds per day	101,008yds per day
Utilization	91.49%	91.82%

#### Dyed yarn

Installed capacity	32 ton/per day	32 ton/per day
Actual production	28.63 ton/per day	28.50 ton/per day
Utilization	89.47%	89.06%

#### **Printing**

Installed capacity	12 ton/per day	12 ton/per day
Actual production	10.87 ton/per day	10.80 ton/per day
Utilization	90.58%	90.00%

#### 45.00 Transaction in foreign currency

During the year following transactions took place in foreign currency

CIF value of import		
Yarn	2,192,869,954	1,815,870,014
Chemical	582,977,540	704,524,356
Capital machinery	467,031,048	96,802,012
	3,242,878,542	2,617,196,382

FOB value of export

#### 46.00 Credit facility

No credit facilities were availed by the company under any contract other than bank credit facility and trade credit which took place in the ordinary course of business.

#### 47.00 Contingent liability

Letter of credit

1,995,873,780	744,079,086
1,995,873,780	744,079,086

5,020,706,859

5,153,734,276

Notes	Particulars	For the year	For the year
		30.06.2021	30.06.2020

#### 48.00 Capital management

- The Company's policy is to maintain a strong capital base so as to maintain investor, creditor and market confidence and to sustain future development of the business. Capital consist of total equity attributable to the equity holders.
- In order to maintain or adjust the capital structure, the group may adjust the amount of dividend or obtain long term debt.
- No changes were made in the objectives, policies or processes for managing capital during the year.
- The company is not subject to any externally imposed capital requirement.

#### 48.01.01 Exposure to credit risk

The carrying amount of financial assets represents the maximum credit exposure. The maximum exposure to credit risk at the reporting date was:

Trade receivable Security deposit Cash and cash equivalent

658,500,787
49,614,894
69,138,124
777,253,805

675,893,376 29,989,760 49,629,424 755,512,560

#### 48.01.02 Impairment losses

The accounts receivables were created for sales made to foreign customers in the ordinary course of business. All sales were made through letter of credit. Thus as per management perception, recognition of any impairment losses were not necessary.

#### 48.02 Liquidity risk

The requirement is determined in advance through cash flow projections and credit lines with banks are negotiated accordingly.

		As at June 3	0, 2021		
Particulars	Carrying amount	Contractual cash flows	Within 6 months or les	Within 6-12 months	Within 1-6 years
Trade payables	52,780,514	52,780,514	52,780,514	-	-
Term loan	2,790,082,357	2,790,082,357	135,919,091	135,919,091	2,518,244,175
Liabilities for expenses	168,030,591	168,030,591	168,030,591	-	-
	3,010,893,462	3,010,893,462	356,730,196	135,919,091	2,518,244,175

		As at June 3	0, 2020		
Particulars	Carrying amount	Contractual cash flows	Within 6 months or less	Within 6-12 months	Within 1-6 years
Trade payables	312,056,363	312,056,363	312,056,363	-	-
Term loan	2,111,857,907	2,111,857,907	209,127,352	209,127,352	1,693,603,203
Liabilities for expenses	165,985,662	165,985,662	165,985,662	-	
	2,589,899,932	2,589,899,932	687,169,377	209,127,352	1,693,603,203

#### 48.03 **Exposure to currency risk**

The company's exposure to foreign currency risk was as follows based on notional amounts

Notes	Particulars	For the year	For the year
		30.06.2021	30.06.2020
Foreign o	currency denominated assets		
_	receivables	658,500,787	675,893,376
		658,500,787	675,893,376
Foreign of	currency denominated liabilities		
Trade pay	yables	22,898,902	273,777,730
Capital m	achinery	467,031,048	96,802,012
		489,929,950	370,579,742

**Net exposure** 168,570,837 305,313,634

The following significant exchange rates are applied during the year:

Exchange rate as at

2020-2021	2019-2020
Taka	Taka
84.45	84.45

US dollar (average)

#### 48.04 Accounting classification and fair values

Fair value of financial assets and liabilities together with carrying amount shown in the statement of financial position are as follows:

Notes	Particulars	2020-	21
		Carrying amount	Fair value
	Loans and receivables		
	Trade receivables	658,500,787	658,500,787
	Cash and cash equivalent	69,138,124	69,138,124
	Available for sale financial instrument		
	Investment in share	155,890,252	155,890,252
	Liabilities carried at amortized costs		
	Term loan-non current portion	2,518,244,175	2,518,244,175
	Trade and other payables	52,780,514	52,780,514
	Liability for expense	168,030,591	168,030,591

Notes	Particulars	201	9-20
		Carrying amount	Fair value
	Loans and receivables		
	Trade receivables	675,893,376	675,893,376
	Cash and cash equivalent	49,629,424	49,629,424
	Available for sale financial instrument		
	Investment in share	37,361,269	37,361,269
	Liabilities carried at amortized costs		
	Term loan-non current portion	1,693,603,203	1,693,603,203
	Trade and other payables	312,056,363	312,056,363
	Liability for expense	165,985,662	165,985,662

#### 49.00 Events after reporting period (IAS-10)

- i) The financial statements were authorized for issue on 28th October 2021 by the Board of Directors who had the power to amend the financial statements after issue. There is no other significant event that has occurred between the Financial Position date and the date when the financial statements were authorized for issue by the Board of Directors of the company.
- ii) Subsequent to the financial position date, the Board of Directors has recommended 20% cash only for General Shareholders and 5% stock dividend for all in its Board meeting held on 28th October 2021. The dividend proposal is subject to shareholder's approval at the forthcoming AGM.

Except the fact as stated above, no circumstances have arisen since the statement of financial position date which would require adjustments, or disclosure in the financial statements.

Chairman

**Managing Director** 

**Company Secretary** 

Dated: 28 October 2021, Dhaka

# Schedule of Property, Plant & Equipment As at and for the year ended 30 June, 2021 **Paramount Textile Limited**

		3	Cost		0 2 40		Depreciation		
Particulars	Opening Balance	Transfer from	Addition for the	Closing Balance	<b>a</b>	Opening Balance	1 ~	Closing Balance	Written Down Value as at
	as on 01-07-20	CWIP	year	as on 30-06-21	% %	as on 01-07-20		as on 30-06-21	30-06-21
Land & Land Development	14,772,811	-	1,761,138	16,533,949	%0	-	-	-	16,533,949
Building Construction	1,640,644,600	7,042,277	107,180,339	1,754,867,216	10%	672,567,958	108,229,926	780,797,884	974,069,332
Effluent Treatment Plant (ETP) & Water Treatment Plant (WTP)	93,833,545	-	27,000	93,860,545	10%	53,135,347	4,072,520	57,207,867	36,652,678
Electrical Installation	245,564,015	-	6,221,229	251,785,244	15%	154,450,027	14,600,283	169,050,310	82,734,934
Gas Line Installation	53,975,005	-	340,000	54,315,005	20%	31,215,800	4,619,841	35,835,641	18,479,364
Transformer	3,362,160	-	545,000	3,907,160	10%	1,996,669	191,049	2,187,718	1,719,442
Plant & Machinery	4,460,711,424	179,051,201	84,053,235	4,723,815,860	20%	2,934,133,491	357,936,474	3,292,069,965	1,431,745,895
Loose Tools	225,467	-	105,573	331,040	10%	104,879	22,616	127,496	203,545
Reed Air (Jet)	9,715,003	-	-	9,715,003	20%	8,592,381	224,524	8,816,905	898,098
Fire Equipment	35,267,092	-	5,772,089	41,039,181	15%	15,557,015	3,822,325	19,379,340	21,659,841
Factory Equipment	10,178,587	-	6,977,320	17,155,907	10%	5,214,023	1,194,188	6,408,212	10,747,695
Generator & Boiler	347,960,954	-	49,676,355	397,637,309	15%	251,421,830	21,932,322	273,354,152	124,283,157
Industrial Rack	26,229,600	-	-	26,229,600	10%	16,564,936	966,466	17,531,402	8,698,198
Sub Total (Manufacturing)						4,144,954,355	517,812,534	4,662,766,891	2,728,426,128
Furniture & Fixture	22,998,919	-	2,515,553	25,514,472	10%	8,123,504	1,739,097	9,862,601	15,651,871
Air Conditioner	20,459,689	-	3,276,640	23,736,329	10%	8,348,787	1,538,754	9,887,541	13,848,788
Swimming Pool	436,288	-	1	436,288	10%	212,523	22,377	234,900	201,389
Office Decoration	21,479,796	-	558,106	22,037,902	10%	8,019,838	1,401,806	9,421,644	12,616,258
Office Equipment	102,763,228	-	15,114,192	117,877,420	10%	32,467,950	8,540,947	41,008,897	76,868,523
Telephone Equipment	1,136,320	-	1	1,136,320	12%	802,823	40,020	842,843	293,477
Motor Vehicles	148,372,899	-	4,291,234	152,664,133	15%	69,851,481	12,421,898	82,273,379	70,390,754
Sub Total (Administrative)						127,826,908	25,704,898	153,531,806	189,871,060
Total (As at June, 2021)	7,260,087,402	186,093,478	288,415,003	7,734,595,883		4,272,781,262	543,517,432	4,816,298,698	2,918,297,188
Total (As at June, 2020)	7,069,671,951	38,967,448	151,448,003	7,260,087,402		3,708,464,455	564,316,805	4,272,781,262	2,987,306,142
					l				

# Paramount Textile Limited Schedule of Inventories As at and for the year ended 30 June, 2021

Quantitative movement of inventories for the year ended 30 June 2021

In compliance with the discloser requirement of Schedule XI of the Companies Act, 1994 movement of inventories has been disclosed as follows:

		Open	Opening Stock	Purchases/	Purchases/ Production	Consump	Consumption/ Sales	Closir	Closing Stock
Farticulars	Onit	Qty	Value	Qty	Value	Qty	Value	Qty	Value
Raw materials									
Yam	Kgs	3,140,933	968,326,182	8,097,805	2,372,656,833	7,272,633	1,880,911,111	3,966,105	1,460,071,904
Dyes & chemicals	Kgs	1,986,517	370,890,710	3,682,155	625,966,404	3,868,061	631,314,846	1,800,611	365,542,268
Packing & sub material	Various	984,388	6,004,769	10,305,839	56,682,115	10,974,209	59,453,313	316,018	3,233,571
Work in progress									
Yam	Kgs	256,422	91,154,051	7,272,633	2,654,511,024	6,871,602	2,461,510,059	657,453	284,155,016
Fabrics	Yds	3,627,397	411,659,450	32,296,529	4,133,955,728	32,386,685	4,177,253,617	3,537,241	368,361,561
Finished goods									
Finished fabric	Yds	6,342,464	855,200,593	32,386,685	4,168,914,817	33,161,664	4,246,967,015	5,567,485	777,148,395

# Schedule of Advance, Deposit & Pre Payment As at 30 June, 2021

Annexure-C

Disclose information regarding advance deposits & prepayments as on June30, 2021 In compliance with the requirement of Schedule of XI, part 1, para (J) of the companies Act, 1994 aging of the advances except security deposits (Titas), security deposit CDBL, bank guarantee & security deposit for telephone line for utilities are given below:

	June 30, 2021	, 2021	June 30, 2020	, 2020
ratuculais	Below six months	Over six months	Below six months	Over six months
L/C margin deposit	1,666,352	1	3,834,783	1
Advance against salary	3,800,176	2,366,783	4,587,323	1,866,032
Advance office/house rent	1,058,865	130,870	1,333,702	276,033
Advance to construction party, suppliers & others	319,095,528	261,078,159	272,294,112	26,157,955
Advance against security	36,929,459	17,485,314	25,104,889	6,375,823

There are no advance due for payment for more than 6 months from the date of statement of financial position except as mentioned above.

## Paramount Textile Limited Schedule of Investment As on June 30, 2021

#### Annexure-D

Name of the Company	Cost Price as on 30-06-2021	Market Price as on 30-06-2021	Unrealized gain/(loss)
Paramount Insurance Company Ltd.	16,207,909	77,527,850	61,319,941
Paramount Insurance Company Ltd.	5,000	125,236	120,236
IFIC Bank Ltd	1,866,655	1,600,200	(266,455)
Mercantile Bank Ltd	1,874,675	1,851,090	(23,585)
National Feed Mills Ltd	28,879,554	32,633,016	3,753,462
The City Bank Ltd	1,660,557	1,164,240	(496,317)
Provati Insurance Company Ltd	4,945,607	9,972,378	5,026,771
Sonali Life Insurance company Ltd	340	374	34
Export Import Company Ltd.	18,568,798	17,900,000	(668,798)
Investment Corporation Of Bangladesh	10,359,926	10,557,000	197,074
National Feed Mills Ltd	1,885,562	2,558,868	673,306
Total	86,254,583	155,890,252	69,635,669

### **GENERAL - EVALUATION REPORT**

	Page No.	Remark	
Corpor Clarity			
*	Vision and Mission	31	
*	Overall strategic objectives	35	
*	Core values and code of conduct/ethical principles	31-33	
*	Profile of the Company	01,10	
*	Director's profiles and their representation on Board of other companies & Organization Chart	12,38	
Manag Report			
*	A general review of the performance of the company	23-27, 54-60	
*	Description of the performance of the various activities / products / segments of the company and its group companies during the period under review. (Weightage to be given for pictorial / graphical / tabular presentations used for this purpose)	54-60, 101-103	
*	A brief summary of the Business and other Risks facing the organization and steps taken to effectively manage such risks	133-136	
*	A general review of the future prospects/outlook.	104	
*	Information on how the company contributed to its responsibilities towards the staff (including health & safety)	72, 93	
*	Information on company's contribution to the national exchequer & to the economy	83	
Sustai	nability Reporting		
*	Social Responsibility Initiatives ( CSR)	96-97	
*	Environment related Initiatives	98-99	
*	Environmental & Social Obligations	98-99	
*	Integrated Reporting	68-76	
Approp			
*	Disclosure of adequate and properly worded accounting policies relevant to assets, liabilities, Income and expenditure in line with best reporting standards.	164-174	
*	Any Specific accounting policies	166	
*	Impairment of Assets	169-174	
*	Changes in accounting policies/Changes in accounting estimates	-	N/A
*	Accounting policy on subsidiaries	-	N/A

Ū	nt Information		
**	Comprehensive segment related information bifurcating Segment revenue, segment results and segment capital employed	101, 102,	
*	Availability of information regarding different segments and units of the entity as well as non -segmental entities/units	102,	
*	Segment analysis of  Segment Revenue		
	<ul> <li>Segment Results</li> <li>Turnover</li> <li>Operating profit</li> <li>Carrying amount of Net Segment assets</li> </ul>	105	
Financ	ial Statements (Including Formats)		
*	Disclosures of all contingencies and commitments	171	
*	Comprehensive related party disclosures	188	
*	Disclosures of Remuneration & Facilities provided to Directors & CEO	189	
*	Statement of Financial Position / Balance Sheet and relevant schedules	160, 193-195	
*	Income Statement / Profit and Loss Account and relevant schedules	161, 182-187	
*	Statement of Changes in Equity / Reserves & Surplus Schedule	183, 187	
*	Disclosure of Types of Share Capital	179	
*	Statement of Cash Flow	162	
*	Consolidated Financial Statement (CFS) - if applicable	-	-
*	Extent of compliance with the core IAS/IFRS or equivalent National Standards	167	
*	Disclosures / Contents of Notes to Accounts	164-195	
Informa	ation about Corporate Governance		
*	Board Of Directors, Chairman And CEO	118-119	
*	Audit Committee (Composition, role, meetings, attendance, etc) Internal Control & Risk Management	121,125, 126	
*	Ethics And Compliance	31-33	
*	Remuneration and other Committees of Board	189	
*	Human Capital	172	
*	Communication To Shareholders & Stakeholders - Information available on website - Other information	67,126	
*	Management Review And Responsibility	23-27	
*	Disclosure by Board of Directors or Audit Committee on evaluation of quarterly reports	129	
Risk M	anagement & Control Environment		
*	Description of the Risk Management Framework	136	
*	Risk Mitigation Methodology	136	
	Disclosure of Risk Reporting	133-135	

Stakeholder	s Information		
	ribution of shareholding (Number of shares as well as category e, e.g Promoter group, FII etc)	50-52	
	res held by Directors/Executives and relatives of ectors/Executives	52	
❖ Red	Iressal of investors complaints	53	
Graphical/ P	ictorial Data:		
<b>❖</b> Ear	nings per Share	60	
Net	Assets	65	
❖ Sto	ck Performance	63, 54	
❖ Sha	reholders' Funds	65	
❖ Ret	urn on Shareholders Fund	65	
	ertical Analysis including following.		
	erformance (Income Statement)		
	al Revenue ,		
	erating profit	56,58	
	fit Before Tax		
◆ Pro ◆ EPS	fit after Tax		
	Financial Position (Balance Sheet)		
	reholders Fund		
Pro	perty Plant & Equipment	56	
	Current Assets		
	g Term Liabilities/Current Liabilities		
•	Dividends/ Performance and Liquidity Ratios		
	ss Profit Ratio		
	ning before Interest, Depreciation and Tax e earning ratio	_	
	rent Ratios	57	
	urn on Capital Employed		
	ot Equity Ratio		
Statement of	Value Added and Its Distribution		
❖ Gov	vernment as Taxes		
❖ Sha	reholders as dividend	<b>-</b>	
❖ Em	oloyees as bonus/remuneration	80-82	
	ained by the entity	<b>-</b>	
	ket share information of the Company's product/services	<b>-</b>	
	nomic value added	<b>-</b>	
Additional [ For Example			
	nan Resource Accounting	72	
	STLE analysis	85	
	OT analysis	86	
	ue Chain Model	75	
	w We Create Value Using Six Capital	77	
	idend Compline Policy	150	
	idend Compliance Report	154	
, 211			

#### PARAMOUNT TEXTILE LIMITED

House # 22 (Level 2, 5-8). Road No. 113/A, Gulshan-2, Dhaka-1212


Affix Tk.20 Revenue Stamp

#### PROXY FORM

I/We																
being a sh																
our behalf a																
virtually: h						IEEIIN	i <b>G</b> OI ti	ie Con	ірапу і	o be ne	eia on i	Jecem	bei 18,	2021 a	111.00	a.III at
As witness	my / o	ur han	d this					.day o				2	021.			
Signature S	Shareh	older												Signatı	ure of I	Proxy
BO ID No.																
									•	•						
No. of Sha	ares he	eld									Date	ed				
Notes:																
01. This F	orm of	Proxy,	duly co	mplete	ed mus	t be de	posite	d at lea	st 48 h	ours b	efore th	ne mee	ting of	the co	mpany	s share
depar	tment	at Hou	se# 22	(Leve	l 2, 5-	8) Roa	d No	113/A,	Gulsh	an <b>-</b> 2, [	Dhaka-	1212				
02. Proxy	is inva	alid if n	ot sign	ed and	d stam	ped as	indica	ated ab	ove.							
			-	<b>.</b>	<b>.</b>				-							
			PA		_	_		EX					ED			
				Hous				d No. 11				1212				
						ATT	ENL	DAN	CE S	SLIP						
I/We hereb	y reco	rd my /	our at	tendaı	nce at	the <b>15</b>	th ANI	NUAL	GENE	RAL N	IEETIN	<b>IG</b> of t	he Co	mpany	being	held on
December	18, 202	21 at 11	.00 a.ı	m at v	virtuall	y: http	://ptl15	5th.dig	italgml	bd.net						
Name of M	ember.	/proxy:														
BD ID No																
22 .2																
No. of Sha	ares he	led														
Signature	Share	holder												Signa	ature o	f Proxv

Note: 1) Shareholders attending the meeting in person or by proxy are requested to complete Attendance slip and deposit the same at the entrance of the meeting lall.

2) No gift or benefit in cash or kind shall be paid / offered to the Shareholders as per Circular No. SEC/CMRRCD/2009-193/154 dated 24 October 2013 of BSEC for attending the AGM.



# TO GET COMPLETE ANNUAL REPORT & TO KNOW US WELL

USE THIS QR CODE



PLEASE VISIT OUR WEBSITE www.paramountgroupbd.com

## Weaving a colorful future

#### PARAMOUNT TEXTILE LIMITED

#### OFFICE:

House NO. 22 (Level 2, 5-8), Road No. 113/A Gulshan-2, Dhaka-1212, Teliphone: 9890534, 9890467, Fax: 9890783 E-mail: info@paramountgroupbd.com

#### **FACTORY**:

Village: Gilarchar, P.O: 1 No. C & B Bazar Thana: Sreepur, Dist: Gazipur, Bangladesh Tele-Fax: 880 6825 52555

## www.paramountgroupbd.com





